



2020 ANNUAL REPORT

1.2 Of 10



LETTER FROM ILLINOIS STATE TREASURER MICHAEL W. FRERICHS

Dear Illinois Residents,

In Illinois, the Treasurer is the state's Chief Investment and Banking Officer. The office invests money on behalf of taxpayers, college savers, and units of local government. The investment portfolio typically is \$35 billion. The investment approach is cautious to ensure the preservation of principal. Investment returns are significant: For every \$1 spent to run the office, we net \$42 for the people of Illinois.

However, I strongly believe the state treasury must invest in people. That is why we provide tools so individuals can invest in themselves. These tools include savings plans for college and trade school, removing barriers to a secure retirement, helping people with disabilities save their own money for future needs, protecting residents from predatory companies, and making capital available to farmers, entrepreneurs, and neighborhood investment.

In Illinois, Fiscal Year 2020 is from July 1, 2019 to June 30, 2020. During this past fiscal year, our office made significant strides to benefit taxpayers and residents. They include:

College Savings: Bright Start and Bright Directions college savings programs continue to earn top honors by independent analyst Morningstar. Bright Start earned a Gold rating, the highest rating for a direct-sold plan. Bright Directions, an advisor-sold plan, earned a Silver rating. Since 2015, Frerichs has worked with Union Bank & Trust, the program manager, to reduce program management fees and fees on the underlying investments. These fee reductions have saved families more than \$100 million since he took office and over \$30 million annually going forward; meaning millions more in investment dollars going directly to college savings. At the end of the fiscal year, over 700,000 account holders invested approximately \$13 billion to pay for certain expenses at a community college, college, university, or qualifying trade school.

Protecting Consumers: We continue to lead to prohibit retailers from using rebate cards that charge dormancy fees. These fees often deplete the entire value of a rebate card. This addresses the practice of retailers utilizing cards issued by national banks to avoid consumer protections under the Illinois Unclaimed Property Act.

Cannabis Banking: Recreational cannabis for adults 21 years of age and older became legal January 1, 2020. Nevertheless, significant hurdles remain when offering financial services directly to enterprises that cultivate or dispense cannabis. Equally important, but less widely known, is that service providers to the cannabis industry such as landlords, attorneys, electricians, and plumbers potentially face banking hurdles. The Illinois Treasury continues to urge federal clarification while it provides capital to financial institutions seeking to enter this space. Previously, we convinced Illinois lawmakers to prohibit the state from issuing an order against, or prohibiting, penalizing, or discouraging a state bank or credit union from providing financial services to legitimate cannabis-related businesses.

Fighting for Families: Our unclaimed property unit safeguards more than \$3.5 billion in cash and valuables. Examples include bank safe deposit box contents or an undelivered paycheck, utility refund, or life insurance policies. A record-shattering \$1 billion has been returned in the past five years.

Saving for Retirement: There is a retirement crisis in America. Secure Choice is one tool to address this emergency in Illinois. Secure Choice allows workers to save a portion of their paycheck into their own retirement account and it travels with them from job to job. The program has already helped nearly 66,000 workers save over \$26.4 million at fiscal year end. Enrollment continued to grow this fiscal year.

People with a Disability: The Achieving a Better Life Experience investment accounts allow individuals with a disability to save their own money for their own care without jeopardizing federal benefits. The Illinois Treasury leads a multi-state alliance in this effort. During this past fiscal year, there were approximately 1,500 ABLE accounts in Illinois worth an estimated value of \$11.5 million.

Honoring Our Veterans: Military medals also are part of unclaimed property. Our efforts to locate these servicemen or their heirs continue after private entities failed for more than five years. These bittersweet reunions are profoundly moving and include Purple Hearts and Service Medals from military conflicts.

Sound Investment for Local Governments: The Illinois Funds is a Local Government Investment Pool operated by the Treasurer's Office. At the end of the fiscal year, there were approximately 1,500 investment participants with a total value of approximately \$7 billion. Since 1975, The Illinois Funds has provided a safe, liquid, and competitive investment. The Illinois Funds continues to enjoy Standard & Poor's highest rating of AAAm and is designed to augment, not replace, local banking relationships.

Sustainable Investing: The sustainable investing space continues to grow. Nationally, there are more than \$40 trillion in assets under management. This space also is called ESG investing because environmental, social, and governance factors are considered when evaluating risk. Ignoring risk invites ill-informed decisions and potential governmental regulation. The Illinois General Assembly agrees with our view and previously passed legislation that encourages all state and local entities that manage public funds to integrate sustainable investing factors into the investment decision-making process.

The Illinois Treasurer's Office invests money on behalf of the state, college savers, and units of local government. However, the Treasurer must also provide tools so that individuals can invest in themselves. I pledge to continue to be a responsible investment officer and to promote the tools of the treasurer's office that can help people save for college, retire with dignity, and have access to capital to pursue their dreams.

Sincerely ul . Frenchs

Michael W. Frerichs Illinois State Treasurer

This annual report is intended to fulfill the requirements of Section 15 of the State Treasurer Act, Section 3(a) of the State Finance Act, and Article V, Section 19 of the Illinois Constitution.

OFFICE MISSION STATEMENT

The Illinois State Treasurer's Office is dedicated to protecting the state's investment portfolio, ensuring the liquidity of all investments, and consistently producing earnings at or above industry standards.

Our investment decisions will promote education, access, and opportunity for individuals and governmental bodies across our state to give families the tools to achieve the American Dream.

The Treasurer's Office is committed to fulfilling this mission in a highly professional and ethical manner, while striving for transparency, efficiency, and preservation of public trust.

TABLE OF CONTENTS

- 6 INVESTMENTS, BANKING, AND FINANCE
- 8 INVEST IN ILLINOIS
- 11 INVESTING IN THE ILLINOIS ECONOMY: ILLINOIS IS THE MIDWEST TECHNOLOGY HUB
- 13 LEVELING THE PLAYING FIELD
- 18 GROWING ILLINOIS BUSINESSES AND THE STATE'S ECONOMY
- 19 MAKING MONEY FOR THE PEOPLE OF ILLINOIS
- 21 ePAY: MORE OPTIONS AND SERVICES
- 22 UNCLAIMED PROPERTY
- 23 COLLEGE SAVINGS PROGRAMS
- 25 ILLINOIS ABLE: ACHIEVING A BETTER LIFE EXPERIENCE
- 27 ILLINOIS SECURE CHOICE: A PATH TO RETIRING WITH DIGNITY
- 29 CHARITABLE TRUST STABILIZATION GRANTS
- 30 MONEY MINDED ILLINOIS: FINANCIAL LITERACY AND EDUCATION
- 31 INVESTMENT POLICIES
- 32 STATE INVESTMENT PORTFOLIO POLICY
- 53 THE ILLINOIS FUNDS LOCAL GOVERNMENT INVESTMENT POOL INVESTMENT POLICY
- 63 BRIGHT START COLLEGE SAVINGS PROGRAM INVESTMENT POLICY
- 69 BRIGHT DIRECTIONS COLLEGE SAVINGS PROGRAM INVESTMENT POLICY
- 75 ILLINOIS GROWTH AND INNOVATION FUND INVESTMENT POLICY
- 90 NATIONAL ABLE ALLIANCE INVESTMENT POLICY
- 113 ILLINOIS SECURE CHOICE SAVINGS PROGRAM INVESTMENT POLICY
- 121 SUSTAINABILITY INVESTMENT POLICY
- 129 STATE AGENCY INVESTMENT POLICY
- 139 PROXY VOTING POLICY STATEMENT
- 149 FINANCIALS
- 164 CONTACT US

INVESTMENTS, BANKING AND FINANCE

State Investments & Banking

State legislators budget public monies that are collected, but that money is not spent all at once. The Treasurer's Office is responsible for receiving and safekeeping public monies and managing the State Investments Portfolio, ensuring liquidity to meet the State's obligations and investing all remaining funds in authorized investments. The State Investments Portfolio, with total assets over \$17 billion, is an investment program that aims to ensure the following objectives: safety of principal, liquidity, diversification, return on investment, and/or to support community development efforts.

Furthermore, State Banking maintains numerous accounts with financial institutions to process deposits for check clearing, lockbox services, ACH transactions, depository and custodial services, and electronic payment transactions on the State's behalf. In fiscal year 2020, the State Banking Division processed \$178 billion in receipts and \$178 billion in expenditures on behalf of the State.

The Illinois Public Treasurers' Investment Pool ("The Illinois Funds")

Created in 1975, the Illinois Public Treasurers' Investment Pool (referred to as "The Illinois Funds") was the first local government investment pool established in the nation. The Illinois Funds enables communities across the state to pool and invest their money together in a fund to earn greater returns. The fund is comprised of over 1500 participating entities with net assets over \$7 billion. The Illinois Funds is a safe, secure, highly liquid, diversified fund that holds Standards & Poor's AAAm rating, the highest fund rating possible.

ePAY

ePAY is a full-service electronic payment services product specifically designed for Illinois government agencies so they can quickly and securely receive monies through convenient, customized payment channels. Since 2002, ePAY has provided public agencies and state universities with safe, timely, and competitively priced solutions for credit/debit card and electronic check acceptance. Today, ePAY processes nearly \$3 billion in annual transactions for over 500 public agencies in the State. The Illinois

Treasurer conducts and oversees product management, including customer service, marketing, and compliance.

Fiscal Operations

Fiscal Operations successfully performs daily, monthly, quarterly, and annual general accounting activities, including balancing the general ledger, processing accounts payable, reconciling bank accounts, compiling budget estimates for the appropriation process, and preparing financial statements. The team is also responsible for processing payment warrants, forgery claims and depositing unclaimed property, circuit clerk, estate tax, and other miscellaneous receipts. The Fiscal Operations Division continues to work toward its overall objective to provide accurate and timely general, budgetary, and financial reporting services to internal and external constituents.

Portfolio & Risk Analytics

Portfolio & Risk Analytics is responsible for managing several investment objectives, fiduciary duties, and strategic initiatives. This includes analyzing, modeling, forecasting, compliance, and reporting efforts for the internally managed investment portfolio. The division monitors portfolio performance, identifies, and mitigates risk exposure, and seeks investment opportunities that offer financial value creation. As such, they assess existing and prospective debt issuing counterparties for investment suitability, report on financial strength such as creditworthiness, financial performance, and potential factors that may have a material financial impact on the safety and/or performance of our investments. The eligibility and suitability of existing and prospective broker/dealers is examined to identify financial performance, compliance with regulators, and other risks. They employ internal quantitative and qualitative models to measure risk utilizing market best practices of data and relative analysis to ensure financial application measures up against self-performance, industry peers, and the overall market. Investment recommendations are formally presented to the investment committee and portfolio managers which helps guide the investments of the Treasurer's Office.

Investment Analysis & Due Diligence

Investment Analysis and Due Diligence is responsible for monitoring externally managed portfolios and investment funds within the investment vehicles of the Treasurer's Office, including, but not limited to, the 529 College Savings Programs, Secure Choice Retirement Savings Program, the Illinois Growth and Innovation Fund (ILGIF), and the Illinois Achieving a Better Life Experience (ABLE) program. This team is responsible for the selection, assessment, portfolio management, and integration of sustainability factors for all prospective and current investment managers. The team continually reviews investment framework/design, portfolio construction, manager selection, asset allocation and modification, investment analysis, economic impact, investment policies/objectives and management structures and helps guide decision-making regarding the continued appropriateness of investment managers, policies, and program structures.

Corporate Governance & Sustainable Investment

In order to fulfill the fiduciary and mission objectives, the Corporate Governance & Sustainable Investment manages and executes a number of core investment policies that apply across the Office's programs, including: (1) maximizing participation of qualified investment firms owned by minorities, women, veterans, or disabled persons (MWVD Program); (2) providing preference to investment firms with corporate headquarters located in Illinois (Illinois-Headquartered Program); and (3) integrating sustainability factors into the investment decision-making process in order to enhance the long-term value of the Office's investments (Raising The Bar Program).



Community Development Linked Deposits

Through the Community Development Linked Deposit program (Linked Deposits), the Treasurer's Office deposits money in approved financial institutions at a below-market rate. Those financial institutions, which include community banks, credit unions, and savings and loan companies, then use that money to provide loans to qualified borrowers per the guidance and terms of the Treasurer's Office.

In the end, the Treasurer's Office earns an investment return on the money deposited, participating financial institutions earn interest on the money lent, and qualified borrowers in Illinois gain access to reduced-cost loans they can use to expand their business or improve their farm.

As the State's Chief Investment Officer, the Treasurer's Office has a tremendous opportunity to generate investment earnings while simultaneously promoting community development and economic growth here in Illinois. The Treasurer's Office is particularly focused on championing, growing, and investing in underserved areas of Illinois, be it rural small towns, suburban communities, or large city centers. Not only are there investment opportunities in these communities, there are opportunities to create jobs, business growth, and long-term economic prosperity.

Ag Invest

For over 37 years, the Treasurer's Office has facilitated loan opportunities for Illinois farmers through Ag Invest. Treasurer Frerichs has been committed to our Illinois agriculture partners across the State and continues to offer a program that provides valuable resources to today's farmer.

<u>Ag Invest FY 20</u>

Annual Ag: \$107,989,500/ 564 Borrowers Long-Term Ag: \$2,435,875 / 12 Borrowers

Cream of the Crop

The Ag Invest Program celebrated its 8th annual Cream of the Crop Photo Contest to encourage Illinois youth to get more involved in agriculture. Children of various age groups submitted agriculture related photographs taken by them. The contest was judged by a panel of individuals from the education and agriculture industry. The winner's artwork was featured in the Ag Invest Program Calendar and other marketing materials.

Business Invest

<u>Business Invest – Illinois Small Business COVID-19 Relief Program</u> is an impact investment loan program under which the State Treasurer is making up to \$500 million in deposits available to banks and credit unions throughout the State, at near-zero rates, to assist Illinois small businesses and non-profits negatively affected by the COVID-19 pandemic. The purpose of this funding is to provide vital economic support to small businesses and non-profits throughout Illinois to help overcome the loss of revenue they are experiencing.

Through this program, the Treasurer's Office partners with approved financial institutions to provide loans -- either lower rate loans, or loans that they would not otherwise qualify for -- to Illinois small businesses and non-profits impacted by the COVID-19 pandemic.

- State funds are deposited with qualified financial institutions for a 1-year term at a near-zero deposit rate of 0.01% (0.0001).
- Deposits can be drawn in \$1 or \$5 million increments, up to a maximum of \$25 million per financial institution, unless an exception is granted by the Treasurer.
- Deposited funds facilitate affordable loans (not to exceed 4.75%) to small businesses and non-profits to be used to provide bridge funding, pay fixed debts, payroll, accounts payable and other bills.
- Eligible Illinois businesses or non-profits must: (1) have been shut down or limited due to COVID-19; (2) have less than \$1 million in liquid assets or \$8 million average annual receipts (per SBA standards), unless an exception is granted by the Treasurer; and (3) be headquartered in the state of Illinois or agree to use the funds in Illinois.
- Deposits can be renewed on a basis determined by the Treasurer's Office.
- Financial institutions are required to provide reports to the Treasurer's Office regarding the usage of program funds, including the number and types of loans provided and the economic impact of such loans.

<u>Business Invest – Community Uplift Program (CUP)</u> offers qualified financial institutions that operate in designated areas (i.e. Illinois Enterprise Zones, Opportunity Zones, Low-Income Communities) access to State impact investment capital at a lower rate, in the form of a time deposit. This gives community banks, local credit unions, and savings and loan institutions in areas of economic development access to additional financial resources, which positions them to increase lending efforts to businesses and spur economic activity.

- Assists financial institutions in providing low-cost business loans with a maturity of 1, 2 and 3 years.
- Single financial institutions located in a town or city are provided additional eligibility flexibility.

Business Invest FY 20

Small Business COVID-19 Relief Program: \$164,182,000 / 25 Participating Institutions Community Uplift Program (CUP): \$43,400/ 2 Borrowers

Community Invest

<u>Community Invest – Opportunity Illinois</u> is a consumer-focused loan program. The program offers qualified financial institutions that operate in designated areas (i.e. Illinois Enterprise Zones, Opportunity Zones, Low-Income Communities) access to State impact investment capital at a lower rate, in the form of a time deposit. This gives community banks, local credit unions, and savings and loan institutions in areas of economic development access to additional financial resources, which positions them to increase lending efforts to individuals and spur economic activity.

- Assists financial institutions in providing low-cost consumer loans with a maturity of 1, 2 or 3 years
- Single financial institutions located in a town or city are provided additional eligibility flexibility

<u>Community Invest – Cannabis Banking Services Program</u> is a community development program that offers qualified banks and credit unions access to state impact investment capital at a lower rate, in the form of time deposits. This gives banks and local credit unions additional financial resources to support the implementation or expansion of basic banking services to legal cannabis-related businesses in Illinois. In turn, this allows cannabis-related businesses, their employees and the ancillary businesses that support them to: (1) make deposits; (2) write checks; (3) enable payroll; (4) permit electronic payments; (5) conduct other related banking services to facilitate cash deposits and the payment of taxes, fees/charges; and (6) execute a number of banking activities promptly and accurately. Furthermore, this also promotes fraud deterrence, anti-money laundering efforts, and crime prevention posed by the possession of significant amounts of cash on business premises.

Through this program, the Treasurer's Office partners with approved financial institutions to provide banking services to a cannabis-related business that would not otherwise have access or have limited access to banking services due to federal government statutes.

- Provides financial institutions a 2-year term deposit with variable monthly rates based on Federal Overnight Excess Funds
- Supports financial institutions so they will provide cannabis-related businesses with reasonable banking fees
- Enables cannabis-related businesses access to banking services that help build operational capacity and better serve their communities
- Promotes the transition of an all-cash cannabis market to a fully banked, regulated, and transparent market

<u>Community Invest FY 20</u> Opportunity Illinois: \$10,750,000 / 3 Participating Institutions Cannabis Banking Services: \$55,000,000 / 2 Participating Institutions

INVESTING IN THE ILLINOIS ECONOMY:

THE MIDWEST'S TECHNOLOGY HUB

The Illinois Growth and Innovation Fund (ILGIF), an impact investment fund, invests in ways that attract, assist and retain quality technology businesses in Illinois. On August 29, 2018, Illinois Treasurer Frerichs announced an increase to the amount of investment capital available in the fund, increasing the total to over \$700 million in investment capital from the State's existing investment portfolio to be invested with Illinois venture capital, growth equity and private debt investment firms.

History

Legally named the Technology Development Account I (TDA I), lawmakers in 2002 authorized the initial round of \$74 million in investments to Illinois venture capital firms. TDA I created approximately 6,300 jobs and generated more than \$150 million in private investment.

Lawmakers in 2011 authorized a second round of TDA funding, called TDA II. However, the treasury did not act on the authorization. In 2015, Treasurer Frerichs, used the TDA II authority to establish and launch the \$222 million ILGIF investment fund and began making investments in 2016.

In 2018, Treasurer Frerichs announced an increase to the amount of investment capital available in ILGIF, increasing the total to approximately \$1 billion in available investment capital over 10 years from the State's existing investment portfolio. ILGIF was structured as an evergreen fund designed to allocate capital on a recurring basis, in perpetuity, to be invested with Illinois venture capital, growth equity and private venture debt investment firms.

Illinois Growth and Innovation Fund (ILGIF) Goals

- 1. Deliver strong investment performance for Illinois
- 2. Drive economic development for Illinois
- 3. Foster a more connected, inclusive and engaged entrepreneurial and venture community in Illinois
- 4. Support diversity and inclusion to enable fund managers to grow promising tech-enabled companies
- 5. Integrate sustainability factors to increase expected financial returns and minimize projected risk

ILGIF Projected Impact

While investment performance is a key goal, ILGIF also seeks to be an economic development catalyst. Investments through ILGIF are expected to create approximately 60,000 jobs in Illinois and attract significant private-sector capital, which will further spur interest across the Midwest, positioning Illinois as the anchor to the Midwest tech and entrepreneurial ecosystem.



Invest \$1B State Funds



Attract \$2B+ Private Investment



Create 60,000+ Jobs

IMPACT SINCE JANUARY 1, 2016

12.5% INTERNAL RATE OF RETURN

> 6,300 FULL-TIME ILLINOIS EMPLOYEES

1.16X MULTIPLE ON INVESTED CAPITAL

> \$3.2 BILLION INVESTED IN ILLINOIS COMPANIES

\$16.5 BILLION IN AGGREGATE GAAP REVENUE

INVESTED IN 82 BUSINESSES OWNED BY MINORITIES, WOMEN, VETERAN OR DISABLED OWNED PERSONS

\$121.5 MILLION INVESTED IN MINORITY & WOMEN-OWNED FUNDS

CONTINUE TO IDENTIFY, RECRUIT & RECOMMEND MWVD FUND MANAGERS/BUSINESSES

INVESTED IN 39 GREEN TECHNOLOGY BUSINESSES



A core tenet of Treasurer Frerichs' mission is to promote education, access, and opportunity for individuals and governmental bodies across our State to give families the tools to achieve the American Dream.

Treasurer Frerichs has made diversity and inclusion a priority officewide. Treasurer Frerichs' new investment strategy, Raising The Bar, integrates sustainability factors into investment decisions to reduce risk exposures and maximize returns for the people of Illinois. This includes a focus on investment risks and opportunities related to corporate governance, environmental factors, social capital, human capital, and business model features.

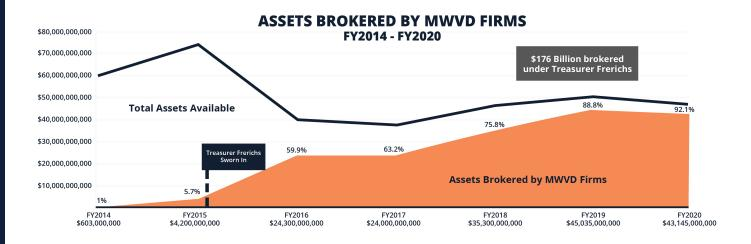
Focus On Diversity

Treasurer Frerichs believes that our government should mirror the great diversity in our State. Furthermore, diversity is good for business. In the last year, the Treasurer's Office has made great strides to ensure inclusion and provide more opportunities for minority, women, veteran, and disabled (MWVD) firms. Among Treasurer Frerichs' top priorities is to continue to transform the Office's culture, policies, and operations to help ensure equal opportunity.

Increasing Business with MWVD Broker/Dealers: From 1% to 92%. The Treasurer's two internally managed investment programs, the State Investment Portfolio and Illinois Public Treasurers' Investment Pool (also referred to as "The Illinois Funds"), are made up of direct purchases and brokered investments. Tapping diverse-owned broker/dealers is one of the quickest and best ways to ensure MWVD participation. Recent numbers emphasize our sustained progress in this area:

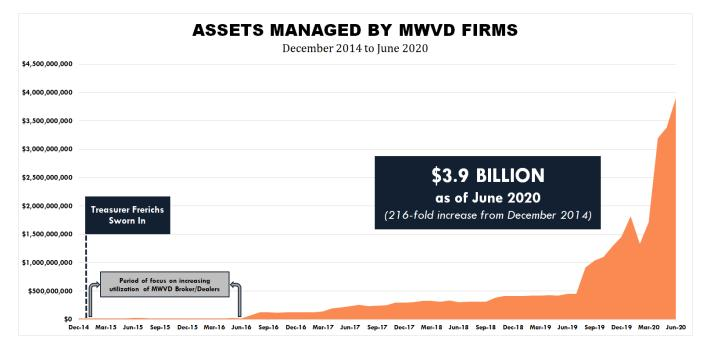
Year-by-Year Comparison of Assets Brokered by MWVD Firms FY 2014 – FY 2020							
State Investments + Illinois Funds	FY 2014	FY 2015	FY 2016	FY 2017	FY 2018	FY 2019	FY 2020
Assets Brokered by MWVD Firms	\$603 million	\$4.2 billion	\$24.3 billion	\$24.0 billion	\$35.3 billion	\$45 billion	\$43.1 billion
Total Assets Available	\$60 billion	\$74.0 billion	\$40.6 billion	\$37.9 billion	\$46.6 billion	\$50.7 billion	\$46.9 billion
% Brokered by MWVD Firms	1.0%	5.7%	59.9%	63.2%	75.8%	88.8%	92.1%

• Since 2015, the Treasury increased utilization of MWVD broker/dealers from 1% to 92%.



Increasing Business with MWVD Asset Managers. From \$18 million to \$3.9 million. The Illinois Treasurer has made tremendous strides expanding the use of MWVD asset managers. In December 2014, the month prior to when Treasurer Frerichs came into office, Illinois Treasurer had \$18 million under MWVD asset managers. As of June 2020, the Illinois Treasurer had over \$3.9 billion with MWVD asset managers. That represents a 216-fold increase.

Garcia Rule: Mandatory Inclusion of MWVD Firms in Investment Searches. The Illinois Treasurer maintains a requirement that helps ensure purposeful recruitment of diverse candidates and requires the Illinois Treasurer to interview at least one diverse candidate before the final selection of a candidate for any investment manager search in any program overseen by the Treasurer.



Closing the Gender and Racial Divide. Board Diversity. Diverse corporate boards are more successful than non-diverse boards. As such, Treasurer Frerichs continues to help women and minorities break the glass ceiling and get more opportunities.

• *Midwest Investors Diversity Initiative* – The Illinois Treasurer is the leader of the Midwest Investors Diversity Initiative (MIDI), a 15-member investor coalition, with over \$820 billion in assets under management and advisement, working to increase gender and racial diversity on corporate boards. Since launching in 2016, MIDI has conducted 54 company engagements,

and 32 companies have committed to adopt the Rooney Rule in their governance documents. In addition, 19 people of color and 50 women gained corporate board seats following engagement

- Thirty Percent Coalition Since 2018, the Illinois Treasurer has been actively involved on the Board of Directors of the Thirty Percent Coalition, which is comprised of over 90 members with over \$6 trillion in assets under management. This coalition is committed to the goal of advancing women, including women of color, on boards of public companies. As a leader of the Thirty Percent Coalition, the Illinois Treasurer and fellow investors have successfully engaged nearly 400 companies that have now appointed women to their boards.
- Advancing Equity in Banking (AEBC) Treasurer Frerichs and Chicago City Treasurer Melissa Conyears-Ervin created the Commission on Advancing Equity in Banking to push banking institutions to commit to advancing equity and eliminate systemic racism in the banking industry through equitable hiring, lending, and investment in Black communities.
- Engaging Mutual Fund Boards on Diversity Shortfalls Diversity of corporate boards has increased over the years, due to the recognition that diversity enhances board performance and effectiveness, and significant attention from investors. The same cannot be said of mutual fund boards, which have received less attention. In 2019, the Illinois Treasurer engaged 26 mutual fund boards to request information on the diversity of trustees. This allowed the Illinois Treasurer to identify high and low performers among its fund managers, and also gather best practices and recommendations for those seeking to enhance their diversity.
- Proxy Voting The Illinois Treasurer exercises its proxy voting rights to urge public company boards to recruit, identify, and retain diverse board members. In 2019, the Illinois Treasurer voted against 323 directors due to a lack of gender diversity on the board. The Illinois Treasurer also cast votes in favor of seven shareholder proposals aimed to increase board diversity in 2019.

Enforcing Community Reinvestment Act Standards. Since 2015, the Illinois Treasurer reviews a banking institution's record of commitment to its community when deciding whether to do business with that financial firm. Banking institutions with a Community Reinvestment Act (CRA) rating below "satisfactory" are now ineligible to do business with the Office.

• Suspended Two Banks for Poor Performance – In June 2015, the Illinois Treasurer cut off investments to two Illinois banks for failing to meet Community Reinvestment Act (CRA) requirements.

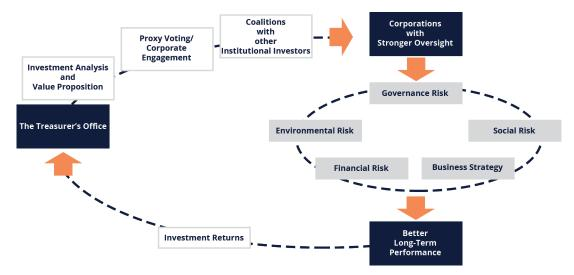
Procurement: Advocacy for Aspirational Goals for MWVD Businesses. Treasurer Frerichs spearheaded the passage of Senate Bill 2363, sponsored by Sen. James Clayborne and Rep. Will Davis, which became law on Aug. 19, 2018. Under the new law, the Illinois Treasurer must aspire to use MWVD businesses for no less than 25 percent of contracts and investment-related activities. It also authorizes the Illinois Treasurer to incorporate preferences in the procurement process for MWVD firms, requires a review of a financial institution's Community Reinvestment Act (CRA) rating, and requires the Illinois Treasurer to create and publish an annual report of the utilization of MWVD firms.

- Current Procedures The Illinois Treasurer currently includes detailed questions regarding diverse ownership in its Requests for Proposals ("RFPs"). These questions allow the Illinois Treasurer to better understand which communities are competing successfully as well as those that may be falling short.
- *Utilization Rates* The Illinois Treasurer has taken steps to improve data collection by improving communication internally between departments and externally with contractors. Following this improved communication, there has been an increase in responses to requests for diversity data, and the accuracy of the existing active contracts has improved. Out of 75

contractors, the Illinois Treasurer obtained the MWVD status of 55, with 19 claiming MWVD status. This shows a significant increase in the data obtained regarding contractors to the previous fiscal year. In addition, slightly more than 25% of the contractors claim MWVD status, which is a 5% uptick from the prior fiscal year. While several responsive contractors from the previous year did not respond to a data request this year, many new contractors released their data for the first time.

360-Degree Review of Business Partners. Since 2017, all financial and investment firms seeking to do business with the Illinois Treasurer must disclose how their firm promotes equity, diversity, and inclusion. This includes a 360-degree evaluation, conducted annually through the Office's "Equity, Diversity, & Inclusion Assessment," of diversity among its board or owners, executive leadership, workforce, supplier network, and community activities. This evaluation leverages data and information already disclosed to the Equal Employment Opportunity Commission, which divulges the various types of roles at a company (e.g. executives, managers, professionals, technicians, sales, clerical, labor, etc.) by race, ethnicity and gender.

Diversity Goals in the Illinois Growth and Innovation Fund. The Illinois Growth and Innovation Fund is an impact investment fund aiming to invest approximately \$1 billion in ways that attract, assist and retain quality tech-enabled businesses in Illinois. As of June 2020, of the \$367 million committed to Illinois venture capital firms under ILGIF, \$121.5 million has been committed to MWVD-operated venture capital firms. That represents over 41% of committed capital to date. Also, investments from ILGIF fund managers have supported more than 85 diverse-owned portfolio companies to receive funding.



RAISING THE BAR: THE TREASURER'S SUSTAINABLE INVESTMENT STRATEGY

Making Prudent Choices. Investing means making choices. For the investment officers at the Office of the Illinois State Treasurer, it means choosing investments that are risk-appropriate, high-performing, and meet or exceed the benchmark. It means making investments that reflect our commitment to sustainability, inclusion, and sound corporate governance. With these factors, we boost our investment returns and strengthen the economic well-being of Illinois citizens and institutions.

Sustainability Factors. We at the Treasurer's Office know that to fulfill our fiduciary duty and maximize returns, we need to focus on more than just short-term gains and traditional indicators. Additional risk and value-added factors that may have a material and relevant financial impact on the safety and performance of our investments need to be integrated into the decision-making process. These material sustainability factors include (1) environmental; (2) social capital; (3) human capital; (4) business model and innovation; and (5) leadership and governance factors.

Raising The Bar puts this philosophy in practice. Over the past two years, the Illinois Treasurer has been busy capitalizing on opportunities to grow the \$35 billion investment portfolio while achieving results on sustainability issues. The Illinois Treasurer continues to actively engage corporate decision-makers, work with other institutional investors, vote by proxy, weigh in on public policy, and communicate the multi-faceted benefits of responsible investing.

Getting Results. Under the leadership of Treasurer Frerichs, here are highlights of the results we have achieved to date:

- Sustainability Fully Integrated across the Treasurer's Investment Programs The Illinois Treasurer formalized additional policies and processes to better integrate sustainability factors in the review of debt issuers, fund managers, equity holdings, and all due diligence activities.
- *Passage of the Illinois Sustainable Investing Act* Spearheaded by Treasurer Frerichs, Illinois became the first state in the nation to pass a law establishing a framework for public fund managers to integrate sustainability factors in their investment portfolios.
- Conducted 50+ Sustainability Analyses of Individual Companies Using a customized assessment process that draws on a combination of internal analysis and external reporting, the Illinois Treasurer developed sustainability grades for more than 50 companies as part of the approval process of debt issuers for the Office's two internally managed investment programs.
- Addressing Climate Risks and Opportunities The Illinois Treasurer is taking numerous actions to address the systemic financial risks associated with climate change, including engaging major emitters directly, encouraging large asset managers like Vanguard to use their proxy votes to address climate risks, and investing \$70 million directly in green bonds.
- Closing the Gender and Racial Divide on Corporate Boards The Midwest Investors Diversity Initiative and Thirty Percent Coalition – The Illinois Treasurer took over leadership of the Midwest Investors Diversity Initiative, a 15-member investor coalition working to increase racial and gender diversity on corporate boards of Midwest companies. Since 2016, when the group was formed, MIDI has conduct 54 company engagements, 40 of which added diverse board members and 32 adopted a diverse search policy. As a leader of the Thirty Percent Coalition, the Illinois Treasurer and fellow investors have successfully engaged nearly 400 companies that have now appointed a woman to their boards.
- Addressing Risks Related to the Opioid Epidemic To combat investment risks related to the opioid epidemic, the Illinois Treasurer has actively led and supported engagements launched by Investors for Opioid and Pharmaceutical Accountability, which has collectively filed over 50 shareholder resolutions, settled 30 proposals, and overseen votes on 22 resolutions.
- Engaging Facebook on Data Security and Corporate Governance Challenges To enhance corporate governance and increase independent oversight at Facebook, a company plagued by scandals, the Illinois Treasurer co-filed proposals to (1) make the board chair an independent position and (2) request increased reporting on its risk mitigation strategies to address election interference, fake news, and hate speech.
- *First Ever Public Treasury to Sign the Principles for Responsible Investment* The Illinois Treasurer made history in 2019 as the first ever U.S. public treasury to become a member of the Principles for Responsible Investment. Not only is this a milestone, it is an important step that strengthens our ability to protect and grow investment returns.
- *25,580 Proxy Votes Cast* The Illinois Treasurer voted on 25,580 proposals on corporate proxy ballots in 2019 and now has engaged hundreds of companies on sustainability issues since it launched Raising The Bar in September 2016.

GROWING ILLINOIS BUSINESSES AND THE STATE'S ECONOMY

The Treasurer's Office Prioritizes Local Businesses. The Treasurer's Office has made it a priority to transform the Office's policies and operations to increase opportunities available to businesses based in the State of Illinois.

- **Preference in Procurement.** All RFPs now provide points in the scoring process to businesses headquartered or with a significant staff presence in Illinois.
- Investing in Illinois Communities through Municipal Bonds. The Illinois Treasurer actively seeks to purchase high-rated bonds from Illinois municipalities, thereby giving communities the monies they need to grow while generating added yield for the State. The Office purchased approximately \$169 million in municipal bonds from Illinois communities as of September 2020.
- **Investing in Illinois Businesses through Corporate Bonds.** The Treasurer's Office successfully advocated for legislation that allows the Treasury to buy highly-rated corporate bonds, which enables the State to invest in businesses with operations in Illinois while earning a high-yielding return.
- **Illinois-Based Broker/Dealers.** The Treasurer's Office utilized Illinois-based investment firms to broker \$65 billion in assets in FY 2020.
- Illinois-Based Asset Managers. The Illinois Treasurer seeks to maximize the use of Illinoisbased asset managers across all pertinent programs, including the State Investment Portfolio, The Illinois Funds Local Government Investment Pool, 529 College Savings Plans, and Illinois Growth and Innovation Fund. The Illinois Treasurer utilizes Illinois-based investment firms to manage \$3 billion as of June 2020. This increase compares to \$406 million in January 2015, which represents a 634% increase.
- Illinois Growth and Innovation Fund. The Illinois Growth and Innovation Fund (ILGIF) invests in ways that attract, assist and retain quality tech-enabled businesses in Illinois. ILGIF aims to invest approximately \$1 billion on a recurring basis creating an estimated 60,000 jobs per investment cycle. The investment is expected to attract more than \$2 billion in additional private-sector money, which will further spur interest in the Midwest tech and entrepreneurial scene. Since inception, ILGIF has already supported over 6,300 jobs, generated over \$3.2 billion of invested capital in Illinois tech companies, and contributed to \$16.5 billion in aggregate GAAP revenue.

Investment Activity with Illinois Firms

\$3 Billion Assets Managed



\$169 Million Municipal Bonds Purchased from Illinois Governments



\$65 Billion Assets Brokered in FY20

MAKING MONEY FOR THE PEOPLE OF ILLINOIS

As an asset manager that invests money on behalf of State of Illinois constituents, Treasurer Frerichs is laser-focused on obtaining the best risk-adjusted return for the people of Illinois. The Treasurer's Office has evidence of outperformance, costsavings, and an enterprising spirit that seeks to elevate individuals and government bodies across the State.

State Investments

The numbers tell the story. If you look at state investment returns you will see that monthly returns increased from 0.45% in January 2015 to 1.01% in June 2020.

State Investment Earnings for FY2020 \$250 million

Gross Investments Earnings for State Investments and The Illinois Funds FY 2015 – FY 2020						
FISCAL YEAR	State Investments	IL Funds	TOTAL			
FY 2015	\$49,052,640	\$5,235,320	\$54,287,960			
FY 2016	\$51,226,332	\$11,378,833	\$62,605,165			
FY 2017	\$102,603,945	\$29,928,060	\$132,532,005			
FY 2018	\$204,579,906	\$78,164,791	\$282,744,698			
FY 2019	\$318,150,879	\$134,074,225	\$452,225,104			
FY 2020	\$249,936,129	\$104,121,240	\$354,057,369			
TOTAL	\$975,549,831	\$362,902,470	\$1,338,452,301			

This is the direct result of the Treasurer's new investment strategy. After a review of past practices

and the State's statutory investment restrictions, the Treasurer's Office successfully implemented realtime solutions to capitalize on market conditions and increase earnings – all while fulfilling the Treasurer's obligations of preservation of capital and liquidity. These accomplishments can be attributed to:

- Implementation of an investment strategy that prioritizes investments in higher-yielding investments and extended maturities to match expected liabilities;
- Additional investment asset classes, including corporate bonds and municipal bonds;
- External money managers with expertise in higher-yielding asset classes; and
- Increased pool of eligible companies, including Illinois-based and Minority, Women, Veteran and Disabled-owned firms, from which the Treasury can purchase fixed income securities, thereby providing more opportunities for diversification and higher earnings.

These changes have produced tangible benefits for Illinois agencies and the people they serve. Over \$750 million in investment earnings has been attained since January 2015, making more money available for State programs and reducing the burden placed on the State's limited tax revenues.

Illinois Public Treasurers' Investment Pool

The Illinois Public Treasurers' Investment Pool (IPTIP, or also referred to as The Illinois Funds) is a AAArated local government investment pool operated by the Treasurer for State and local government agencies. Investing together generates economies of scale typically not available if participants invested alone. Thus, the program provides a critical service for State and local agencies, enabling them to invest their money in a safe, liquid investment vehicle that exceeds industry benchmarks. The fund balance typically is about \$7 billion. The IPTIP gross monthly returns increased from 0.01% in January 2015 to 0.529% in June 2020.

> IPTIP Investment Earnings for FY 2020 \$104 million

Increased earnings are a direct result of the Treasurer's enhanced investment approach. The investment strategy prioritizes higher-yielding investments and extended maturities to match expected liabilities; increase to the pool of eligible companies from which the Treasury can purchase fixed income securities, thereby providing more opportunities for diversification and higher investment earnings.



What is ePAY? ePAY is a full-service electronic payment program specifically designed to provide Illinois governments the ability to safely accept credit card, debit card, and electronic check (ACH) payments at an affordable cost.

Key Benefits:

- Speed and Convenience Participants can accept payments online, over-the-counter, or via an automated phone system using secure and convenient payment services. All payment services can be customized for efficiency or to maximize customer engagement with recurring bill pay, e-receipts, and more.
- Security and Compliance All payments are collected in a manner consistent with the Deposit of Statement Moneys Act (15 ILCS 520), the Local Government Acceptance of Credit Cards Act (50 ILCS 345), PCI Data Security Standards, NACHA guidelines, and prevailing credit card industry rules. Participation in ePAY includes PCI support and administration tools at no additional cost.
- Competitive Pricing ePAY offers multiple pricing options to fit each government's needs. Whether
 you pass the processing fee to your constituents or absorb the fees, your agency has control
 over the costs of electronic payment acceptance.
- *Settlement Bank Options* ePAY funds can be swept directly into an Illinois Funds investment account(s) or deposited to a settlement bank of your choosing.
- *Customer Care* Participants and constituents have access to 24/7 customer support through a dedicated customer help desk and online ticket portal. 95% of participant tickets are resolved within one business day.
- *Easy Application* No contract or request for proposal required. Just complete our enrollment application and government agencies in Illinois can leverage economies of scale provided by the Treasurer's master processing contract.



Treasurer Frerichs works each day to protect consumers, including families who have lost a loved one. As part of the Illinois Treasurer's Unclaimed Property Division, the I-Cash program connects State residents and businesses with their unclaimed money including lost bank accounts, insurance policy proceeds, and unused rebate cards.

The Unclaimed Property Division recovers hundreds of thousands of properties each year from government agencies, banks, insurers, utilities, and other companies across the country that have been unable to return the properties to their rightful owners.

In FY 2020, the Unclaimed Property Division saw more than 1.7 million properties reported that were associated with 2 million owners.

Launched in 2019, Treasurer Frerichs the 'Money Match' program makes claiming unclaimed property easier and faster.

The 'Money Match' program automatically returns lost money to Illinois residents without the usual need to gather paperwork or file a claim.

The program uses existing technology and State records to match unclaimed cash with qualifying Illinois taxpayers. The property must be \$2,000 or less in cash with only one owner.

"The Treasurer's Office has over \$3 billion in lost money and unclaimed property," Frerichs said. "This new matching process makes it even easier for us to return money to people here in Illinois so they can use it as they see fit."

During FY 2020, \$308,138,715.48 in cash and 51,200,633 in shares were reported and remitted to the State Treasurer as unclaimed property. This total includes \$273,399,153.29 in cash and 26,765,177 in shares that were voluntarily remitted and \$34,739,562.19 in cash and 24,435,456 in shares that were remitted pursuant to an examination.

The total amount of property returned to Illinois residents in FY 2020 was \$197,559,738.78, including \$163,348,062.29 in cash and \$34,211,676.49 in securities value.

The amounts expended from the State Pensions Fund in FY 2020 were as follows:

000
283
000
)83

COLLEGE SAVINGS PROGRAMS

brightstart 529 College Savings



COLLEGE SAVINGS PROGRAMS • 2020

Bright Start and Bright Directions are the 529 College Savings programs administered by the Illinois State Treasurer's Office. Families in Illinois and across the country are participating in Bright Start and Bright Directions to save for the rising cost of college expenses.

Under Treasurer Frerichs, the Illinois College Savings Programs have received national recognition for their quality and price. Bright Start received the Gold rating for the third year in a row from Morningstar, while Bright Directions maintained a Silver rating for the fifth consecutive year.

Since 2015, fees were reduced by over 50 percent. This includes the elimination of the \$10 annual fee and \$3 quarterly service fee. These fee reductions have saved families more than \$100 million since he took office and over \$30 million annually going forward; meaning millions more in investment dollars going directly to college savings.

Over the past year, additional reductions in program management and investment fees will result in an additional \$1,256,500 (annual) cost savings to account holders.

Families can use these tax-advantaged investment plans to pay for qualified higher education expenses associated with attending accredited post-secondary institutions, from vocational schools and community colleges, to public and private colleges and universities.

Qualified higher education expenses include tuition, room and board, books, fees, computers, supplies, and equipment required for enrollment for a student who is carrying at least half the normal full-time course load. Administered by the Treasurer's Office, both Bright Start and Bright Directions offer a variety of investment options including age-based, target-date and individual fund portfolios.

Bright Start

With over \$7 billion in assets under management and over 330,000 accounts, Bright Start offers a wide range of investment choices for both hands-off and do-it-yourself investors. Morningstar awarded Bright Start a Gold Medal Rating for the third year in a row. In their accolades for Bright Start, Morningstar said that "Illinois' Bright Start Direct-Sold College Savings Program became a topnotch plan following a complete overhaul in July 2017." To learn more, visit <u>www.brightstart.com</u>.

"An impressive fund lineup, strong plan oversight, and competitive fees make Bright Start a top choice for college savers."

- Morningstar, October 2019 (Bright Start)

Bright Directions

Bright Directions is one of the top two financial advisor-sold 529 plans in the country. It boasts over \$5.7 billion in assets under management for over 350,000 account holders. This plan offers more than 40 different age-based, target-date, and individual portfolio options and 15 Exchange-Traded Fund (ETF) Portfolios. Morningstar awarded Bright Directions the Silver Medal for the fifth consecutive year. The plan has received accolades as one of the top performing advisor-sold programs in the nation. In its analysis Morningstar stated, "The plan has retained its appealing aspects, offering well-constructed age-based portfolios for hands-off investors and an impressive selection for do-it-yourselfers." To learn more, visit www.brightdirections.com.

"The Bright Directions Advisor-Guided 529 College Savings Program's wellconstructed glide path, robust age-based and individual portfolios, and strong oversight continue to support its Morningstar Analyst Rating of Silver." - Morningstar, October 2019 (Bright Directions)

ABLE

IL ABLE: ACHIEVING A BETTER LIFE EXPERIENCE


The Treasurer's Office helps to empower people with disabilities and their families to invest in themselves and help to achieve their personal goals.

The Illinois "Achieving a Better Life Experience" or ABLE plan offers a new savings and investment account that eligible people with disabilities can own to save for qualified disability expenses without losing, or losing eligibility for, their federal means-tested benefits programs, such as SSI, SSDI and Medicaid.

Earnings and withdrawals on ABLE accounts are tax-free as long as they are used for qualified disability expenses such as therapy, education and training, accessible equipment, housing, transportation, assistive technology, medical and dental care, financial and legal services, daily living expenses and more. The easy-to-manage investment and checking options offered by the Illinois ABLE plan give account owners flexibility and freedom to help take care of today's expenses and to save and invest for their future.

Since launching the plan in January 2017, the Treasurer has helped families save more than \$13 million with Illinois ABLE.

In FY 2020, Connecticut became the 18th Member of the National ABLE Alliance (NAA), a bi-partisan consortium of states and the District of Columbia who work together to provide people with disabilities across the nation a high-quality, low-cost ABLE program. The NAA represents more than one-quarter of the ABLE-eligible population nationwide.



"Having an IL ABLE account made it possible for me to save to buy my first home. I was able to renovate to make my new house accessible."

Wendy, IL ABLE Account Owner, Springfield, IL

ILLINOIS SECURE CHOICE: A PATH TO RETIRING WITH DIGNITY

Illinois Secure Choice Retirement Savings Program

More than 1.2 million Illinois workers do not have access to a retirement savings option at work, but a law passed in 2015 creating the Illinois Secure Choice Retirement Savings Program (Secure Choice) will make it easier for them to save for their golden years.

Secure Choice creates a retirement savings program for private sector workers who lack access to an employer-sponsored plan. Employees can save for their own retirement through automatic payroll deductions that flow into professionally managed Roth Individual Retirement Accounts (Roth IRAs). Employers can provide a retirement savings benefit without the burden of heavy administrative costs or responsibilities. The employer's role is limited to enrolling employees, transmitting information to the program, and remitting payroll contributions on behalf of their employees.

Secure Choice applies to employers with 25 or more employees, that have been in business for two years or more, and do not offer a qualified retirement savings plan. Employers were assigned to one of three onboarding waves based on their total number of employees and were required to begin facilitation of the program before their assigned deadline. Employees are automatically enrolled in the program at a 5% contribution rate into a Target Date Roth IRA, but may select a different investment option, a higher or lower contribution amount, or can opt-out of the program entirely.

Secure Choice is overseen by a seven-person bi-partisan board, but a private-sector financial services firm is responsible for all recordkeeping and overall day-to-day aspects of program administration. The Treasurer serves as chair of the Secure Choice Board and his office provides administrative support to the program.

Secure Choice formally launched in the summer of 2018 with a small group of pilot employers. Wave One took place in November of 2018 for employers with 500 or more employees. Wave Two included employers with 100 – 499 employees in July of 2019 and Wave Three was completed in the fall of 2019 for employers with 25-99 employees. Since launch, Secure Choice has helped over 76,000 workers save over \$41 million dollars for retirement. With over 6,000 registered employers, the program is helping workers in all 102 counties across Illinois.



Nationally, approximately half of working Americans do not save for retirement, according to the Survey of Income and Program Participation by the U.S. Census Bureau. Of those who do not save, 84 percent work for an employer that does not offer a retirement savings vehicle.

Charitable Trust Stabilization Grants

Charitable Trust

The Charitable Trust Stabilization Fund was created in 2007 to help small non-profits across Illinois. Money for the fund comes from the filing fees not-for-profit organizations pay to incorporate with the State of Illinois. The program is funded by non-profits and exists to support non-profits.


The program is intended to help small non-profits with annual budgets of \$1 million or less and special attention is given to applicants located in areas where pervasive poverty, unemployment, and economic distress exist.

For FY 20, the grants were focused on three categories: workforce and economic development, housing, and food programs. Grants of up to \$25,000 were awarded to 34 non-profits during FY 20.

In April, as the devastating impact of COVID-19 became clear, the Treasurer's Office doubled the number of grant opportunities available to provide greater support for non-profits on the front lines of the pandemic.

Fall 2019 Grantees Total Applicants: 71 Total Grantees: 19 Total Grant Awards: \$435,898 Average Award Size: \$22,942 Spring 2020 Grantees Total Applicants: 99 Total Grantees: 15 Total Grant Awards: \$320,825 Average Award Size: \$21,388

For more information, visit <u>www.illinoistreasurer.gov</u> and click on Charitable Trust.



NEY

Financial literacy and education are central to the mission of the State Treasurer's Office. In 2019, we launched two new programs to help combat the lack of personal finance skills that is so staggering in society today.

Money Minded Curriculum

In 2016, the new Social Studies Standards for Illinois were approved. For the first time ever, they included Financial Literacy skills for students in first grade through high school. In order to make it easier for teachers to implement these brand-new requirements in their classroom, we partnered with Econ Illinois (a nonprofit that has specialized in economic education for over 50 years) to develop and write a standards-aligned financial literacy curriculum for Illinois. Our curriculum is designed for grades 1-8 and incorporates reading, writing, math, and inquiry skills along with financial concepts. By using our curriculum, teachers can cover several standards at once. The materials are designed to make teaching the standards easy to implement for schools. Our curriculum is available both online and in print, and it is free to all Illinois school districts and teachers. The curriculum can be accessed at www.moneymindedillinois.com.

Money Minded Story Time

This program is designed for children ages 3-5 at local libraries. Our Civic Engagement staff reads a picture book that has a money theme and then teaches the children a basic financial literacy skill. These events have become very popular. To date, we have had over 50 story times throughout the State.

INVESTMENT POLICIES

INVESTMENT POLICIES • 2020

CONTRACTOR OF CONT

State Investments Portfolio Investment Policy Statement

1.0 Policy

Under this instrument, the Office of the Illinois State Treasurer's Investment Policy Statement for the State Investments portfolio ("Policy"), it is the policy of the Illinois State Treasurer's Office ("Treasurer") to invest all moneys and securities deposited with the Treasurer (collectively, the "State Investments portfolio") in a manner that will provide safety to the principal investment, meet the State's daily cash flow demands, and seek the highest risk-adjusted investment return, using authorized instruments and supporting community development efforts, in accordance with all State statutes governing the investment of public funds.

This Policy applies to all investments of the State Investments portfolio entered into on or after the adoption of this instrument. Investments made prior to the adoption of this Policy will continue to be governed by the policy in effect at the time such investments were made, until the maturity or selling of such investments.

This Policy applies to any investment under the stewardship of the Treasurer for which no other specific investment policy exists.

2.0 Investment Policy Committee

The Treasurer affirms the existence of the Investment Policy Committee. The Investment Policy Committee shall be chaired by the Treasurer and include the following members of the Treasurer's staff: Deputy Treasurer & Chief Investment Officer, Chief of Staff, Chief Financial Products Officer, Chief Legislative and Policy Officer, General Counsel, Director of State Investments and Banking, Director of Investment Analysis and Due Diligence, Director of Fiscal Operations, Director of IPTIP Investments, Director of ePAY and The Illinois Funds, Director of Portfolio and Risk Analytics, Director of Corporate Engagement & Investment Operations, State Investments - Portfolio Management Officer and anyone else deemed appropriate by the Treasurer.

The Deputy Treasurer & Chief Investment Officer, who bears responsibility for the administration, planning, development, and implementation of all financial and investment strategies per the direction of the Treasurer, shall assist the Treasurer in executing the duties and activities of the Investment Policy Committee.

3.0 Objective

The primary objective in the investment of the State Investments portfolio is to ensure the safety of principal. In addition, it is the Treasurer's objective to manage liquidity for payment of the State's financial obligations and provide the highest investment return, using authorized instruments, while prudently exercising sustainable stewardship in its investment decision-making.

3.1 Safety

The safety of principal is the foremost objective of the state's investments. State Investments shall be undertaken in a manner that seeks to ensure the preservation of capital in the portfolio. To achieve this objective, diversification, as defined in Section 10.0 of this Policy, and investment stewardship is required to ensure that the Treasurer prudently manages market, operational, reputational, financial, legal, sustainability, interest rate, and credit risks.

3.2 Liquidity

The State Investments portfolio shall remain sufficiently liquid to enable the State to meet all operating and cash flow requirements that might be reasonably projected.

3.3 Return on Investment

The State Investments portfolio shall be designed and constructed to obtain the highest available risk-adjusted return, given the objectives of safety of principal and liquidity. The Director of State Investments and Banking or equivalent thereto shall seek to obtain the highest available return, using authorized investments during budgetary and economic cycles as mandated by Section 1.0 of this Policy. When the Treasurer deposits funds in support of community development efforts, the rate of return may include benefits other than direct investment earnings, as authorized by Section 7 of the Deposit of State Moneys Act (15 ILCS 520/7).

The rate of return achieved on the State Investments portfolio shall be measured at regular intervals against relevant industry benchmarks, established by the Investment Policy Committee, to determine the effectiveness of investment decisions in meeting investment goals. The benchmarks shall be reviewed a minimum of every two (2) years to ensure accuracy and relevance.

3.4 Sustainability

The Treasurer seeks to invest all funds under its control in a manner that provides the highest risk- adjusted investment return using authorized instruments. Pursuant to the Illinois Sustainable Investing Act (30 ILCS 238/1 et seq.), the Treasurer shall prudently integrate sustainability factors into its investment decision-making, investment analysis, portfolio construction, risk management, due diligence, and investment ownership in order to maximize anticipated financial returns, minimize projected risk, and more effectively execute its fiduciary duty. As such, consistent with achieving the foremost investment objectives of the Treasurer set forth herein, the Treasurer and its agents shall prudently integrate sustainability factors into its investment processes.

The sustainability analysis adds an additional layer of rigor to the fundamental analytical approach and helps assess the reliability of future cash flows and debt repayments. Similar to financial accounting, sustainability accounting has both confirmatory and predictive value, thus, it can be used to evaluate past performance, future planning and decision-making. As a complement to financial accounting, it provides a more complete view of an investment fund or portfolio company's performance on material factors likely to impact its long-term value.

Sustainability factors may include, but are not limited to, the following:

- a) Corporate governance and leadership factors, such as the independence of boards and auditors, the expertise and competence of corporate boards and executives, systemic risk management practices, executive compensation structures, transparency and reporting, leadership diversity, regulatory and legal compliance, shareholder rights, and ethical conduct.
- b) Environmental factors that may have an adverse or positive financial impact on investment performance, such as greenhouse gas emissions, air quality, energy management, water and wastewater management, waste and hazardous materials management, and ecological impacts.
- c) Social capital factors that impact relationships with key outside parties, such as customers, local communities, the public, and the government, which may impact investment performance. Social capital factors include human rights, customer welfare, customer

privacy, data security, access and affordability, selling practices and product labeling, community reinvestment, and community relations.

- d) Human capital factors that recognize that the workforce is an important asset to delivering long-term value, including factors such as labor practices, responsible contractor and responsible bidder policies, employee health and safety, employee engagement, diversity and inclusion, and incentives and compensation.
- e) Business model and innovation factors that reflect an ability to plan and forecast opportunities and risks, and whether a company can create long-term shareholder value, including factors such as supply chain management, materials sourcing and efficiency, business model resilience, product design and life cycle management, and physical impacts of climate change.

The Treasurer shall develop policy guidelines to integrate material sustainability risks relevant to particular financial products, investment funds, companies, and government bodies, which shall be provided to internal and external investment managers to factor into their investment decision-making. The policy guidelines for integrating sustainability factors shall be reviewed and updated a minimum of every two (2) years to ensure consistency within the rapidly evolving global economy.

The State Investments portfolio's investment officers shall identify and select authorized investment options that meet the Treasurer's criteria for sustainable investing opportunities and risk parameters and fall within the framework of the investment objectives.

4.0 Ethics and Conflicts of Interest

Authorized investment officers and employees in policy-making positions shall refrain from personal business activity that could (a) conflict, or give the appearance of a conflict, with proper execution of the investment program or (b) impair their ability to make impartial investment decisions. Such individuals shall disclose to the Treasurer any material and relevant financial interests, as determined by the Treasurer, in financial institutions that conduct business within the State, and they shall further disclose any personal financial investment positions that could be related to the performance of the State Investments portfolio. In addition, such individuals shall subordinate their personal investment transactions to those of the State Investments portfolio, particularly with regard to the time of purchases and sales.

5.0 Authorized Broker/Dealers And Financial Institutions

Authorized investment staff shall utilize the Treasurer's approved list of broker/dealers and financial institutions when selecting institutions to provide investment services.

The security brokers/dealers shall be selected according to their creditworthiness and their financial significance in the State, which shall be measured in terms of the location of the broker/dealer's corporate office, the number of full-time employees, the size of its payroll, or the extent that the broker/dealer has an economic presence in the State. The list may include "primary" dealers or regional dealers who qualify under Securities and Exchange Commission Rule 17 CFR § 15Cc3-1 (Net Capital Requirements for Brokers or Dealers).

All brokers/dealers interested in becoming qualified parties for investment transactions must supply the Treasurer's authorized investment staff with the following documents or the equivalent acceptable to the Treasurer, where applicable:

a) Audited financial statements or a published Statement of Condition;

- b) Proof of minority-, woman-, disabled-, and/or veteran-owned or -managed broker/dealer status;
- c) A signed copy of the Treasurer's account authorization agreement;
- d) Proof of National and State of Illinois registration;
- e) Completed Counterparty Questionnaire;
- f) Certification of notice and acknowledgment of this Policy; and
- g) Any other documentation deemed necessary by the Treasurer.

If approved, a broker/dealer will be placed on a list of qualified parties for investment transactions. An annual review of the financial condition and registration of qualified parties will be conducted by the Treasurer's authorized investment staff. More frequent reviews may be conducted if warranted.

The Treasurer shall maintain a list of approved financial institutions, which shall be utilized by authorized investment officers. Pursuant to 15 ILCS 505/30, the Treasurer shall review a financial institution's Community Reinvestment Act ("CRA") rating, record, and current level of financial commitment to the community prior to making a decision to utilize or determine the eligibility of such financial institutions. No State funds may be deposited in any financial institution unless the institution has a current satisfactory or outstanding rating under the CRA. Exceptions to the CRA rating requirement may be granted, by the Deputy Treasurer, to financial institutions for participation in the Treasurer's Community Development Linked Deposit and Access to Capital Programs.

State funds may not be deposited in any financial institution unless the Treasurer's investment staff have conducted a safety and soundness review of the financial institution by consulting various bank rating services. If the financial institution has not yet been rated by the bank rating services, the institution may be eligible for a deposit that at maturity will not exceed \$250,000. The amount and duration of deposits shall be based on the safety and soundness review, in accordance with guidelines established by the Investment Policy Committee, and the diversification limits set forth in Section 10.0 of this Policy. No public deposit may be made, except in a qualified public depository, as defined by the Deposit of State Moneys Act. 15 ILCS 520/1 et seq.

5.1 External Investment Consultants

To the extent that the Investment Policy Committee deems it advisable to hire external investment consultants, it may do so in accordance with the Treasurer's procurement rules at 44 III. Admin. Code § 1400.

5.2 Preference for Broker/Dealers Owned by Minorities, Women, Military Veterans, and Persons with Disabilities

Pursuant to 15 ILCS 505/30, it shall be the aspirational goal of the Treasurer to use businesses owned by or under the control of qualified veterans of the armed forced of the United States, qualified servicedisabled veterans, minority persons, women, or persons with a disability for not less than 25% of the total dollar of purchases of investment securities, including, but not limited to, the use of broker/ dealers. Beginning with fiscal year 2019, and at least annually thereafter, the Treasurer shall measure and report its utilization of broker/dealers owned or under the control of qualified veterans of the armed forced of the United States, qualified service-disabled veterans, minority persons, women, or persons with a disability. The report shall be published on the Treasurer's official website. The terms "minority person", "woman", "person with a disability", "minority-owned business", "womenowned business", "business owned by a person with a disability", and "control" have the meanings provided in Section 1 of the Business Enterprise for Minorities, Women, and Persons with Disabilities Act (30 ILCS 575/1 et seq.). The terms "veteran", "qualified veteran-owned small business", "qualified service-disabled veteran-owned small business", "qualified service-disabled veteran", and "armed forces of the United States" have the meanings provided in Article 1 of the Illinois Procurement Code (30 ILCS 500/1 et seq.).

To the greatest extent feasible within the bounds of financial and fiduciary prudence, it is the policy of the Treasurer to remove any barriers to the full participation in investment transactions afforded via the investment program by actively identifying and considering for hire brokers/dealers that provide proof of minority-, female-, disabled-, and/or veteran-owned or -managed status. The Treasurer shall establish a process by which said specially claimed statuses are verified, and a review shall be conducted at fixed intervals to ensure that special statuses continue to apply.

5.3 Preference for Broker/Dealers Headquartered in Illinois

The Treasurer shall seek to provide preference to qualified brokers/dealers that provide proof that their corporate headquarters is located in the State of Illinois. In doing so, the Treasurer shall establish a process to verify the location of broker/dealers' corporate headquarters, and a review shall be conducted at fixed intervals to ensure that the Illinois-based location continues to apply.

Beginning with fiscal year 2019, and at least annually thereafter, the Treasurer shall measure and report its utilization of broker/dealers with headquarters located in the State of Illinois. The report shall be published on the Treasurer's official website.

6.0 Authorized And Suitable Investments

The following investments are authorized pursuant, subject to the Deposit of State Moneys Act (15 ILCS 520/22.5) and the Public Funds Investment Act (30 ILCS 235/2):

- a) Federally guaranteed obligations that receive the full faith and credit of the United States of America ("United States") as to principal and interest;
- b) Obligations of agencies of the United States, as originally issued by the agencies. For purposes of this Section, the term "agencies of the United States" includes the following: federal land banks, federal intermediate credit banks, banks for cooperative, federal farm credit banks or any other entity authorized to issue debt obligations under the Farm Credit Act of 1971 as amended, the federal home loan banks and the federal home loan mortgage corporation, and any other agency created or supported through an Act of Congress and issues United States dollar-denominated debt;
- c) Obligations of instrumentalities of the United States, as originally issued by the instrumentalities. For the purposes of this section, the term "instrumentalities of the United States" is an instrumentality created or supported through an Act of Congress and issues United States dollar-denominated debt;
- d) Obligations of a foreign government that are guaranteed by the full faith and credit of that government as to principal and interest and rated at one (1) of the three (3) highest classifications established by at least two (2) standard rating services, (upper medium grade for the long-term rating of A- and above or equivalent), and only if the foreign government has not defaulted and has met its payment obligations in a timely manner on all similar obligations for at least twenty-five (25) years prior to the time of acquiring those obligations;

- e) Interest-bearing bonds, issued by counties or municipal corporations of the State of Illinois, whether the interest earned thereon is taxable or tax-exempt under federal law. The bonds shall be registered in the name of the State of Illinois or held under a custodial agreement at a financial institution. The bonds shall be rated at the time of purchase at one (1) of the three (3) highest classifications established by at least one (1) standard rating service with nationally recognized expertise in rating bonds of states and their political subdivisions, (upper medium grade for the long-term rating of A- and above or equivalent). The maturity or pre-refunded date(s) of the bonds authorized by this subsection shall, at the time of purchase, not exceed ten (10) years. Notwithstanding the foregoing, a longer maturity is authorized, if the State of Illinois has a put option to tender the bonds within ten (10) years from the date of purchase;
- f) Repurchase agreements of government securities having the meaning set out in the Government Securities Act of 1986 (15 U.S.C. § 780-5);
- g) Short-term obligations of either corporations or limited liability companies organized in the United States with assets exceeding \$500,000,000 and rated at the time of purchase at one (1) of the two (2) highest classifications established by at least two (2) standard rating services (short-term rating of A-2 and above or equivalent). At the time of purchase, the maturity or pre-refunded date(s) shall not exceed two hundred and seventy (270) days to maturity;
- h) Long-term obligations of either corporations or limited liability companies organized in the United States that have a significant presence in the State of Illinois, with assets exceeding \$500,000,000, and rated at the time of purchase at one (1) of the three (3) highest classifications established by at least two (2) standard rating services, (upper medium grade for the long-term rating of A- and above or equivalent). At the time of purchase, the maturity or pre-refunded date(s) shall not exceed ten (10) years;
- i) Money market mutual funds registered under the Investment Company Act of 1940 15 U.S.C. §80a-1;
- j) Securities in accordance with Federal Financial Institution Examination Council guideline only if the securities are collateralized at a satisfactory level to assure the safety of the securities, taking into account market value fluctuation. The securities may be collateralized by cash or collateral acceptable under Sections 11 and 11.1 of the Deposit of State Moneys Act. Securities lending cash collateral may be invested according to the Securities Lending Agreement between the Treasurer and the Treasurer's Agent;
- Interest-bearing savings accounts, interest-bearing certificates of deposit, interest-bearing time deposits or any other investments constituting direct obligations of any bank as defined by the Illinois Banking Act (205 ILCS 5/1 et seq.);
- Dividend-bearing share accounts, share certificate accounts, or class of share accounts of a credit union chartered under the laws of the State of Illinois or the United States that maintains its principal office in the State of Illinois;
- m) Interest-bearing accounts for the deposit of funds in support of local community development efforts;
- n) The Illinois Public Treasurers Investment Pool, created under Section 17 of the State Treasurer Act (15 ILCS 505/17); and

o) Investments made in accordance with the Technology Development Act (30 ILCS 265/1 et seq.).

6.1 Private Debt Placement

The Treasurer may invest any State money in the Treasury, excluding specific funds noted in the Deposit of State Moneys Act (15 ILCS 520/22.5), in intergovernmental investment agreements with the Office of the Illinois State Comptroller in order to facilitate the payment of vouchers, when the total amount of vouchers presented exceeds the funds available in the General Revenue Fund by \$1,000,000,000 or more. The total outstanding investments, at any given time, shall not exceed \$2,000,000,000.

The interest rate will be tied to the London Interbank Offered Rate (LIBOR), Secured Overnight Financing Rate (SOFR), the Federal Funds Rate or an equivalent market established variable rate. At no time shall the interest rate exceed the rate established under the State Prompt Payment Act. 30 ILCS 540/1 et seq. or the timely pay interest rate under Section 368a of the Illinois Insurance Code. The Treasurer and Comptroller will mutually agree upon the funds in the Treasury that will be utilized for the investment(s).

The Treasurer and Comptroller shall enter into a written intergovernmental agreement that specifies the terms of each investment, including, but not limited to, the repayment of the principal and interest. The terms of each investment will be posted to the Treasurer's official website.

6.2 Administrative Trust Funds

Pursuant to the Deposit of State Moneys Act (15 ILCS 520/ 1 et seq.), the Treasurer may invest or reinvest up to 5% of the College Savings Pool Administrative Trust Fund, the Illinois Public Treasurer's Investment Pool (IPTIP) Administrative Trust Fund and the State Treasurer's Administrative Fund that is not needed for current expenditures due or about to become due in common or preferred stocks of publicly traded corporations, partnerships, or limited liability companies organized in the United States, with assets exceeding \$500,000,000 if:

- a) The purchases do not exceed 1% of the corporation's or the limited liability company's outstanding common and preferred stock;
- b) No more than 10% of the total funds are invested in any one publicly traded corporation, partnership, or limited liability company; and
- c) The corporation or the limited liability company has not been placed on the list of restricted companies by the Illinois Investment Policy Board under Section 1-110.16 of the Illinois Pension Code. 40 ILCS 5/1-110.16.

7.0 Investment Restrictions

The following investment restrictions apply to the State Investments portfolio:

- a) Any investments not authorized by this or any other investment policy or applicable law are prohibited;
- b) Repurchase agreements may only be executed with approved financial institutions or broker/dealers that meet the Treasurer's standards, which include mutual execution of a Master Repurchase Agreement adopted by the Treasurer;
- c) Investments in derivative products and leveraging of assets through reverse repurchase agreements are prohibited;

- d) All qualified repurchase agreement dealers, commercial paper issuers, and corporate bond issuers must have a corporate headquarters, corporate office, or operating location in the State of Illinois and that location must retain full-time staff employed within the State of Illinois or the dealer must have a significant economic presence in the State of Illinois as determined by the Treasurer;
- e) Commercial paper with a credit rating or evaluation that is derived from any factor other than the full faith and credit of the issuing institution and/or the guarantee of the parent company is prohibited;
- f) Obligations may not be purchased from a corporation or limited liability company that has been placed on the list of restricted companies by the Illinois Investment Policy Board under Section 1-110.16 of the Illinois Pension Code. 40 ILCS 5/1-110.16;
- g) Asset-backed securities and mortgage-backed securities of any kind are prohibited; and
- h) Investments may not be made in any savings and loan association unless a commitment by the savings and loan association, executed by the president or chief executive officer of that association, is submitted in the form required by Section 22.5 of the Deposit of State Moneys Act. 15 ILCS 520/22.5.

8.0 Collateralization

The following shall apply:

- a) All State deposits, repurchase agreements, and securities lending shall be secured as required by the Treasurer and provided for by the Deposit of State Moneys Act (15 ILCS 520/1 et seq.) and the Treasurer's Acceptable Collateral Listing, which may change from time to time. The Treasurer may take possession and title to any securities held as collateral and hold such securities until it is prudent to dispose of them.
- b) Securities lending cash or securities collateral shall have the meaning set forth in the Securities Lending Agreement between the Treasurer and a financial institution ("Treasurer's Agent"). The Treasurer's Agent may reinvest cash collateral as indicated in the Securities Lending Agreement. The Treasurer or Treasurer's Agent may take possession and title to any cash or securities held as collateral and hold such securities according to the Securities Lending Agreement.

9.0 Custody And Safekeeping

The custody and safekeeping of collateral will be processed by Illinois financial institutions selected in compliance with the Treasurer's procurement rules at 44 Ill. Adm. Code 1400. Financial institutions selected by the Treasurer to perform custody and safekeeping services will be required to enter into a contractual agreement approved by the Treasurer's General Counsel.

All security transactions entered into by the Treasurer shall be conducted on a delivery-versuspayment ("DVP") or receipt-versus-payment ("RVP") basis. Securities shall be held by a safekeeping agent designated by the Treasurer and evidenced by safekeeping receipts or a statement of holdings.

10.0 Diversification

The primary purpose of diversification in general is to control credit and market risk. The State Investments portfolio shall be diversified to mitigate the risk of loss resulting from concentration of assets in a specific maturity, a specific issuer, or a specific class of securities. In order to properly manage any risk attendant to the investment of State assets, the State Investments will observe the following diversification guidelines, at the time of purchase:

- a) The State Investments portfolio shall seek to achieve diversification in the portfolio by distributing investments among authorized investment categories among financial institutions, issuers and broker/dealers.
- b) The State Investments portfolio shall not hold time deposits that constitute more than 10% of any single financial institution's total deposits.
- c) No financial institution shall at any time hold more than \$100,000,000 of time deposits other than community development deposits, described in Section 7 of the Deposit of State Moneys Act. 15 ILCS 520/7. Provided, however, that financial institutions that, as a result of a merger or acquisition, hold deposits that exceed \$100,000,000.00 may continue to be eligible to hold deposits that do not exceed the amount of deposits held on the date of the merger or acquisition.
- d) The State Investments portfolio shall not hold obligations of corporations or limited liability companies that exceed 10% of the corporation's or the limited liability company's outstanding obligations.
- e) The State Investments portfolio shall not hold obligations of a municipality's bonds that exceed 10% of the municipality's outstanding obligations.
- f) The State Investments portfolio shall not be invested in more than 10% of each prime money market fund's assets (including all share classes) at any given time;
- g) The State Investments portfolio shall not contain investments that exceed the following diversification limits. These limits will apply to the total assets in the State Investments portfolio at the time of the origination or purchase. As maturities and or calls of instruments occur, these limits will be monitored and adjusted accordingly:
 - i. With the exception of cash equivalents, treasury securities and time deposits, as defined in Section 6.0 of this Policy, no more than 55% of the State Investments portfolio shall be invested in other investment categories;
 - ii. No more than one-third (33%) of the State Investments portfolio shall be invested in short-term obligations of corporations or limited liability companies as defined by Section 6.0(g) of this Policy;
 - iii. No more than 5% of the State Investments portfolio shall be invested in short-term obligations of any one corporation or limited liability company as defined by Section 6.0(g) of this Policy;
 - iv. No more than 20% of the State Investments portfolio shall be invested in long-term obligations of corporations or limited liability companies as defined by Section 6.0(h) of this Policy;
 - v. No more than 5% of the State Investments portfolio shall be invested in long-term obligations of any one corporation or limited liability company as defined by Section 6.0(h) of this Policy
 - vi. No more than 10% of the State Investments portfolio shall be invested in municipal

securities issued by counties or municipal corporations of the State of Illinois as defined by Section 6.0(e) of this Policy;

- vii. No more than 3% of the State Investments portfolio shall be invested in any single issuer of municipal securities issued by counties or municipal corporations of the State of Illinois as defined by Section 6.0(e) of this Policy;
- viii. If invested in more than 3 prime money market funds, then no more than 33% of the portfolio's investments to prime money market funds may be placed with any one prime money market fund option;
- ix. No more than ³/₄ of 1% of the State Investments portfolio shall be invested in foreign government securities, not to exceed a five (5) year maturity, as defined in Section 6.0(h) of this Policy;
- x. No more than 55% of the State Investments portfolio shall be allocated to investments greater than two (2) years and less than or equal to three (3) years;
- xi. No more than 30% of the State Investments portfolio shall be allocated to investments greater than three (3) years and less than or equal to four (4) years, not including foreign government securities;
- xii. No more than 15% of the State Investments portfolio shall be allocated to investments greater than four (4) years and less than or equal to five (5) years;
- xiii. No more than 10% of the State Investments portfolio shall be allocated to investments greater than five (5) years and no less than or equal to ten (10) years; and
- xiv. There shall be no limit to the percentage of the State Investments portfolio that may be allocated to investments with a 0- to 2-year maturity band.

11.0 Internal Controls

The Treasurer and the Chief Investment Officer, with the assistance of the Investment Policy Committee, shall establish a system of internal controls and written operational procedures that shall be documented and filed with the Treasurer's Chief Internal Auditor for review. The controls shall be designed to prevent the loss of public funds arising from fraud, employee error, misrepresentation by third parties, unanticipated changes in financial markets, or imprudent actions by authorized investment officers.

- a) Asset Allocation: The allocation of assets within investment categories authorized under Section 6.0 of this Policy shall be approved by the Chief Investment Officer at least annually.
- b) Competitive Bidding: Authorized investment officers shall obtain competitive bids from at least three (3) broker/dealers prior to executing the purchase or sale of any authorized investments. Reverse inquiry investments, investments in a new issue, and investments defined under Sections 6(a)-(b) of this Policy purchased from the agency discount window are exempt from this provision.
- c) Certificates of Deposit: Authorized investment officers shall purchase certificates of deposit on the basis of a qualified financial institution's ability to pay a required rate of interest to the Treasurer. Such rate is generally determined on the basis of Treasury or other appropriate market rates for a comparable term.

12.0 Liability

The standard of care to be used by authorized investment officers shall be the "prudent person" standard, which shall be applied in the context of managing an overall portfolio. Authorized investment officers, acting in accordance with written procedures and this Policy and exercising due diligence, will be relieved of personal liability for an individual security's credit risk or market price changes, provided deviations from expectations are reported in a timely manner and necessary action is taken to control adverse developments.

13.0 Reporting

Monthly reports shall be presented to the Investment Policy Committee for its review. The monthly report shall contain sufficient information to enable the Investment Policy Committee to review the investment portfolio, its effectiveness in meeting the needs of the Treasurer for safety, liquidity, rate of return, and diversification, and the general performance of the State Investments portfolio. The following information shall be included in the monthly reports:

- a) The total amount of funds held by the Treasurer;
- b) The current and historic performance of the portfolio as compared to benchmarks established by the Treasurer;
- c) The asset allocation for the investments made by the Treasurer;
- d) Any circumstances resulting in a deviation from the standards established in Section 10.0 of this Policy; and
- e) Impact of any material change in investment policy adopted during the month.

The Treasurer shall provide performance reports in compliance with established industry reporting standards within six (6) months following the adoption of this Policy. Such reporting standards shall be in accordance with Generally Accepted Accounting Principles ("GAAP").

14.0 External Advisory Committee

The Investment Policy Committee may convene an External Advisory Committee at the direction of the Treasurer to provide independent advice and counsel to the Investment Policy Committee on investment policy, investments, and investment related issues for the benefit of all Illinois citizens.

15.0 Exceptions

The Deputy Treasurer & Chief Investment Officer may issue exceptions to this Policy provided that they do not conflict with applicable State statutes governing the use and investment of the State Investments portfolio including, but not limited to, the State Treasurer Act, the Treasurer as Custodian of Funds Act, the Deposit of State Moneys Act, the Securities Safekeeping Act, and any other applicable statutes and it is reasonably assured that deviating from this Policy is in the best interest of the taxpayers.

16.0 Emergency Powers

In the event of an emergency, the Treasurer may, at his or her discretion, invoke emergency powers and suspend any or all of the provisions of this Policy, provided that:

a) The Treasurer shall, even in the event that emergency powers are invoked, comply with all State statutes governing the use and investment of the State Investments portfolio including, but not limited to, the State Treasurer Act, the Treasurer as Custodian of Funds Act, the

Deposit of State Moneys Act, the Securities Safekeeping Act, and any other applicable statute;

- b) The Treasurer reasonably believes that deviating from this Policy is in the best interest of the taxpayers; and
- c) Within thirty (30) days of invoking emergency powers the Treasurer shall provide an explanation in writing to the Chief Internal Auditor and the Investment Policy Committee, a copy of which shall be posted on the Treasurer's website that includes the following:
 - i. The date and time that the emergency powers were invoked;
 - ii. The date and time that emergency powers were repealed;
 - iii. The Section or Sections of this Policy that were affected by the emergency or use of emergency powers; and
 - iv. The reason for invoking emergency powers resulting in the deviation from this Policy.

17.0 Statutory References

Any statutory references in this policy shall include any amendments to or repeals of those statutes.

18.0 Amendments

The Treasurer reserves the right to amend this Policy at any time.

Appendix A

Investment Policy Statement for the State Investments Portfolio's Externally Managed Municipal Securities

1.0 Policy

Under this instrument, the Illinois State Treasurer's Investment Policy for Externally Managed Municipal Securities ("Policy"), it is the policy of the Illinois State Treasurer's Office ("Treasurer") to invest all funds under its control in a manner that provides the highest risk-adjusted investment return, using authorized instruments.

This Policy applies to all investments entered into by any of the Treasurer's external investment managers of municipal securities on or after the adoption of this Policy.

2.0 Objective

The primary objective in the investment of State funds by any external investment manager of municipal securities is to ensure the safety of principal and provide the highest risk-adjusted investment return, using authorized instruments.

2.1 Safety

The safety of principal is an objective of the investment program. Investments managed externally on behalf of the Treasurer shall be undertaken in a manner that seeks to ensure the preservation of capital in the portfolio. To achieve this objective, diversification, as defined in Section 7.0 of this Policy, is required to ensure that the Treasurer prudently manages market, operational, reputational, financial, legal, sustainability, interest rate and credit risks.

2.2 Return on Investment

The investment portfolio shall be designed and constructed to obtain the highest available return, given the safety of principal objective. The external investment manager shall seek to obtain the highest available return, using the authorized investments set forth in Section 5.0 of this Policy. The rate of return achieved on the externally managed funds, for portfolios containing municipal securities, shall be measured at regular intervals against the Bloomberg Barclays U.S. 1-10 Year Municipals Index or other indexes mutually agreed upon by the Treasurer and external investment manager, to determine the effectiveness of investment decisions in meeting the Treasurer's investment goals. The benchmark shall be reviewed annually by the Treasurer to ensure accuracy and relevance.

2.3 Sustainability

The Treasurer seeks to invest all funds under its control in a manner that provides the highest risk- adjusted investment return using authorized instruments. Pursuant to the Illinois Sustainable Investing Act (30 ILCS 238), the Treasurer's external investment managers shall prudently integrate sustainability factors into its investment decision-making, investment analysis, portfolio construction, risk management, due diligence, and investment ownership in order to maximize anticipated financial returns, minimize projected risk, and more effectively execute its fiduciary duty. As such, consistent with achieving the foremost investment objectives of the Treasurer set forth herein, the Treasurer and its external investment managers shall prudently integrate sustainability factors into its investment objectives of the Treasurer set forth herein, the Treasurer and its external investment managers shall prudently integrate sustainability factors into its investment processes.

The sustainability analysis adds an additional layer of rigor to the fundamental analytical approach and helps assess the reliability of future cash flows and debt repayments. Similar to financial accounting, sustainability accounting has both confirmatory and predictive value, thus, it can be used to evaluate past performance and be used for future planning and decision-making. As a complement to

financial accounting, it provides a more complete view of an investment fund or portfolio company's performance on material factors likely to impact its long-term value.

Sustainability factors may include, but are not limited to, the following:

- a) Corporate governance and leadership factors, such as the independence of boards and auditors, the expertise and competence of corporate boards and executives, systemic risk management practices, executive compensation structures, transparency and reporting, leadership diversity, regulatory and legal compliance, shareholder rights, and ethical conduct.
- b) Environmental factors that may have an adverse or positive financial impact on investment performance, such as greenhouse gas emissions, air quality, energy management, water and wastewater management, waste and hazardous materials management, and ecological impacts.
- c) Social capital factors that impact relationships with key outside parties, such as customers, local communities, the public, and the government, which may impact investment performance. Social capital factors include human rights, customer welfare, customer privacy, data security, access and affordability, selling practices and product labeling, community reinvestment, and community relations.
- d) Human capital factors that recognize that the workforce is an important asset to delivering long-term value, including factors such as labor practices, responsible contractor and responsible bidder policies, employee health and safety, employee engagement, diversity and inclusion, and incentives and compensation.
- e) Business model and innovation factors that reflect an ability to plan and forecast opportunities and risks, and whether a company can create long-term shareholder value, including factors such as supply chain management, materials sourcing and efficiency, business model resilience, product design and life cycle management, and physical impacts of climate change.

The Treasurer shall develop policy guidelines to integrate material sustainability risks relevant to particular financial products, investment funds, companies, or government bodies, which shall be provided to internal and external investment managers to factor into their investment decision-making. The policy guidelines for integrating sustainability factors shall be reviewed and updated every two (2) years at a minimum to ensure consistency within the rapidly evolving global economy. The Treasurer's external investment managers shall identify and select authorized investment options that meet the Treasurer's criteria for sustainable investing opportunities and risk parameters and fall within the framework of the investment objectives.

3.0 Ethics And Conflicts Of Interest

External managing firm employees making investment decisions on behalf of the Treasurer shall refrain from personal business activity that could conflict or give the appearance of a conflict with this Policy or impair their ability to make impartial investment decisions. Any individuals with such a conflict or impairment shall disclose to the Treasurer any material conflicts of interest or impairment. If permitted by the Treasurer to proceed, such individuals shall subordinate them personal investment transactions to those of the investment portfolio, particularly with regard to the time of purchases and sales.

4.0 Brokers/Dealers

The external investment manager, on behalf of the Treasurer, shall seek to provide a preference to qualified brokers/dealers that provide proof of minority-, female-, disabled-, and/or military veteran-owned or -managed status and brokers/dealers that provide proof that their corporate headquarters are located in the State of Illinois.

5.0 Investment Parameters

The Treasurer has authorized the purchase of municipal securities, subject to the provisions of the Deposit of State Moneys Act (15 ILCS 520/1 et seq.), the Public Funds Investment Act (30 ILCS 235/1 et seq.), and the following:

- a) Municipal securities ("securities") must be issued by any counties or municipal corporations of the State of Illinois;
- b) Securities may be taxable or tax exempt;
- c) Securities must be interest-bearing;
- d) At a maximum, securities must have a maturity or pre-refunded date of ten (10) years from the time of purchase;
- e) Securities shall be rated within three (3) intermediate credit ratings of United States' sovereign credit rating but not less than an A-, or an equivalent rating by at least one (1) accredited rating agency with nationally recognized expertise in rating bonds of states and their political subdivisions ("Rating Agency"), at the time of purchase;
- f) If the securities are credit enhanced with bond insurance policies, the external investment manager will apply the securities' underlying credit ratings or bond insurer' credit rating, whichever is greater. There will be no limit on the percentage of credit enhanced bonds with an underlying issuer rating not less than A-, or its equivalent by a Rating Agency, in the externally managed portfolio.

For securities with credit enhancements with an underlying issuer rating below A-, or its equivalent by a Rating Agency, the external investment manager will not hold more than 10% of securities guaranteed by a single bond insurer in the externally managed portfolio. Bond insurance policies issued by the following companies are permissible, or other bond insurance policies mutually agreed upon by the Treasurer and external investment manager;

- i. Assured Guaranty Municipal Corporation;
- ii. Assured Guaranty Corporation;
- iii. Build America Mutual; and
- iv. National Public Finance Guarantee.
- g) Should a security be downgraded below A3/A-, the external investment managers will provide written notification to the Treasurer in order to determine the appropriate action (sell or hold) based on the perceived risk and expected return.

6.0 Investment Restrictions

The Treasurer's external investment managers may not invest in the following types of investments:

- a) Any investments not authorized by this Policy, any other investment policy of the Treasurer, or applicable law are prohibited; or
- b) Any investments prohibited by Section 22.6 of the Deposit of State Monies Act.

7.0 Diversification

The externally managed municipal securities shall be diversified to mitigate the risk of loss resulting from concertation of assets in a specific maturity or a specific issuer. In order to properly manage any risk attendant to the investment of State assets, the external investment managers shall not deviate from the following diversification guidelines unless specifically authorized by the Treasurer in writing:

- a) The Treasurer's external investment managers shall seek to achieve diversification in the portfolio by distributing investments among issuers and broker/dealers and
- b) The externally managed municipal securities shall not contain investments that exceed the lesser of 25% of an issuance or \$5,000,000.00.

8.0 Internal Controls

The Treasurer's external investment managers shall establish a system of internal controls and written operational procedures and share them with the Treasurer. The controls shall be designed to prevent the loss of public funds arising from fraud, employee error, and misrepresentation by third parties, unanticipated changes in financial markets, or imprudent actions by authorized investment officers.

9.0 Due Diligence

The Treasurer's external investment managers will perform due diligence, including, but not limited to, research and financial analysis of municipal securities and legal compliance with federal and State laws, rules, and regulations, and the Treasurer's investment policies.

10.0 Risk Management

The Treasurer's external investment managers will establish risk management protocols to mitigate risk, including but not limited to, credit risks, liquidity risks, market risks, operational risks, reputational risks, and legal risks for the Treasurer.

11.0 Limitation Of Liability

External managing firm employees making investment decisions on behalf of the Treasurer shall use the "prudent person" standard, which shall be applied in the context of managing an overall municipal securities portfolio. Such individuals who act in accordance with this Policy and exercise due diligence will be relieved of personal liability for an individual security's credit risk or market price changes, provided deviations from expectations are reported in a timely manner and necessary action is taken to control adverse developments.

12.0 Reporting

The external investment manager shall present monthly reports to the Treasurer for review. The monthly reports shall contain sufficient information for the Treasurer to evaluate the investment

portfolio; its effectiveness in meeting the Treasurer's standards for safety, liquidity, rate of return, and diversification; and the general performance of the portfolio. At a minimum, the following information shall be included in the monthly reports:

- a) Change in market value of the securities;
- b) Rating changes of the securities;
- c) Portfolio performance and characteristics;
- d) Benchmark comparison;
- e) Portfolio transaction detail and holdings, including any supporting research documentation; and
- f) Listing of all securities held with a rating less than A-, or equivalent, with supporting research documentation.

Appendix B

Investment Policy Statement for the State Investments Portfolio's Externally Managed Investment Grade Credit Securities

1.0 Policy

Under this instrument, the Illinois State Treasurer's Investment Policy for Externally Managed Investment Grade Credit Securities ("Policy"), it is the policy of the Illinois State Treasurer's Office ("Treasurer") to invest all funds under its control in a manner that provides the highest risk-adjusted investment return, using authorized instruments.

This Policy applies to all investments entered into by any of the Treasurer's external investment managers of investment grade credit securities on or after the adoption of this Policy.

2.0 Objective

The primary objective in the investment of State funds by any external investment manager of investment grade credit securities is to ensure the safety of principal and provide the highest risk-adjusted investment return, using authorized instruments.

2.1 Safety

The safety of principal is an objective of the investment program. Investments managed externally on behalf of the Treasurer shall be undertaken in a manner that seeks to ensure the preservation of capital in the portfolio. To achieve this objective, diversification, as defined in Section 7.0 of this Policy, is required to ensure that the Treasurer prudently manages market, operational, reputational, financial, legal, sustainability, interest rate, and credit risks.

2.2 Return on Investment

The investment portfolio shall be designed and constructed to obtain the highest available return, given the safety of principal objective. The external investment manager shall seek to obtain the highest available return, using the authorized investments set forth in Section 5.0 of this Policy.

The rate of return achieved on the externally managed funds shall be measured at regular intervals against the Bloomberg Barclay's U.S. Corporate A+ 1-5 Yr Credit Index, or other indexes mutually agreed upon by the Treasurer and external investment manager, to determine the effectiveness of investment decisions in meeting the Treasurer's investment goals. The benchmark shall be reviewed annually by the Treasurer to ensure accuracy and relevance.

2.3 Sustainability

The Treasurer seeks to invest all funds under its control in a manner that provides the highest risk- adjusted investment return using authorized instruments. Pursuant to the Illinois Sustainable Investing Act (30 ILCS 238), the Treasurer's external investment managers shall prudently integrate sustainability factors into its investment decision-making, investment analysis, portfolio construction, risk management, due diligence, and investment ownership in order to maximize anticipated financial returns, minimize projected risk, and more effectively execute its fiduciary duty. As such, consistent with achieving the foremost investment objectives of the Treasurer set forth herein, the Treasurer and its external investment managers shall prudently integrate sustainability factors into its investment objectives of the Treasurer set forth herein, the Treasurer and its external investment managers shall prudently integrate sustainability factors into its investment processes.

The sustainability analysis adds an additional layer of rigor to the fundamental analytical approach and helps assess the reliability of future cash flows and debt repayments. Similar to financial accounting, sustainability accounting has both confirmatory and predictive value, thus, it can be used to evaluate past performance and be used for future planning and decision-making. As a complement to financial accounting, it provides a more complete view of an investment fund or portfolio company's performance on material factors likely to impact its long-term value.

Sustainability factors may include, but are not limited to, the following:

- a) Corporate governance and leadership factors, such as the independence of boards and auditors, the expertise and competence of corporate boards and executives, systemic risk management practices, executive compensation structures, transparency and reporting, leadership diversity, regulatory and legal compliance, shareholder rights, and ethical conduct.
- b) Environmental factors that may have an adverse or positive financial impact on investment performance, such as greenhouse gas emissions, air quality, energy management, water and wastewater management, waste and hazardous materials management, and ecological impacts.
- c) Social capital factors that impact relationships with key outside parties, such as customers, local communities, the public, and the government, which may impact investment performance. Social capital factors include human rights, customer welfare, customer privacy, data security, access and affordability, selling practices and product labeling, community reinvestment, and community relations.
- d) Human capital factors that recognize that the workforce is an important asset to delivering long-term value, including factors such as labor practices, responsible contractor and responsible bidder policies, employee health and safety, employee engagement, diversity and inclusion, and incentives and compensation.
- e) Business model and innovation factors that reflect an ability to plan and forecast opportunities and risks, and whether a company can create long-term shareholder value, including factors such as supply chain management, materials sourcing and efficiency, business model resilience, product design and life cycle management, and physical impacts of climate change.

The Treasurer shall develop policy guidelines to integrate material sustainability risks relevant to particular financial products, investment funds, companies, or government bodies, which shall be provided to internal and external investment managers to factor into their investment decision-making. The policy guidelines for integrating sustainability factors shall be reviewed and updated every two (2) years at a minimum to ensure consistency within the rapidly evolving global economy. The Treasurer's external investment managers shall identify and select authorized investment options that meet the Treasurer's criteria for sustainable investing opportunities and risk parameters and fall within the framework of the investment objectives.

3.0 ETHICS AND CONFLICTS OF INTEREST

External managing firm employees making investment decisions on behalf of the Treasurer shall refrain from personal business activity that could conflict or give the appearance of a conflict with this Policy or impair their ability to make impartial investment decisions. Any individuals with such a conflict or impairment shall disclose to the Treasurer any material conflicts of interest or impairment. If permitted by the Treasurer to proceed, such individuals shall subordinate their personal investment transactions to those of the investment portfolio, particularly with regard to the time of purchases and sales.

4.0 Brokers/Dealers

The external investment manager, on behalf of the Treasurer, shall seek to provide a preference to qualified brokers/dealers that provide proof of minority-, female-, disabled-, and/or military veteranowned or -managed status and brokers/dealers that provide proof that their corporate headquarters are located in the State of Illinois.

5.0 Investment Parameters

The Treasurer has authorized the purchase of investment grade credit securities, subject to the provisions of the Deposit of State Moneys Act (15 ILCS 520/1 et seq.), the Public Funds Investment Act (30 ILCS 235/1 et seq.), and the following:

- a) Securities must be issued by corporations or limited liability companies ("securities/security") organized in the United States that have a significant presence in the State of Illinois and assets exceeding \$500,000,000;
- b) At the time of purchase, the maturity of the securities shall not exceed ten (10) years;
- c) Securities must be rated at the time of purchase by one of the three (3) highest classifications established by at least two (2) standard rating services, but not less than an A- long-term rating or equivalent;
- d) The corporation or limited liability company has not been placed on the list of restricted companies by the Illinois Investment Policy Board under Section 1-11.16 of the Illinois Pension Code;
- e) The Treasurer's external investment managers will not purchase investment grade credit securities that are credit enhanced by mortgages or the collection of mortgages;
- f) Investment grade credit securities with credit enhancements based on tangible assets pledged as collateral for the bond will not exceed 20% of the overall externally managed portfolio; and
- g) Should a security be downgraded below A3/A-, or equivalent rating, the external investment managers will provide written notification to the Treasurer in order to determine the appropriate action (sell or hold) based on the perceived risk and expected return.

6.0 Investment Restrictions

The Treasurer's external investment managers may not invest in the following types of investments:

- a) Any investments not authorized by this Policy, any other investment policy of the Treasurer, or applicable law are prohibited; or
- b) Any investments prohibited by Section 22.6 of the Deposit of State Monies Act.

7.0 Diversification

The externally managed investment grade credit securities shall be diversified to mitigate the risk of loss resulting from concertation of assets in a specific maturity or a specific issuer. In order to properly manage any risk attendant to the investment of State assets, the external investment managers shall not deviate from the following diversification guidelines, unless specifically authorized by the Treasurer in writing:

- a) The Treasurer's external investment managers shall seek to achieve diversification in the portfolio by distributing investments among issuers and broker/dealers; and
- b) Purchases cannot exceed 10% of the corporation's or the limited liability company's outstanding obligations.

8.0 Internal Controls

The Treasurer's external investment managers shall establish a system of internal controls and written operational procedures and share them with the Treasurer. The controls shall be designed to prevent the loss of public funds arising from fraud, employee error, and misrepresentation by third parties, unanticipated changes in financial markets, or imprudent actions by authorized investment officers.

9.0 Due Diligence

The Treasurer's external investment managers will perform due diligence, including, but not limited to, research and financial analysis of investment grade credit securities and legal compliance with federal and State laws, rules, and regulations, and the Treasurer's investment policies.

10.0 Risk Management

The Treasurer's external investment managers will establish risk management protocols to mitigate risk, including but not limited to, credit risks, liquidity risks, market risks, operational risks, reputational risks, and legal risks for the Treasurer.

11.0 Limitation Of Liability

External managing firm employees making investment decisions on behalf of the Treasurer shall use the "prudent person" standard, which shall be applied in the context of managing an overall investment grade credit portfolio or a portfolio containing both investment grade credit and municipal securities. Such individuals who act in accordance with this Policy and exercise due diligence will be relieved of personal liability for an individual security's credit risk or market price changes, provided deviations from expectations are reported in a timely manner and necessary action is taken to control adverse developments.

12.0 Reporting

The external investment manager shall present monthly reports to the Treasurer for review. The monthly reports shall contain sufficient information for the Treasurer to evaluate the investment portfolio; its effectiveness in meeting the Treasurer's standards for safety, liquidity, rate of return, and diversification; and the general performance of the portfolio. At a minimum, the following information shall be included in the monthly reports:

- a) Change in market value of the securities;
- b) Rating changes of the securities;
- c) Portfolio performance and characteristics;
- d) Benchmark comparison;
- e) Portfolio transaction detail and holdings, including any supporting research documentation; and
- f) Listing of all securities held with a rating less than A3/A-, or equivalent, with supporting research documentation.

The Illinois Funds Local Government Investment Pool Investment Policy Statement

1.0 Policy

The Office of the Illinois State Treasurer ("Treasurer") is authorized under Section 17 of the State Treasurer's Act (15 ILCS 505/17) to establish and administer a Public Treasurer's Investment Pool to supplement and enhance investment opportunities otherwise available to custodians of public funds for public agencies in the State of Illinois. The Illinois Public Treasurer's Investment Pool is a local government investment pool known as "The Illinois Funds." Under this Illinois Funds Local Government Investment Pool Investment Policy Statement ("Policy"), it is the policy of the Treasurer to invest funds pooled by local and State custodians of public funds for public agencies in The Illinois Funds in a manner that will provide safety to the principal investment, meet the daily cash flow demands of participants, and seek the highest investment of public funds. The Illinois Funds operates in a manner consistent with Securities and Exchange Commission Rule 2a-7 (17 CFR § 270.2a-7).

2.0 Investment Policy Committee

The Treasurer affirms the existence of the Investment Policy Committee. The Investment Policy Committee shall be chaired by the Treasurer and include the following members of the Treasurer's staff: Deputy Treasurer & Chief Investment Officer, Chief of Staff, Chief Financial Products Officer, Chief Legislative and Policy Officer, General Counsel, Director of State Investments and Banking, Director of Investment Analysis and Due Diligence, Director of Fiscal Operations, Director of IPTIP Investments, Director of ePAY and The Illinois Funds, Director of Portfolio and Risk Analytics, Director of Corporate Engagement & Investment Operations, State Investments - Portfolio Management Officer and anyone else deemed appropriate by the Treasurer.

The Deputy Treasurer & Chief Investment Officer, who bears responsibility for the administration, planning, development, and implementation of all financial and investment strategies per the direction of the Treasurer, shall assist the Treasurer in executing the duties and activities of the Investment Policy Committee.

3.0 Objective

The safety of principle is the primary objective in the investment of funds within The Illinois Funds. In addition, it is the Treasurer's objective to manage liquidity for payment of the State's financial obligations and provide the highest investment return, using authorized instruments, while prudently exercising sustainable stewardship in its investment decision-making.

3.1 Safety

The Illinois Funds' investments shall be undertaken in a manner that seeks to ensure the preservation of principal in the portfolio. The safety of principal is the foremost objective of the investment program. To obtain this objective, diversification among permissible investments is required to ensure that The Illinois Funds properly manages market, operational, reputational, financial, legal, sustainability, interest rate, and credit risks.

3.2 Liquidity

The investment portfolio shall remain sufficiently liquid to enable The Illinois Funds to meet all participant redemption demands that might be reasonably anticipated.

3.3 Return On Investment

The investment portfolio shall be designed to obtain the highest available risk-adjusted return. The Treasurer shall seek to obtain the highest available return, using authorized investments during budgetary and economic cycles as required by this Policy.

The rate of return achieved on The Illinois Funds portfolio shall be measured at regular intervals against relevant industry benchmarks, established by the Investment Policy Committee, to determine the effectiveness of investment decisions in meeting investment goals. The benchmarks shall be reviewed a minimum of every two (2) years to ensure accuracy and relevance.

3.4 Sustainability

The Treasurer seeks to invest all funds under its control in a manner that provides the highest risk-adjusted investment return using authorized instruments. Pursuant to the Illinois Sustainable Investing Act (30 ILCS 238/1 et seq.), the Treasurer shall prudently integrate sustainability factors into its investment decision-making, investment analysis, portfolio construction, risk management, due diligence and investment ownership in order to maximize anticipated financial returns, minimize projected risk, to more effectively execute its fiduciary duty. As such, consistent with achieving the foremost investment objectives of the Treasurer set forth herein, the Treasurer and its agents shall prudently integrate sustainability factors into its investment processes.

The sustainability analysis adds an additional layer of rigor to the fundamental analytical approach and helps assess the reliability of future cash flows and debt repayments. Similar to financial accounting, sustainability accounting has both confirmatory and predictive value, thus, it can be used to evaluate past performance, future planning, and decision-making. As a complement to financial accounting, it provides a more complete view of an investment fund or portfolio company's performance on material factors likely to impact its long-term value.

Sustainability factors may include, but are not limited to, the following:

- a) Corporate governance and leadership factors, such as the independence of boards and auditors, the expertise and competence of corporate boards and executives, systemic risk management practices, executive compensation structures, transparency and reporting, leadership diversity, regulatory and legal compliance, shareholder rights, and ethical conduct.
- b) Environmental factors that may have an adverse or positive financial impact on investment performance, such as greenhouse gas emissions, air quality, energy management, water and wastewater management, waste and hazardous materials management, and ecological impacts.
- c) Social capital factors that impact relationships with key outside parties, such as customers, local communities, the public, and the government, which may impact investment performance. Social capital factors include human rights, customer welfare, customer privacy, data security, access and affordability, selling practices and product labeling, community reinvestment, and community relations.
- d) Human capital factors that recognize that the workforce is an important asset to delivering long-term value, including factors such as labor practices, responsible contractor and responsible bidder policies, employee health and safety, employee engagement, diversity and inclusion, and incentives and compensation.
- e) Business model and innovation factors that reflect an ability to plan and forecast

opportunities and risks, and whether a company can create long-term shareholder value, including factors such as supply chain management, materials sourcing and efficiency, business model resilience, product design and life cycle management, and physical impacts of climate change.

The Treasurer shall develop policy guidelines to integrate material sustainability risks relevant to particular financial products, investment funds, companies, and government bodies, which shall be provided to internal and external investment managers to factor into their investment decision-making. The policy guidelines for integrating sustainability factors shall be reviewed and updated a minimum of every two (2) years to ensure consistency within the rapidly evolving global economy.

The Illinois Funds' investment officers shall identify and select authorized investment options that meet the Treasurer's criteria for sustainable investing opportunities and risk parameters and fall within the framework of the investment objectives.

4.0 Ethics And Conflicts Of Interest

Authorized investment staff and employees in policy-making positions for The Illinois Funds shall refrain from engaging in personal business activity that could (a) conflict, or give the appearance of a conflict, with proper execution of the investment program or (b) impair their ability to make impartial investment decisions. Such individuals shall disclose to the Treasurer any material financial interests in financial institutions or broker/dealers that conduct business within the State. They shall further disclose any personal investments that are related to the performance of The Illinois Funds' portfolio. In addition, such individuals shall subordinate their personal investment transactions to those of The Illinois Funds, particularly with regard to the time of purchases and sales.

5.0 Authorized Brokers/Dealers And Financial Institutions

Authorized investment staff shall utilize the Treasurer's approved list of broker/dealers and financial institutions when selecting institutions to provide investment services.

The security brokers/dealers shall be selected according to their credit worthiness and their financial significance in the State, which shall be measured in terms of the location of the broker/dealer's corporate office, or the extent to which the broker/dealer has a large labor or economic impact on the State. The approved broker/dealers may include "primary" dealers or regional dealers that qualify under Securities and Exchange Commission Rule 17 CFR § 15c3-1 (Net Capital Requirements for Brokers or Dealers).

No monies may be deposited in any financial institution until the Treasurer's investment staff has conducted a safety and soundness review of the financial institution by consulting various bank rating services. If the financial institution has not yet been rated by the bank rating services, the institution may be eligible for a deposit that at maturity will not exceed \$250,000. The amount and duration of deposits shall be based on the safety and soundness review, in accordance with guidelines established by the Investment Policy Committee and the diversification limits set forth in Section 11.0 of this Policy. No public deposit may be made, except in a qualified public depository, as defined by the Deposit of State Moneys Act (15 ILCS 520/1 et seq.).

All brokers/dealers interested in becoming qualified parties for investment transactions must supply the Treasurer's authorized investment staff with the following documents or the equivalent acceptable to the Treasurer, where applicable:

- a) Audited financial statements or a published Statement of Condition;
- b) Proof of minority-, woman-, disabled-, and/or veteran-owned or -managed broker/dealer status;

- c) A signed copy of the Treasurer's account authorization agreement;
- d) Proof of National and State of Illinois registration;
- e) Completed Counterparty Questionnaire;
- f) Certification of notice and acknowledgment of this Policy; and
- g) Any other documentation deemed necessary by the Treasurer.

If approved, a broker/dealer will be placed on a list of qualified parties for investment transactions. An annual review of the financial condition and registration of qualified parties will be conducted by the Treasurer's authorized investment staff. More frequent reviews may be conducted if warranted.

5.1 External Investment Consultants

To the extent that the Investment Policy Committee deems it advisable to hire external investment consultants, it may do so in accordance with the Treasurer's procurement rules. 44 Ill. Admin. Code § 1400.

5.2 Preference For Broker/Dealers Owned By Minorities, Women, Military Veterans, And Persons With Disabilities

Pursuant to 15 ILCS 505/30, it shall be the aspirational goal of the Treasurer to use businesses owned by, or under the control of, qualified veterans of the armed forced of the United States, qualified service-disabled veterans, minority persons, women, or persons with a disability for not less than 25% of the total dollar of purchases of investment securities, including, but not limited to, the use of broker/ dealers. Beginning with fiscal year 2019, and at least annually thereafter, the Treasurer shall measure and report its utilization of broker/dealers owned or under the control of qualified veterans of the armed forced of the United States, qualified service-disabled veterans, minority persons, women, or persons with a disability. The report shall be published on the Treasurer's official website.

The terms "minority person," "woman," "person with a disability," "minority-owned business," "womenowned business," "business owned by a person with a disability," and "control" have the meanings provided in Section 1 of the Business Enterprise for Minorities, Women, and Persons with Disabilities Act (30 ILCS 575/1 et seq.). The terms "veteran," "qualified veteran-owned small business," "qualified service-disabled veteran-owned small business," "qualified service-disabled veteran," and "armed forces of the United States" have the meanings provided in Article 1 of the Illinois Procurement Code (30 ILCS 500/1 et seq.).

To the greatest extent feasible within the bounds of financial and fiduciary prudence, it is the policy of the Treasurer to remove any barriers to the full participation in investment transactions afforded via the investment program by actively identifying and considering for hire brokers/dealers that provide proof of minority-, female-, disabled-, and/or veteran-owned or managed status. The Treasurer shall establish a process by which said specially claimed statuses are verified, and a review shall be conducted at fixed intervals to ensure that special statuses continue to apply.

5.3 Preference For Broker/Dealers Headquartered In Illinois

The Treasurer shall seek to provide preference to qualified brokers/dealers that provide proof that their corporate headquarters is located in the State of Illinois. In doing so, the Treasurer shall establish a process to verify the location of broker/dealers' corporate headquarters, and a review shall be conducted at fixed intervals to ensure that the Illinois-based location continues to apply.

Beginning with fiscal year 2019, and at least annually thereafter, the Treasurer shall measure and report its utilization of broker/dealers with headquarters located in the State of Illinois. The report shall be published on the Treasurer's official website.

6.0 Authorized And Suitable Investments

The following investments are authorized, pursuant to the Deposit of State Moneys Act (15 ILCS 520/22.5) and the Public Funds Investment Act (30 ILCS 235/2):

- a) Federally guaranteed obligations that receive the full faith and credit of the United States of America ("United States") as to principal and interest;
- b) Obligations of agencies of the United States as originally issued by the agencies. For purposes of this Section, the term "agencies of the United States" includes the following: federal land banks, federal intermediate credit banks, banks for cooperatives, federal farm credit banks, or any other entity authorized to issue debt obligations under the Farm Credit Act of 1971 as amended, the federal home loan banks and the federal home loan mortgage corporation, and any other agency created or supported through an Act of Congress and issues United States dollar-denominated debt;
- c) Obligations of instrumentalities of the United States, as originally issued by the instrumentalities. For the purposes of this section, the term "instrumentalities of the United States" is an instrumentality created or supported through an Act of Congress and issues United States dollar-denominated debt;
- d) Obligations of a foreign government that are guaranteed by the full faith and credit of that government as to principal and interest and rated at one (1) of the three (3) highest classifications established by at least two (2) standard rating services (upper medium grade for a long-term rating of A- and above or equivalent), and only if the foreign government has not defaulted and has met its payment obligations in a timely manner on all similar obligations for at least twenty-five (25) years prior to the time of acquiring those obligations;
- e) Interest-bearing bonds, issued by counties or municipal corporations of the State of Illinois, whether the interest earned thereon is taxable or tax-exempt under federal law. The bonds shall be registered in the name of the State of Illinois or held under a custodial agreement at a financial institution. The bonds shall be rated at the time of purchase at one (1) of the three (3) highest classifications established by at least one (1) standard rating service with nationally recognized expertise in rating bonds of states and their political subdivisions, (upper medium grade for the long-term rating of A- and above or equivalent). The maturity or pre-refunded date(s) of the bonds authorized by this subsection shall, at the time of purchase, not exceed ten (10) years. Notwithstanding the foregoing, a longer maturity is authorized, if the State of Illinois has a put option to tender the bonds within ten (10) years from the date of purchase;
- f) Repurchase agreements of government securities having the meaning set out in the Government Securities Act of 1986. 15 U.S.C. § 780-5;
- g) Short-term obligations of either corporations or limited liability companies organized in the United States with assets exceeding \$500,000,000 and rated at the time of purchase at one (1) of the two (2) highest classifications established by at least two (2) standard rating services, (short-term rating of A-2 and above or equivalent). In order to comply with the S&P money market fund guidelines, the short-term rating must be A-1 and above. At the time of purchase, the maturity or pre-refunded date(s) shall not exceed two hundred and seventy (270) days to maturity;

- h) Long-term obligations of either corporations or limited liability companies organized in the United States that have a significant presence in the State of Illinois, with assets exceeding \$500,000,000 and rated at the time of purchase at one (1) of the three (3) highest classifications established by at least two (2) standard rating services, (upper medium grade for a long-term rating of A- and above or equivalent). At the time of purchase, the maturity or pre-refunded date(s) shall not exceed two (2) years;
- i) Money market mutual funds registered under the Investment Company Act of 1940. 15 U.S.C. §80a-1;
- j) Securities in accordance with the Federal Financial Institution Examination Council guidelines only if the securities are collateralized at a satisfactory level to assure the safety of the securities, taking into account market value fluctuation and set forth in a Securities Lensing Agreement between the Treasurer and the Treasurer's Agent. The securities may be collateralized by cash or collateral acceptable under Sections 11 and 11.1 of the Deposit of State Moneys Act;
- k) Interest-bearing savings accounts, interest-bearing certificates of deposit, interest-bearing time deposits, or any other investments constituting direct obligations of any bank as defined by the Illinois Banking Act. 205 ILCS 5/1 et seq.; and
- Dividend-bearing share accounts, share certificate accounts, or class of share accounts of a credit union chartered under the laws of the State of Illinois or the United States that maintains its principal office in the State of Illinois.

7.0 Investment Restrictions

The following investment restrictions apply to The Illinois Funds portfolio:

- a) Any investments not authorized by this investment policy or applicable law are prohibited;
- b) Repurchase agreements may only be executed with approved financial institutions or broker/dealers that meet the Treasurer's standards, which include mutual execution of a Master Repurchase Agreement adopted by the Treasurer;
- c) Investments in derivative products and leveraging of assets through reverse repurchase agreements are prohibited;
- d) All qualified repurchase agreement dealers, commercial paper issuers, and corporate bond issuers must have a corporate headquarters, corporate office, or operating location in the State of Illinois and that location must retain full-time staff employed within the State of Illinois or the dealer must have a significant economic presence in the State of Illinois as determined by the Treasurer;
- e) Commercial paper with a credit rating or evaluation that is derived from any factor other than the full faith and credit of the issuing institution and/or the guarantee of3 the parent company is prohibited;
- f) Obligations may not be purchased from a corporation or limited liability company that has been placed on the list of restricted companies by the Illinois Investment Policy Board under Section 1-110.16 of the Illinois Pension Code. 40 ILCS 5/1-110.16;
- g) Asset-backed securities and mortgage-backed securities of any kind are prohibited;

- h) Investments in bankers' acceptances of any kind are prohibited; and
- i) Certificates of deposit may not be purchased from The Illinois Funds' custodial institution or any of its subcontractors.

7.1 Operational Requirements

Pursuant to Securities and Exchange Commission Rule 2a-7 (17 CFR § 270.2a-7), the Treasurer shall:

- a) Maintain and execute standard operating procedures for deviations beyond the normal net asset value ("NAV") of The Illinois Funds; and
- b) Annually complete a checklist that clarifies the intention of the Treasurer to operate The Illinois Funds as a Securities and Exchange Commission Rule 2a-7-like fund.

8.0 Ratings Criteria

The Illinois Funds strives to achieve AAAm fund rating guidelines. As such, the fund will meet and abide by the guidelines for an AAAm fund rating from a Nationally Recognized Statistical Rating Organization ("NRSRO").

9.0 Collateralization

The Illinois Funds deposits and repurchase agreements shall be secured by direct U.S. Treasury and/or U.S. Agency obligations as required by the Treasurer and provided for by the Deposit of State Moneys Act (15 ILCS 520/1 et seq.) and the Treasurer's Acceptable Collateral Listing, which may change from time to time. The Treasurer may take possession and title to any securities held as collateral and hold such securities until it is prudent to dispose of them.

10.0 Safekeeping And Custody

All direct treasury, agency and instrumentality security transactions entered into by The Illinois Funds shall be conducted on a delivery-versus-payment ("DVP") or receipt-versus-payment ("RVP") basis. Securities shall be held by a safekeeping agent designated by the Treasurer and evidenced by safekeeping receipts. Commercial paper will settle daily with the Depository Trust Company.

11.0 Diversification

The primary purpose of diversification in general is to control credit and market risk. The Illinois Funds portfolio will be diversified to eliminate the risk of loss resulting from concentration of assets in a specific maturity, a specific issuer or a specific class of securities. The majority of The Illinois Funds' investments will be in direct obligations of the United States Treasury and United States Government Agencies and Instrumentalities and cash equivalents as listed in Section 6.0 of this Policy. In order to properly manage any risk that may be attendant to the investment of The Illinois Funds assets, The Illinois Funds portfolio will observe the following diversification guidelines, at the time of purchase:

- a) The Illinois Funds will seek to achieve diversification in the portfolio by reasonably distributing investments within authorized investment categories, and with issuers and brokers/dealers;
- b) The Illinois Funds shall at no time hold time deposits that constitute more than 10% of any single financial institution's total deposits;
- c) The Illinois Funds shall not hold obligations of corporations or limited liability companies that exceed 10% of the corporation's or the limited liability company's outstanding obligations;
- d) The Illinois Funds shall not hold obligations of a municipality's bonds that exceed 10% of the municipality's outstanding obligations;

- e) The Illinois Funds shall not be invested in more than 10% of each prime money market fund's assets (including all share classes) at any given time;
- f) The investment portfolio shall not contain investments that exceed the following diversification limits. These limits will apply to the total assets in the portfolio at the time of the origination or purchase. As maturities and or calls of instruments occur these limits will be monitored and adjusted accordingly:
 - i. The Illinois Funds will invest no more than 50% of its total assets in securities with maturities greater than thirty (30) days issued by any single permissible United States government agency or instrumentality;
 - ii. No more than 33% of the total portfolio assets shall be invested in short-term obligations of corporations or limited liability companies as defined by Section 6.0(g) of this Policy;
 - iii. No more than 5% of the total portfolio assets shall be invested in short-term obligations of any one corporation or limited liability company as defined by Section 6.0(g) of this Policy;
 - iv. No more than 20% of the total portfolio assets shall be invested in long-term obligations of corporations or limited liability companies as defined by Section 6.0(h) of this Policy;
 - v. No more than 5% of the total portfolio assets shall be invested in long-term obligations of any one corporation or limited liability company as defined by Section 6.0(h) of this Policy;
 - vi. No more than 10% of the total portfolio assets shall be invested in municipal securities issued by counties or municipal corporations of the State of Illinois as defined by Section 6.0(e) of this Policy;
 - vii. No more than 3% of the total portfolio assets shall be invested in any single issuer of municipal securities issued by counties or municipal corporations of the State of Illinois as defined by Section 6.0(e) of this Policy;
 - viii. If invested in more than 3 prime money market funds, then no more than 33% of the portfolio's investments to prime money market funds may be placed with any one prime money market fund option; and
 - ix. The Illinois Funds shall invest a minimum of 75% of its assets in authorized investments of less than one-year maturity. No investment shall exceed two (2) years maturity.

12.0 Internal Controls

The Treasurer shall establish a system of internal controls, which shall be documented in writing and filed with the Treasurer's Chief Internal Auditor for review. The controls shall be designed to prevent loss of public funds arising from fraud, employee error, misrepresentation by third parties, unanticipated changes in financial markets, or imprudent actions by authorized investment staff of The Illinois Funds.

The Treasurer shall publish the current investment policy of The Illinois Funds on the Treasurer's official website.

13.0 Asset Allocation

The Treasurer shall approve asset allocation among investment categories authorized under Section 6.0 of this Policy.

14.0 Competitive Bidding

Authorized investment staff shall obtain competitive bids from at least three (3) broker/dealers prior to executing repurchase agreements, purchasing United States Treasury securities, United States government agency or instrumentality securities, obligations of either corporations or limited liability companies, bonds issued by counties or municipal corporations of the State of Illinois, or commercial paper from a broker/dealer. Reverse inquiry investments, investments in a new issue, and investments defined under Section 6(a)-(b) of this Policy purchased from the agency discount window are exempt from this provision. Certificates of deposit shall be purchased by authorized investment staff on the basis of a financial institution's ability to pay the Treasurer's required interest rate.

15.0 Liability

Authorized investment staff, acting in accordance with written procedures and this Policy and exercising due diligence, shall be relieved of personal responsibility for an individual security's credit risk or market price changes, provided deviations from expectations are reported in a timely fashion and appropriate action is taken to control adverse developments. The Treasurer is bonded to a level of \$150,000 for the faithful performance of duties in relation to The Illinois Funds.

16.0 Reporting

Reports shall be made available quarterly by the Director of IPTIP Investments to the Treasurer, the Chief Investment Officer and The Illinois Funds participants. The quarterly report shall contain the following:

- a) The total amount of funds;
- b) The current and historic performance of The Illinois Funds as compared to the established benchmark;
- c) The asset allocation for the investments;
- d) Any circumstances resulting in a deviation from the standards established in Section 11.0 of this Policy;
- e) Any change in investment policy adopted during the quarter; and
- f) The weighted average number of days to maturity.

A listing of all investments in the portfolio marked to market shall be made available to the Treasurer, Chief Investment Officer and The Illinois Funds participants annually.

17.0 Exceptions

The Deputy Treasurer & Chief Investment Officer may issue exceptions to this Policy provided that they do not conflict with applicable State statutes governing the use and investment of the State Investments portfolio including, but not limited to, the State Treasurer Act, the Treasurer as Custodian of Funds Act, the Deposit of State Moneys Act, the Securities Safekeeping Act, and any other applicable statutes and

it is reasonably assured that deviating from this Policy is in the best interest of participants.

18.0 Emergency Powers

In the event of an emergency, the Treasurer may, at his or her discretion, invoke emergency powers and suspend any or all of the provisions of this Policy, provided that:

- a) The Treasurer shall, even in the event that emergency powers are invoked, comply with all State statutes governing the use and investment of monies;
- b) The Treasurer reasonably believes that deviating from this Policy is in the best interest of the participants;
- c) Within thirty (30) days of invoking emergency powers the Treasurer shall provide an explanation in writing to the Chief Internal Auditor and the Investment Policy Committee, a copy of which shall be posted on the Treasurer's website, that includes the following:
 - i. The date and time that the emergency powers were invoked;
 - ii. The date and time that emergency powers were repealed, if applicable;
 - iii. The Section or Sections of this Policy that were affected by the emergency or use of emergency powers; and
 - iv. The reason for deviating from this Policy.

19.0 Statutory References

Any statutory references in this Policy shall include any amendments to or repeals of those statutes.

20.0 Amendments

The Treasurer reserves the right to amend this Policy at any time.

THE ILLINOIS FUNDS LOCAL GOVERNMENT INVESTMENT POOL INVESTMENT POLICY • 2020

Bright Start College Savings Program Investment Policy Statement

1.0 Statement of Purpose of Investment Policy

The purpose of this Investment Policy Statement (the "Policy") is to assist contractors retained by the Office of the Illinois State Treasurer (the "Treasurer") to provide services related to the management of the assets of the Illinois College Savings Pool (the "Pool") that are contributed to the Bright Start College Savings Program (the "Program") and to assist the Treasurer in evaluating the performance of such contractors by:

- Describing the Treasurer's investment objectives;
- Providing general guidelines for the investment of assets of the Program;
- Describing the Treasurer's long-term investment strategy;
- Describing the process of evaluating the performance of employees or contractors that provide investment management services to the Program;
- Describing the Treasurer's objective to include sustainability factors within the investment decision process; and
- Specifying the responsibilities of any contractors that provide investment management services to the Program.

This is the official Policy of the Program. Deviation from this Policy is not permitted without prior, explicit, written permission from the Treasurer.

2.0 Establishment and Authority of Entity

The Program has been established as part of the Illinois College Savings Pool, and is intended to qualify as a qualified tuition program in accordance with Section 529 of the Internal Revenue Code of 1986, as amended. The Program was established to provide families with an opportunity to invest toward future college education expenses.

3.0 Investment Philosophy

The Treasurer has adopted a long-term total return strategy for the Program and its investments. To achieve the Program's objectives, investments shall be diversified so as to minimize the risk of loss. While some asset classes may experience short-term and intermediate-term volatility, their long-term return assumptions justify their inclusion. A long-term focus on investment results as well as prudent diversification across financial markets will be the primary risk control mechanisms.

In its investment strategy, the Treasurer relies on prevailing financial theory, which currently utilizes a long-term diversified asset allocation strategy. A prudently allocated investment program possesses a significant level of diversification, which produces risk reduction. In terms of impact, diversification shall be considered along the following lines: (1) asset classes (stocks, bonds, cash, etc.); (2) geography/ country; (3) industry; (4) maturity; and (5) duration.

Contributions to the Program will be directed to one or more of the available Portfolios, Age-Based, Target, or Individual, (the "Portfolios"), each composed of a designated mix of investments or an individual investment fund. The determination of the investment parameters of each Portfolio shall be made by the Treasurer and shall take into account the financial characteristics of the investments in the Program. The investment parameters will also give due consideration to the fact that the investment horizon for participants will vary from a few months to over 18 years.

The Treasurer will review the investment performance of each Portfolio at least quarterly and shall review this Policy at least annually.

The holdings of the Program and the Portfolios may be divided into the following broad asset categories:

- A. Short-Term Investments;
- B. Fixed Income Investments;
- C. Real Estate Investments;
- D. Domestic Equity Investments; and
- E. International Equity Investments.

The Treasurer will establish reasonable guidelines for each Portfolio, specifying (as applicable) limits on asset and asset class exposures, risk constraints and investment return objectives. While the investment parameters offered under the Program are developed by the Treasurer, participants bear the risk of investment results. Individual participants who seek investments materially different from those offered may wish to select an investment alternative outside of the Program.

Section 30 of the State Treasurer Act (15 ILCS 505/30) declares that it is the policy of the Treasurer to promote and encourage the use of businesses owned by or under the control of qualified veterans of the armed forces of the United States, qualified service-disabled veterans, minority persons, women, or persons with a disability ("MWVD Persons") and sets forth the aspirational goal of directing 25% of the total dollar amount of funds under management, purchases of investment securities, and other contracts to businesses owned by or under the control of MWVD Persons. As such, consistent with achieving the foremost investment objectives of the Treasurer set forth herein, the Treasurer will endeavor to identify and evaluate investment managers that are more than 50% owned and/or managed by MWVD Persons.

Pursuant to the Illinois Sustainable Investing Act (30 ILCS 238/1 et seq.), the Treasurer shall prudently integrate sustainability factors into its investment decision-making, investment analysis, portfolio construction, risk management, due diligence, and investment ownership in order to maximize anticipated financial returns, minimize projected risk, and more effectively execute its fiduciary duty. As such, consistent with achieving the foremost investment objectives of the Treasurer set forth herein, the Treasurer will prudently exercise investment stewardship and integrate sustainability factors within such a framework predicated on the following:

- A. Prudent integration of material sustainability factors, including, but not limited to (1) corporate governance and leadership factors, (2) environmental factors, (3) social capital factors, (4) human capital factors, and (5) business model and innovation factors, as components of portfolio construction, investment decision-making, investment analysis and due diligence, prospective value proposition, risk management, and investment ownership, given that these tangible and intangible factors may have material and relevant financial impacts;
- B. Recurring evaluation of sustainability factors to ensure the factors are relevant and decisionuseful to the Program and the evolving marketplace;
- C. Attentive oversight of investment holdings to encourage the advancement of sustainability

accounting and disclosure through the exercise of proxy voting rights and engagement with entities – such as investment funds, investment holdings, portfolio companies, government bodies, and other organizations – and move the marketplace toward more prudent, sustainable business practices; and

D. Consideration of other relevant factors such as legal, regulatory, and reputational risks that enable an optimal risk management framework and supports long-term investment value.

4.0 Investment Objectives

The overall investment program for the Program and, as applicable, the Portfolios provided to the participants, shall seek to achieve the following long-term investment objectives:

- A. A long-term competitive rate of return on investments that is equal to or exceeds a return of the applicable benchmarks shown in Section 7.0 hereof; and
- B. An investment program flexible enough to meet the needs of participants based upon their age or investment objective and that provides each participant with the ability to invest in a diversified portfolio to meet his or her investment goals.

5.0 Investment Responsibilities

The Treasurer is responsible for the investment policy statement, the direction of investments, and administration of the assets of the Program. In order to properly carry out his responsibilities, the Treasurer may rely on one or more contractors to assist in the administration of the Program. The Treasurer will engage and plan to rely heavily on said contractor (the "Manager") for administrative services as well as the contractor's pertinent investment advisor, should they retain one, for investment management services. The Treasurer also plans to rely heavily on an external investment consultant for investment advisory services. Among the current responsibilities of the Manager is the implementation of the investment strategy outlined in this Policy and the rebalancing of the Age-Based and Target Portfolios when market movement and/or cash flows cause an asset class to be outside its policy allocation bands. With the Treasurer's approval, the Manager may retain an investment advisor to provide it with portfolio design, due diligence, and ongoing monitoring services with respect to the Portfolios and the implementation of the investment strategy outlined in this Policy. The Treasurer and the Manager shall meet quarterly to review portfolio performance as compared to the applicable benchmarks and peer group performance.

In managing the investments of the Program and the Portfolios, the Manager agrees that it will act with the skill, prudence, and diligence under the circumstances then prevailing that a prudent person acting in a like capacity and familiar with such matters would use in the conduct of an enterprise of like character and with like objectives.

In addition, the Treasurer may engage an independent investment consultant that will:

- Measure investment performance results, evaluate the investment program, and advise the Treasurer as to the performance and continuing appropriateness of each investment manager;
- Recommend modifications to the investment policies, objectives, guidelines, or management structure as appropriate; and
- Promptly inform the Treasurer regarding significant matters pertaining to the investment program.

6.0 Investment Parameters

Contributions will be invested in one or more of the available Portfolios, each composed of a designated mix of investments or an individual investment fund, which is appropriate for the age of the participant or the investment objective of the Portfolio. Each Portfolio may allocate assets among domestic equity, international equity, real estate, fixed-income, and/or short-term investments. The asset allocation of each Portfolio will be established by the Treasurer and managed by the Manager. The Treasurer may adjust the weighting in stocks, bonds, real estate, and cash in each Portfolio and may change the underlying investment funds within the Portfolios consistent with this Policy.

The Policy target asset allocations and benchmarks for the underlying investments within the Age-Based and Target Portfolios are shown in the following table. There is a permissible range of plus or minus 10% of the target allocation for each underlying investment fund.

7.0 Plan Options

Direct Plan: Index Age-Based and Target Portfolios

Age-Based	Portfolios	Age of Beneficiary										
Aggressive Option		0 - 2	3 - 5	6 - 8	9 - 10	11 - 12	13 - 14	15 - 16	17 - 18	19 +		
Moderate Option			0 - 2	3 - 5	6 - 8	9 - 10	11 - 12	13 - 14	15 - 16	17 - 18	19 +	
Conservative Option				0 - 2	3 - 5	6 - 8	9 - 10	11 - 12	13 - 14	15 - 16	17 - 18	19 +
Target Portfolios		Equity Portfolio				Balanced Portfolio						Fixed Income
Asset Class	Benchmark											
Domestic Equity	CRSP U.S. Total Market Index	57.0%	54.0%	49.0%	42.0%	36.0%	32.0%	25.0%	19.0%	14.0%	7.0%	0.0%
Real Estate	MSCI US REIT Index	7.0%	6.0%	5.0%	5.0%	5.0%	3.0%	3.0%	2.0%	2.0%	1.0%	0.0%
International Equity	FTSE Global All Cap ex US Index	36.0%	30.0%	26.0%	23.0%	19.0%	15.0%	12.0%	9.0%	4.0%	2.0%	0.0%
Domestic Fixed Income	BofA/Merrill Lynch – High Yield Master II Index	0.0%	1.0%	3.0%	5.0%	5.0%	6.0%	7.0%	5.0%	5.0%	3.0%	0.0%
	Bloomberg Barclays U.S. 1-5 Year Government / Credit Float Adjusted Index	0.0%	2.0%	4.0%	6.0%	9.0%	11.0%	14.0%	22.0%	25.0%	22.0%	20.0%
	Bloomberg Barclays U.S. Aggregate Float Adjusted Index	0.0%	4.0%	7.0%	11.0%	17.0%	23.0%	24.0%	25.0%	25.0%	25.0%	15.0%
	Bloomberg Barclays U.S. 0–5 Year TIPS Index	0.0%	2.0%	3.0%	4.0%	4.0%	4.0%	9.0%	13.0%	11.0%	14.0%	15.0%
Foreign Bonds	Bloomberg Barclays Global Aggregate ex-USD Float Adjusted RIC Capped Index (USD Hedged)	0.0%	1.0%	3.0%	4.0%	5.0%	6.0%	6.0%	5.0%	5.0%	3.0%	0.0%
Money Market	3-month T-Bills	0.0%	0.0%	0.0%	0.0%	0.0%	0.0%	0.0%	0.0%	9.0%	23.0%	50.0%

Approved: June 24, 2020 • Distributed: July 10, 2020 • Published: July 14, 2020 • Effective: August 20, 2020

Direct Plan: Multi-Firm Age-Based and Target Portfolios

Age-Based	d Portfolios						Ag	e of Ben	eficiary			
Aggressive Option		0 - 2	3 - 5	6 - 8	9 - 10	11 - 12	13 - 14	15 - 16	17 - 18	19 +		
Moderate Option			0 - 2	3 - 5	6 - 8	9 - 10	11 - 12	13 - 14	15 - 16	17 - 18	19 +	
Conservative Option Target Portfolios				0 - 2	3 - 5	6 - 8	9 - 10	11 - 12	13 - 14	15 - 16	17 - 18	19 +
		Equity Portfolio				Balanced Portfolio						Fixed Incom
Asset Class	Benchmark											
	Russell 1000 Value	12.0%	12.0%	11.0%	9.0%	8.0%	7.0%	6.0%	4.0%	3.0%	2.0%	0.0%
	S & P 500 Index	23.0%	20.0%	19.0%	16.0%	14.0%	12.0%	9.0%	7.0%	6.0%	2.0%	0.0%
Domestic Equity	Russell 1000 Growth	12.0%	12.0%	11.0%	9.0%	8.0%	7.0%	6.0%	4.0%	3.0%	2.0%	0.0%
Equity	Russell 2500 Value	5.0%	5.0%	4.0%	4.0%	3.0%	3.0%	2.0%	2.0%	1.0%	1.0%	0.0%
	Russell 2500 Growth	5.0%	5.0%	4.0%	4.0%	3.0%	3.0%	2.0%	2.0%	1.0%	0.0%	0.0%
Global Real Estate	FTSE EPRA/NAREIT Developed Real Estate Index	7.0%	6.0%	5.0%	5.0%	5.0%	3.0%	3.0%	2.0%	2.0%	1.0%	0.0%
	MSCI ACWI ex-U.S. Index	26.0%	22.0%	19.0%	17.0%	14.0%	12.0%	10.0%	7.0%	4.0%	2.0%	0.0%
International Equity	MSCI World ex-U.S. Small Cap Index	5.0%	4.0%	3.0%	3.0%	2.0%	1.0%	1.0%	1.0%	0.0%	0.0%	0.0%
	MSCI Emerging Markets Index	5.0%	4.0%	4.0%	3.0%	3.0%	2.0%	1.0%	1.0%	0.0%	0.0%	0.0%
Domestic Fixed Income	BofA/Merrill Lynch – High Yield Master II Index	0.0%	1.0%	2.0%	3.0%	3.0%	3.0%	4.0%	3.0%	3.0%	2.0%	0.0%
	Bloomberg Barclays 1-3 Year U.S. Government / Credit Bond Index	0.0%	2.0%	4.0%	6.0%	9.0%	11.0%	14.0%	22.0%	25.0%	22.0%	20.09
	Bloomberg Barclays U.S. Aggregate Bond Index	0.0%	4.0%	7.0%	11.0%	17.0%	23.0%	24.0%	25.0%	25.0%	25.0%	15.09
	Bloomberg Barclays U.S. 0–5 Year TIPS Index	0.0%	2.0%	3.0%	4.0%	4.0%	4.0%	9.0%	13.0%	11.0%	14.0%	15.09
	Credit Suisse Leveraged Loan Index	0.0%	0.0%	1.0%	2.0%	2.0%	3.0%	3.0%	2.0%	2.0%	1.0%	0.0%
Global Bonds	Bloomberg Barclays Global Aggregate Index (Hedged)	0.0%	1.0%	3.0%	4.0%	5.0%	6.0%	6.0%	5.0%	5.0%	3.0%	0.0%
Money Market	3-month T-Bills	0.0%	0.0%	0.0%	0.0%	0.0%	0.0%	0.0%	0.0%	9.0%	23.0%	50.09

*Benchmarks are subject to change as mutually agreed by the Treasurer and Manager in order to ensure that they remain appropriate for each underlying investment and consistent with industry standards.

Each underlying investment fund's return objective is to equal or exceed, over a five-year rolling period, the return of the applicable benchmark. Volatility, measured by the standard deviation of quarterly returns over that period, is expected to be similar to the benchmark. Each underlying investment is also expected to perform favorably relative to its peer group.

To the extent that the assets of a Portfolio are invested in one or more underlying investments approved by the Treasurer having investment objectives consistent with the above-noted asset allocation categories, the above-noted percentage guidelines shall be deemed satisfied. This shall be

Approved: June 24, 2020 • Distributed: July 10, 2020 • Published: July 14, 2020 • Effective: August 20, 2020

the case even if such an underlying investment's assets may not be entirely invested in the asset class in which such underlying investment has been placed.

Individual Fund Portfolios:

To provide additional diversity and flexibility to participants the Individual Fund Portfolios and underlying investment funds the Treasurer selects will be described in the Program's current Program Disclosure Statement and may include the following asset classes:

Asset Class	Benchmark								
Money Market	3 Month T-Bills								
Short Term Fixed Income	Bloomberg Barclays 1-3 Year U.S. Government/Credit Bond Index Bloomberg Barclays U.S. 1-5 Year Government/Credit Float Adjusted Index								
Core Bond	Bloomberg Barclays U.S. Aggregate Float Adjusted Index Bloomberg Barclays U.S. Aggregate Bond Index								
High Yield Bonds	BofA/Merrill Lynch – High Yield Master II Index								
Short Term U.S. TIPs	Bloomberg Barclays U.S. 0–5 Year TIPS Index								
Foreign Bonds	Bloomberg Barclays Global Aggregate ex-USD Float Adjusted RIC Capped Index (USD Hedged)								
Global Bonds	Bloomberg Barclays Global Aggregate Index (Hedged)								
Bank Loans	Credit Suisse Leveraged Loan Index								
Balanced	60% S&P 500 Index / 40% Bloomberg Barclays U.S. Aggregate Bond Index								
All Cap US Equity	CRSP U.S. Total Market Index								
Large Cap Value	Russell 1000 Value								
Large Cap Blend	S&P 500 Index								
Large Cap Growth	Russell 1000 Growth								
Small-Cap Value	Russell 2500 Value								
Small-Cap Growth	Russell 2500 Growth								
All-Country Non-US	FTSE Global All Cap ex US Index								
Emerging Market	MSCI Emerging Markets Index								
Non-U.S. Small Cap	MSCI World ex-U.S. Small Cap Index								
Real Estate	MSCI U.S. REIT Index FTSE EPRA/NAREIT Developed Real Estate Index								

8.0 Minority- and Woman-Owned Portfolios

The Treasurer may also add additional Individual Fund Portfolios – for example, Minority, Woman, Veteran, and Disabled-Managed Portfolios – for participants who would like to have a more diverse set of investment options as new viable options become available. The woman- and minority-owned underlying investment funds utilized in the program shall be screened on the following initial criteria: (1) firms with at least 50% woman and/or racial minority ownership or (2) funds that have a woman and/or racial minority investment manager that makes the portfolio management decisions (i.e., a minority-owned subadvisor), and (3) funds that deliver above median returns over a 3-year and/or 5-year time period. The woman- and minority-owned options provided in the program shall include relatively high scoring female- and minority-owned investment managers representing a diverse set of asset classes.

Contributions will be invested in one or more of the available Portfolios, each composed of an individual investment fund, which is appropriate for the investment objective of the Portfolio. The Treasurer may change the underlying investment funds within specially designated portfolios, such as the woman- and minority-owned portfolios, consistent with this Policy.

The Treasurer may also add additional portfolios – for example, a veteran- or disabled-owned and/or managed portfolio – as new viable options become available.

Bright Directions College Savings Program Investment Policy Statement

1.0 Statement of Purpose of Investment Policy

The purpose of this Investment Policy Statement (the "Policy") is to assist contractors retained by the Office of the Illinois State Treasurer ("Treasurer") to provide services related to the management of the assets of the Illinois College Savings Pool that are contributed to the Bright Directions College Savings Program (the "Program") and to assist the Treasurer in evaluating the performance of such contractors by:

- Describing the Treasurer's investment philosophy for the Program;
- Describing the Treasurer's investment objectives for the Program;
- Specifying the responsibilities of the Treasurer and any contractors that provide investment management services to the Program to thereby provide a basis to evaluate the performance of contractors that provide services to the Program;
- Providing investment parameters for the investment of assets of the Program;
- Describing the Treasurer's objective to include sustainability factors within the investment decision process; and
- Detailing the investment plan options available through the Program and the applicable performance benchmarks.

This is the official Policy of the Program. Deviation from this Policy is not permitted without prior, explicit, written permission from the Treasurer.

2.0 Establishment and Authority of Entity

The Bright Directions College Savings Program has been established as part of the Illinois College Savings Pool and is intended to qualify as a qualified tuition program in accordance with Section 529 of the Internal Revenue Code of 1986, as amended. The Program is sold through financial advisors and was established to complement the existing Bright Start College Savings Program by allowing families to utilize a financial advisor to assist them with investing toward future college education expenses.

3.0 Participating Financial Institution

Accounts in the Program will be distributed through registered broker-dealers and financial institutions that have entered into a Selling Agent Agreement with the designated distributor for the Program. All new accounts in the Program will be processed through the designated participating financial institution.

4.0 Investment Philosophy

The Treasurer has adopted a long-term total return strategy for the Program and its investments. To achieve the Program's objectives, investments shall be diversified so as to minimize the risk of loss. While some asset classes may experience short-term and intermediate-term volatility, their long-term return assumptions justify their inclusion. A long-term focus on investment results as well as prudent diversification across public security markets will be the primary risk control mechanisms.

As part of its investment strategy, the Treasurer has relied on prevailing financial theory, which Approved: June 24, 2020 • Distributed: July 10, 2020 • Published: July 14, 2020 • Effective: August 20, 2020 currently utilizes a long-term diversified asset allocation strategy. A prudently allocated investment program possesses a significant level of diversification, which produces risk reduction. In terms of impact, diversification shall be considered along the following lines: (1) asset classes (stocks, bonds, cash, etc.); (2) geography/country; (3) industry; and (4) maturity.

Contributions to the Program will be directed to one or more of the available Age-Based, Target, Individual, each composed of a designated mix of investments or an individual investment fund. The determination of the investment parameters of each Portfolio shall be made by the Treasurer and shall take into account the financial characteristics of the investments in the Program. The investment parameters will also give due consideration to the fact that the investment horizon for participants will vary from a few months to over 18 years.

The Treasurer will review the investment performance of each Portfolio at least quarterly and shall review this Policy at least annually.

The holdings of the Program and the Portfolios are divided into the following broad asset categories:

- A. Short-Term Investments;
- B. Fixed Income Investments;
- C. Real Estate Investments;
- D. Domestic Equity Investments; and
- E. International Equity Investments.

The Treasurer will establish reasonable guidelines for each Portfolio, specifying (as applicable) limits on asset and asset class exposures, risk constraints and investment return objectives. While the investment parameters offered under the Program are developed by the Treasurer, participants bear the risk of investment results. Individual participants who seek investments materially different from those offered may wish to select an investment alternative outside of the Program.

Section 30 of the State Treasurer Act (15 ILCS 505/30) declares that it is the policy of the Treasurer to promote and encourage the use of businesses owned by or under the control of qualified veterans of the armed forces of the United States, qualified service-disabled veterans, minority persons, women, or persons with a disability ("MWVD Persons") and sets forth the aspirational goal of directing 25% of the total dollar amount of funds under management, purchases of investment securities, and other contracts to businesses owned by or under the control of MWVD Persons. As such, consistent with achieving the foremost investment objectives of the Treasurer set forth herein, the Treasurer will endeavor to identify and evaluate investment managers that are more than 50% owned and/or managed by MWVD Persons.

Pursuant to the Illinois Sustainable Investing Act (30 ILCS 238/1 et seq.), the Treasurer shall prudently integrate sustainability factors into its investment decision-making, investment analysis, portfolio construction, risk management, due diligence and investment ownership in order to maximize anticipated financial returns, minimize projected risk, and more effectively execute its fiduciary duty. As such, consistent with achieving the foremost investment objectives of the Treasurer set forth herein, the Treasurer will prudently exercise investment stewardship and integrate sustainability factors within such a framework predicated on the following:

A. Prudent integration of material sustainability factors, including, but not limited to (1) corporate governance and leadership factors, (2) environmental factors, (3) social capital factors, (4)

human capital factors, and (5) business model and innovation factors, as components of portfolio construction, investment decision-making, investment analysis and due diligence, prospective value proposition, risk management, and investment ownership, given that these tangible and intangible factors may have material and relevant financial impacts;

- B. Recurring evaluation of sustainability factors to ensure the factors are relevant and decisionuseful to the Program and the evolving marketplace;
- C. Attentive oversight of investment holdings to encourage the advancement of sustainability accounting and disclosure through the exercise of proxy voting rights and engagement with entities such as investment funds, investment holdings, portfolio companies, government bodies, and other organizations and move the marketplace toward more prudent, sustainable business practices; and
- D. Consideration of other relevant factors such as legal, regulatory, and reputational risks that enable an optimal risk management framework and supports long-term investment value.

5.0 Investment Objectives

The overall investment program for the Program and, as applicable, the Portfolios provided to the participants shall seek to achieve the following long-term investment objectives:

- A long-term competitive rate of return on investments that is equal to or exceeds a return of the applicable benchmarks shown in Section 7.0 hereof; and
- An investment program flexible enough to meet the needs of participants based upon their age or investment objective and which provides each individual with the ability to invest in a diversified portfolio to meet his or her long-term investment goals.

6.0 Investment Responsibilities

The Treasurer is responsible for the investment policy statement, the direction of investments and administration of the assets of the Program. In order to properly carry out his responsibilities, the Treasurer may rely on one or more contractors to assist in the administration of the Program. The Treasurer will engage and plan to rely on said contractor (the "Manager") for administrative services as well as the contractor's pertinent investment advisor, should they retain one, for certain investment management services. The Treasurer also plans to rely heavily on an external investment consultant for investment advisory services. Among the current responsibilities of the Manager is the implementation of the investment strategy outlined in this Policy and the rebalancing of the Age-Based and Target Portfolios when market movement and/or cash flows cause an asset class to be outside its policy allocation bands. With the Treasurer's approval, the Manager may retain an investment advisor to provide it with portfolio design, due diligence and ongoing monitoring services with respect to the Portfolios and the implementation of the investment strategy outlined in this policy. The Treasurer and the Manager shall meet quarterly to review portfolio performance as compared to the applicable benchmarks and peer group performance.

In managing the investments of the Program and the Portfolios, the Manager agrees that it will act with the skill, prudence, and diligence under the circumstances then prevailing that a prudent person acting in a like capacity and familiar with such matters would use in the conduct of an enterprise of like character and with like objectives. In addition, the Treasurer may engage an independent investment consultant that will:

- Measure investment performance results, evaluate the investment program, and advise the Treasurer as to the performance and continuing appropriateness of each investment manager;
- Recommend modifications to the investment policies, objectives, guidelines, or management structure as appropriate; and
- Promptly inform the Treasurer regarding significant matters pertaining to the investment program.

7.0 Investment Parameters

Contributions will be invested in one or more of the available Portfolios, each composed of a designated mix of investments or an individual investment fund, which is appropriate for the age of the participant or the investment objective of the Portfolio. Each Portfolio may allocate assets among domestic equity, international equity, real estate, fixed-income, and/or short-term investments. The asset allocation of each Portfolio will be established by the Treasurer and managed by the Manager. The Treasurer may adjust the weighting in stocks, bonds, real estate, and cash in each Portfolio and may change the underlying investment funds within the Portfolios consistent with this Policy.

The policy target asset allocations and benchmarks for the underlying investments within the Age-Based and Target Portfolios are shown in the following table. There is a permissible range of plus or minus 10% of the target allocation for each underlying investment fund.

8.0 Plan Options

Age-Based Portfolios						Age of Beneficiary						
Aggressive Option Moderate Option Conservative Option Target Portfolios		0 - 2	3 - 5	6 - 8	9 - 10	11 - 12	13 - 14	15 - 16	17 - 18	19 +		
			0 - 2	3 - 5	6 - 8	9 - 10	11 - 12	13 - 14	15 - 16	17 - 18	19 +	
				0 - 2	3 - 5	6 - 8	9 - 10	11 - 12	13 - 14	15 - 16	17 - 18	19 +
		Fund 100		Fund 80		Fund 60		Fund 40		Fund 20	Fund 10	Fixed Incom
Asset Class	Benchmark											
Domestic Equity	Russell 1000 Value	12.0%	12.0%	11.0%	9.0%	8.0%	7.0%	6.0%	4.0%	3.0%	2.0%	0.0%
	S & P 500 Index	25.0%	22.0%	21.0%	17.0%	15.0%	13.0%	10.0%	8.0%	6.0%	2.0%	0.0%
	Russell 1000 Growth	12.0%	12.0%	11.0%	9.0%	8.0%	7.0%	6.0%	4.0%	3.0%	2.0%	0.0%
	Russell 2000 Value	3.0%	3.0%	2.0%	2.0%	2.0%	2.0%	1.0%	1.0%	1.0%	0.0%	0.0%
	Russell 2000	2.0%	2.0%	2.0%	3.0%	1.0%	1.0%	1.0%	1.0%	0.0%	1.0%	0.0%
	Russell 2000 Growth	3.0%	3.0%	2.0%	2.0%	2.0%	2.0%	1.0%	1.0%	1.0%	0.0%	0.0%
Global Real Estate	FTSE EPRA/NAREIT Global	7.0%	6.0%	5.0%	5.0%	5.0%	3.0%	3.0%	2.0%	2.0%	1.0%	0.0%
	MSCI EAFE	25.0%	21.0%	18.0%	16.0%	13.0%	11.0%	9.0%	6.0%	3.0%	2.0%	0.0%
International Equity	MSCI World ex- U.S. Small Cap	5.0%	4.0%	3.0%	3.0%	2.0%	1.0%	1.0%	1.0%	0.0%	0.0%	0.0%
	MSCI Emerging Markets	6.0%	5.0%	5.0%	4.0%	4.0%	3.0%	2.0%	2.0%	1.0%	0.0%	0.0%
	3-month T-Bills Bloomberg Barclays U.S. Gov't/Credit 1-3yr	0.0%	1.0%	2.0%	4.0%	5.0%	7.0%	8.0%	13.0%	15.0%	13.0%	12.0
Domestic	ML 1-3 yr Treasury	0.0%	1.0%	2.0%	2.0%	4.0%	4.0%	6.0%	9.0%	10.0%	9.0%	8.0%
Fixed Income	Bloomberg Barclays U.S. Aggregate Bond	0.0%	5.0%	10.0%	16.0%	22.0%	29.0%	31.0%	30.0%	30.0%	28.0%	15.0
	Bloomberg Barclays U.S. TIPS	0.0%	2.0%	3.0%	4.0%	4.0%	4.0%	9.0%	13.0%	11.0%	14.0%	15.0
Foreign Bonds	CitiGroup Non-U.S. World Gov't Bond	0.0%	1.0%	3.0%	4.0%	5.0%	6.0%	6.0%	5.0%	5.0%	3.0%	0.09
Money Market	3-month T-Bills	0.0%	0.0%	0.0%	0.0%	0.0%	0.0%	0.0%	0.0%	9.0%	23.0%	50.0

Each underlying investment fund's return objective is to equal or exceed, over a five-year rolling period, the return of the applicable benchmark. Volatility, measured by the standard deviation of quarterly returns over that period, is expected to be similar to the benchmark. Each underlying investment fund is also expected to perform favorably relative to its peer group.

To the extent that the assets of a Portfolio are invested in one or more underlying investment funds approved by the Treasurer having investment objectives consistent with the above-noted asset allocation categories, the above-noted percentage guidelines shall be deemed satisfied. This shall be the case even if such underlying investment fund's underlying assets may not be entirely invested in the asset class in which such underlying investment fund has been placed.

Individual Fund Portfolios

Participants in the Program open their Accounts through registered broker-dealers and other financial advisors. As a result, the Treasurer deems it appropriate to offer individual funds as separate Portfolios in the Program. The Individual Fund Portfolios and underlying investment funds the Treasurer selects will be described in the Program's current Program Disclosure Statement and may include the following asset classes:

Asset Class	Benchmark						
Money Market	3 Month T-Bill						
Ultra Short Bond	Bloomberg Barclays U.S. Gov't/Credit 1-3yr Index						
Low Duration	ML 1-3 Treasury Index						
Corporate Bond	Bloomberg Barclays U.S. Credit Index						
Intermediate Bond	Bloomberg Barclays U.S. Aggregate Bond Index						
Foreign Bonds	Citigroup Non-U.S. World Government Bond Index						
U.S. TIPS	Bloomberg Barclays U.S. TIPS Index						
Balanced	Bloomberg Barclays U.S. Aggregate Bond Index; S&P 500; MSCI EAFE						
Large Cap Value	Russell 3000 Value Index, Russell 1000 Value Index						
Large Cap Growth	Russell 1000 Growth Index						
Large Cap Blend	Russell 1000 Index, S&P 500						
Mid-Cap Value	Russell 2500 Value Index						
Mid-Cap Growth	Russell Mid-Cap Growth Index						
Mid-Cap Blend	Wilshire 4500 Index						
Small-Cap Value	Russell 2000 Value Index						
Small-Cap Growth	Russell 2000 Growth Index						
Small-Cap Blend	Russell 2000 Index						
Foreign Stock	MSCI EAFE, MSCI World ex U.S. Small Cap, and MSCI Emerging Markets						
Socially Responsible	S&P 500						
Real Estate	DJ Wilshire Real Estate Securities						

9.0 Female- and Minority-Owned Portfolios

The Program has included the Woman- and Minority-Owned Portfolios for participants who would like to have a more diverse set of investment options. The woman- and minority-owned underlying investment funds utilized in the program were screened on the following initial criteria: (1) firms with at least 50% female and/or racial minority ownership or (2) funds that have a woman and/or racial minority investment manager that makes the portfolio management decisions (i.e., a minority-owned subadvisor), and(3) funds that delivered above median returns over a 3-year and/or 5-year time period. The woman- and minority-owned options provided in the program include relatively high scoring woman- and minority-owned investment managers representing a diverse set of asset classes.

Contributions will be invested in one or more of the available Portfolios, each composed of an individual investment fund, which is appropriate for the investment objective of the Portfolio. The Treasurer may change the underlying investment funds within specially designated portfolios, such as the woman-and minority-owned portfolios, consistent with this Policy.

The Treasurer may also add additional portfolios – for example, a veteran- or disabled-owned and/or managed portfolio – as new viable options become available.

1.0 Purpose

This document sets forth the investment policy ("Policy") for the Illinois Growth and Innovation Fund ("ILGIF") of the Office of the Illinois State Treasurer ("Treasurer's Office").

The purpose of the Policy is to ensure that the Treasurer's Office, the ILGIF Advisory Council ("Advisory Council"), as well as any contractors the Treasurer's Office retains to provide services related to ILGIF, take prudent, measured, effective actions while supporting ILGIF. Specifically, this Policy addresses the following key areas:

- a) The investment objectives and underlying investment strategy of ILGIF;
- b) General parameters for the investment of assets in ILGIF;
- c) The roles and responsibilities of the Treasurer's Office and any contractors retained that provide services related to ILGIF; and
- d) The processes for the performance evaluation of contractors who provide investment, administrative, advisory, and/or reporting services to the Treasurer's Office for ILGIF.

This Policy is designed to allow for sufficient flexibility in the management oversight process to take advantage of investment opportunities as they arise, while setting forth reasonable parameters to ensure prudence and care in the execution of ILGIF.

The Treasurer's Office establishes and executes this Policy in accordance with applicable local, State, and federal laws.

2.0 Establishment And Authority Of Entity

In August of 2002, the Illinois General Assembly passed the Technology Development Act, 30 ILCS 265/1 et seq. (the "Act"), allowing the Treasurer's Office to segregate up to 1% of the investment portfolio to invest in Illinois venture capital firms with a goal of investing in technology-enabled businesses seeking to locate, expand, or remain in Illinois. The Act established the Technology Development Account, which serves to support Illinois technology-enabled businesses, generate acceptable returns for the State of Illinois, and strengthen Illinois' science, technology, agricultural, financial, and business communities.

In July 2011, the Act was amended to establish a second Technology Development Account. 30 ILCS 265/11 which for the purposes of this Policy and programmatic operations, shall be referred to as ILGIF. The 2011 legislation authorizes the Treasurer's Office to segregate an additional portion of the investment portfolio to help attract, assist, and retain quality technology-enabled businesses in Illinois. An August 2018 amendment to the Act allows the Treasurer's Office to segregate a portion of the Treasurer's investment portfolio, not to exceed 5% of the portfolio, in ILGIF. Assets in ILGIF may be invested by the Treasurer's Office to provide venture capital to technology-enabled businesses, including co-investments, seeking to locate, expand, or remain in Illinois by placing money with Illinois venture capital firms for investment in technology-enabled businesses.

3.0 Definitions

- a) **"Illinois venture capital firm"** means an entity that:
 - 1. has a majority of its employees in Illinois or that has at least one managing partner or principal domiciled in Illinois, and that provides equity financing for starting up or expanding a company, or related purposes such as financing for seed capital, research and development, introduction of a product or process into the marketplace, or similar needs requiring risk capital. This includes, but is not limited to, investment funds or fund managers classified as venture capital, mezzanine, buyout, or growth; or
 - 2. that has a "track record" of identifying, evaluating, and investing in Illinois companies and that provides equity financing for starting up or expanding a company, or related purposes such as financing for seed capital, research and development, introduction of a product or process into the marketplace, or similar needs requiring risk capital.
- b) "Track record" means having made, on average, at least one (1) investment in an Illinois company in each of its funds if the Illinois venture capital firm has multiple funds, or at least two (2) investments in Illinois companies if the Illinois venture capital firm has only one fund. The Treasurer's Office is authorized to invest up to 15% of ILGIF assets in venture capital firms headquartered outside of Illinois, but with a "track record" of investing in Illinois companies.
- c) **"Venture capital"** means equity financing that is provided for starting up, expanding, or relocating a company, or related purposes such as financing for seed capital, research and development, introduction of a product or process into the marketplace, or similar needs requiring risk capital. This includes, but is not limited to, financing classified as venture capital, mezzanine, buyout, or growth.
- d) **"Technology businesses"** means a company that has as its principal function the providing of services including computer, information transfer, communication, distribution, processing, administrative, laboratory, experimental, developmental, technical, or testing services; manufacture of goods or materials; the processing of goods or materials by physical or chemical change; computer related activities; robotics, biological or pharmaceutical, industrial activities; or technology-oriented or emerging industrial activity.
- e) **"Illinois companies"** are companies that are headquartered or that otherwise have a significant presence in the State of Illinois at the time of initial or follow-on investment.
- f) **"Significant presence"** means at least one (1) physical office and one (1) full-time employee within the geographic borders of Illinois. A "physical office" may include a professional workplace, a co-working location, or a home office.

4.0 Investment Objectives

ILGIF has three primary objectives: (i) investment performance; (ii) developing technology-enabled companies in Illinois; and (iii) fostering a more diverse and inclusive manager and entrepreneurial community in Illinois. The Treasurer's Office also maintains a number of underlying objectives for the investment of monies from ILGIF in accordance with the Act, including the following:

a) **Performance –** ILGIF will endeavor to make investments in Illinois venture capital firms in order to attract, assist, and retain quality technology-enabled businesses in Illinois. It is expected that the returns generated by ILGIF will be sufficient to compensate the Treasurer's Office for the long-term and illiquid commitments associated with these investments.

Recognizing the long-term nature of these investments, this relative performance will be measured over a period of multiple market cycles. As a result, the Treasurer's Office has adopted a long-term total return strategy for ILGIF investments. As such, ILGIF assets will be managed on a total return basis. While the Treasurer's Office recognizes the importance of the preservation of capital, it also adheres to the principle that varying degrees of investment risk are generally remunerated with compensating returns in the long term.

To evaluate performance, the Treasurer's Office will use a target Internal Rate of Return ("IRR") and portfolio benchmarking. The goal will be to create and utilize a customized benchmark that incorporates benchmark data from the Cambridge All Private Equity ("PE") benchmark service and Preqin. As ILGIF's asset mix becomes apparent during the commitment period, a review shall be conducted to assess whether use of a blended benchmark is more appropriate for performance measurement purposes. Furthermore, the Investment Advisor shall perform and report benchmark comparisons against pertinent public market equivalents ("PMEs").

- b) Diversification In order to achieve ILGIF investment objectives, investments shall be diversified so as to minimize the risk of loss. A long-term focus on investment results, as well as prudent diversification and active oversight, will be the primary risk control mechanisms. Diversification shall chiefly be considered along the following lines: (1) strategy; (2) industry sector; (3) size of investment; (4) investment stage; (5) vintage year; (6) geographic location; (7) fund managers; (8) underlying portfolio companies; and (9) business model.
- c) **Strategy Classifications** ILGIF investments may be classified by strategy, including, but not limited to the following:
 - 1. Venture Capital;
 - 2. Private Credit Mezzanine, Senior Credit, Distressed;
 - 3. Buyout Acquisition; and
 - 4. Growth.
- d) **Small Business Investment Companies –** There is a goal to invest monies in qualified fund managers that participate in the U.S. Small Business Administration's ("SBA") Small Business Investment Companies ("SBIC") Program (15 U.S.C.. 14B), because of the SBA's commitment of up to \$2 of debt for every \$1 an SBIC raises from investors, subject to a cap of \$150 million.
- e) **Cost-Efficiency and Fee Transparency** The Treasurer's Office, the Advisory Council, and its contractors shall seek to minimize any fees or costs that diminish from the total assets or value of ILGIF. Furthermore, the Treasurer's Office and its contractors shall strive to achieve full transparency by delineating fees and expenses.
- f) Encouraging Additional Investments and Investor Focus in Illinois Technology-Enabled Businesses – The Treasurer's Office, the Advisory Council, and any contractors servicing ILGIF shall encourage the investment and philanthropic community to explore and monitor investment opportunities in Illinois technology-enabled businesses in tandem with the Treasurer's Office. This may include hosting investor forums, facilitating meetings between investors and the Treasurer's Office, or various other efforts.

g) Diversity among Fund Managers – Section 30 of the State Treasurer Act declares that it is the policy of the Treasurer's Office to promote and encourage the use of businesses owned by or under the control of qualified veterans of the armed forces of the United States, qualified service-disabled veterans, minority persons, women, or persons with a disability ("MWVD Persons") and sets forth the aspirational goal of directing 25% of the total dollar amount of funds under management, purchases of investment securities, and other contracts to businesses owned by or under the control of MWVD Persons.

To the greatest extent feasible within the bounds of financial prudence, it shall be the policy of the Treasurer's Office, the Advisory Council, and any contractors servicing ILGIF to identify, recruit, and recommend fund managers, and to remove any barriers to the full participation of fund managers, that are more than 50% owned by or under the control of qualified veterans of the armed forces of the United States, qualified service-disabled veterans, minority persons, women, or persons with a disability.

The terms "minority person", "woman", "person with a disability", "minority-owned business", "women-owned business", "business owned by a person with a disability" and "control", have the meanings provided in Section 1 of the Business Enterprise for Minorities, Women, and Persons with Disabilities Act (30 ILCS 575). The terms "veteran", "qualified veteran-owned small business", "qualified service-disabled veteran-owned small business", "qualified service-disabled veteran", have the meanings provided in Article 1 of the Illinois Procurement Code (30 ILCS 500).

- h) **Diversity among Portfolio Companies** The Treasurer's Office, the Advisory Council, and any contractors servicing ILGIF shall seek to identify, recruit, and recommend fund managers that have demonstrated experience and/or an express ability to invest in (a) portfolio companies that are more than 50% owned and/or managed by minorities, women, military veterans, or persons with a disability, and/or (b) portfolio companies geographically located in diverse communities or low-to-moderate income ("LMI") communities. A company is in an LMI area if it has an office in a census tract deemed "underserved," with 20% or more of the population beneath the poverty line or earning a median family income of 80% or less than the metropolitan area's median family income (per the standards of the Federal Financial Institutions Examination Council).
- i) **Green Technology Investments** Within the stated investment objectives of this Policy, the Treasurer's Office, the Advisory Council, and any contractors servicing ILGIF shall seek to identify, recruit, and recommend fund managers that have demonstrated experience and/ or an express ability to invest in "green technology" businesses located in Illinois. "Green technology" means technology that (a) promotes clean energy, renewable energy, or energy efficiency; (b) reduces greenhouse gases or carbon emissions; or (c) involves the invention, design, and application of chemical products and processes to eliminate the use and generation of hazardous substances.
- j) **Opportunity Zone Investments** The Treasurer's Office, the Advisory Council, and any contractors servicing ILGIF shall seek to identify, recruit, and recommend qualified fund managers that invest in designated Opportunity Zones through Opportunity Zone Funds offered through the federal Tax Cuts and Job Act signed into law on December 22, 2017. An "Opportunity Fund" is any investment vehicle organized as a partnership to invest in opportunity zones that holds at least 90% of its assets in opportunity zone assets.
- k) **Sustainability Factors** Pursuant to the Illinois Sustainable Investing Act (30 ILCS 238), the Treasurer's Office shall prudently integrate sustainability factors into its investment decision-

making, investment analysis, portfolio construction, risk management, due diligence and investment ownership in order to maximize anticipated financial returns, minimize projected risk, and more effectively execute its duties.

Thus, consistent with achieving the investment objectives set forth herein, the Treasurer's Office, the Investment Advisor, the Advisory Council, and any other contractors servicing ILGIF have a responsibility to recognize, evaluate, and integrate sustainability risk factors that may have a material and relevant financial impact on the safety and/or performance of ILGIF investments.

The sustainability analysis adds an additional layer of rigor to the fundamental analytical approach and can be used to evaluate past performance and for future planning and decision-making. As a complement to financial accounting, it provides a more complete view of an investment fund or portfolio company's performance on material factors likely to impact its long-term value.

Sustainability factors may include, but are not limited to, the following:

- (1) **Corporate governance and leadership factors,** such as the independence of boards and auditors, the expertise and competence of corporate boards and executives, systemic risk management practices, executive compensation structures, transparency and reporting, leadership diversity, regulatory and legal compliance, shareholder rights, and ethical conduct.
- (2) *Environmental factors* that may have an adverse or positive financial impact on investment performance, such as greenhouse gas emissions, air quality, energy management, water and wastewater management, waste and hazardous materials management, and ecological impacts.
- (3) **Social capital factors** that impact relationships with key outside parties, such as customers, local communities, the public, and the government, which may impact investment performance. Social capital factors include human rights, customer welfare, customer privacy, data security, access and affordability, selling practices and product labeling, community reinvestment, and community relations.
- (4) *Human capital factors* that recognize that the workforce is an important asset to delivering long-term value, including factors such as labor practices, responsible contractor and responsible bidder policies, employee health and safety, employee engagement, diversity and inclusion, and incentives and compensation.
- (5) **Business model and innovation factors** that reflect an ability to plan and forecast opportunities and risks, and whether a company can create long-term shareholder value, including factors such as supply chain management, materials sourcing and efficiency, business model resilience, product design, and life cycle management, and physical impacts of climate change.

Sustainability factors may be analyzed in a variety of ways, including, but not limited to: (1) direct financial impacts and risks; (2) legal, regulatory, and policy impacts and risks; (3) against industry norms, best practices, and competitive drivers; and (4) stakeholder engagement.

Sustainability factors shall be implemented within a framework predicated on the following:

1. Prudent integration of material sustainability factors as components of portfolio construction, investment decision-making, investment analysis and due diligence,

prospective value proposition, risk management, and investment ownership given that these tangible and intangible factors may have material and substantive financial impacts as well as non-financial impacts;

- 2. Recurring evaluation of sustainability factors to ensure the factors are relevant to ILGIF and the evolving marketplace;
- 3. Attentive oversight of investment holdings to encourage the advancement of sustainability accounting and disclosure through engagement with entities, such as investment funds, investment holdings, portfolio companies, government bodies, and other organizations, and move the marketplace toward more prudent sustainability investment practices; and
- 4. Consideration of other relevant factors such as legal, regulatory, and reputational risks that enable an optimal risk management framework and supports long-term investment value.

5.0 Investment Parameters

- a) Commitment Amount No more than 5% of the balance of the State investment portfolio, which shall be calculated as: (1) the balance at the inception of the State's fiscal year; or (2) the average balance in the immediately preceding 5 fiscal years, whichever number is greater ("TDA IIa account balance"), shall be invested in ILGIF.
- b) Re-Investment of Distributions Distributions from ILGIF may be re-invested into ILGIF by the Treasurer's Office without being counted against the 5% cap on monies invested in ILGIF. The re-investment does not need to occur in the same fund.
- c) **Fund-of-Funds Approach –** ILGIF investments shall be spread across multiple venture capital firms based in Illinois and/or venture capital firms with a track record of investing in Illinois companies.
- d) **85% in Illinois Venture Capital Firms –** At least 85% of ILGIF assets shall be invested in Illinois venture capital firms. The Treasurer's Office is authorized to invest up to 15% of ILGIF in venture capital firms headquartered outside of Illinois, but with a track record of investing in Illinois companies.
- e) **Cap on the Amount Invested in Individual Funds –** No more than 15% of the total TDA IIa account balance shall be invested in any individual fund.
- f) 2x Investment from Venture Capital Fund Managers in Illinois Companies Any fund in which the Treasurer's Office places money under ILGIF shall invest a minimum of twice the aggregate amount of investable capital that is received from the Treasurer's Office in Illinois companies during the life of the fund. Investable capital is calculated as committed capital, as defined in the firm's applicable fund's governing documents, less related estimated fees and expenses to be incurred during the life of the fund. For instance, if the Treasurer's Office invests \$5 million in an ILGIF recipient fund, the recipient fund must invest at least \$10 million in Illinois companies over the life of the fund.
 - 1. Non-Compliance If, as of the earlier to occur of (a) the fourth year of the investment period of any ILGIF recipient fund or (b) when that ILGIF recipient fund has drawn more than 60% of the investable capital of all limited partners, an ILGIF recipient fund has failed to invest the minimum amount required in Illinois companies, then the Treasurer's Office shall provide written notice to the manager of that fund, seeking compliance with the

minimum amount requirement. If, after 180 days of receipt of notice, the ILGIF recipient fund has still failed to invest the minimum amount required in Illinois companies, then the Treasurer's Office may elect, in writing, to terminate any further commitment to make capital contributions to that fund.

- h) **Underlying Funds** The following investment considerations apply to all underlying as well as prospective recipient funds:
 - 1. Utilize reputable service providers in their administration of their legal, accounting, technology, and other various needs;
 - 2. Provide audited financials within 150 days of fiscal year-end; and
 - 3. Demonstrate a commitment to diversity, both amongst their staff and their portfolio companies.
- i) **Minimum Fund Size** ILGIF investments shall have a minimum fund size of \$5 million, although, the Treasurer's Office reserves the ability to grant exceptions to funds that are below the \$5 million fund size minimum based on the fund's ability to significantly exceed one or more of the investment objectives set forth in Section 4.0, above.
- j) Co-Investments The Act authorizes the Treasurer's Office to invest in co-investments. This Policy authorizes the use of co-investments, or a minority investment in a tech-enabled company made by investors alongside an Illinois venture capital firm in accordance therewith. Co-investments shall sought to be made on the same or better terms and conditions as provided to the partnership.

Co-investments can only be made in investments that have received investments or commitments from an investor that the Treasurer's Office has determined is a recognized, proven, uninvolved third-party lead investor who sets the terms and conditions and provides at least twice (2x) the amount of investment capital as ILGIF.

The maximum amount of each commitment shall not exceed the greater of 5% of the TDA IIa account balance or \$35 million per fund and will also not exceed the greater of 10% of the TDA IIa account balance or \$70 million per a single parent company. The Investment Advisor, in conjunction with the External Investment Consultant, will review and provide a concrete recommendation for each co-investment opportunity. Due diligence, reporting, and all other responsibilities shall be consistent, appropriate, and abide by the requirements set forth for ILGIF investments in this Policy.

Co-investments are limited to investing in Illinois (the business activities of the co-investment must be primarily in the State of Illinois). Co-investments may take the form of equity, convertible preferred equity, or a comparable instrument which provides an equity-type of return. Funds in the co-investment fund shall be accounted for separate and apart from other fund investments.

6.0 Investment Roles And Responsibilities

a) Treasurer's Office

The Treasurer's Office exercises authority and control over the management of ILGIF by setting policy and procedures which the staff of the Treasurer's Office executes either internally or through the use of contractors.

Key roles and responsibilities include, but are not limited to:

- 1. **Investment Policy** The Treasurer's Office is responsible for this Policy and shall review this Policy at least annually to ensure accuracy and continued relevance.
- 2. **Oversight –** The Treasurer's Office is responsible for the direction of investments and administration of the assets of ILGIF.
- 3. **Contractors –** In order to properly carry out its responsibilities, the Treasurer's Office may use one or more contractors to assist in the administration of ILGIF.
- 4. **Performance and Fee Monitoring –** The Treasurer's Office will review the investment performance of each ILGIF recipient fund, as well as the fees, on a quarterly basis.
- 5. **Due Diligence –** The Treasurer's Office will monitor investments and participate in operational due diligence activities in coordination with the contractors retained to assist in the administration of ILGIF.
- 6. **Accounting –** ILGIF assets must be kept and accounted for separately from moneys in the Treasurer's Office. The Treasurer's Office will execute investment valuation procedures in compliance with Statement No. 72, Fair Value Measurement and Application, February 2015 of the Governmental Accounting Standards Board of the Financial Accounting Foundation, evaluating available inputs for investments to determine the input level most applicable.

The Treasurer's Office maintains an Investment Policy Committee that is chaired by the Treasurer and includes the following members of the Treasurer's staff: Deputy Treasurer & Chief Investment Officer, Chief of Staff, Chief Financial Products Officer, Chief Legislative and Policy Officer, General Counsel, Director of State Investments and Banking, Director of Investment Analysis and Due Diligence, Director of Fiscal Operations, Director of IPTIP Investments, Director of ePAY and The Illinois Funds, the Portfolio Investments & Cash Management Officer, and anyone else deemed appropriate by the Treasurer. The Investment Policy Committee will perform oversight and advisory duties on behalf of the Treasurer's Office to support ILGIF, including, but not limited to:

- 1. Monitoring and providing insight into the construction and overall strategy of the investment portfolio;
- 2. Reviewing and providing insight into the investment policies, objectives, parameters, responsibilities, benchmarks, or management structure as appropriate;
- 3. Monitoring investment performance results and associated costs/fees on a quarterly basis;
- 4. Providing guidance and feedback regarding the suitability of prospective investment funds that are recommended for receipt of ILGIF monies;
- 5. Monitoring and evaluating the performance and continuing appropriateness of each fund manager;
- 6. Assisting in the evaluation of the Investment Advisor, External Investment Consultant, and any other external parties hired to service ILGIF; and

7. Providing general commentary, perspective, and insights regarding market conditions in the venture capital and entrepreneurial community.

b) Investment Advisor

Should the Treasurer's Office decide to rely on an Investment Advisor to provide investment, administrative, and reporting services, chief responsibilities of such contractor shall include, but not be limited to:

- 1. **Implementation of Investment Strategy** The Investment Advisor shall implement, at the direction of the Treasurer, the investment strategy and portfolio allocation in accordance with this Policy.
- 2. Evaluation of Recipient Funds The Investment Advisor may advise and provide fund evaluations to the Treasurer's Office, taking into consideration the investment policy and objectives set forth in this Policy. This may include the screening of venture capital and private equity firms and their associated investment funds, including the screening of qualified fund managers that participate in the SBIC program. In addition, as outlined in Section 4.0 of this Policy, the Investment Advisor shall seek to identify, recruit, and recommended (a) qualified fund managers that are more than 50% owned and/or managed by minorities, women, military veterans, or persons with a disability, (b) gualified fund managers that have demonstrated experience and/or an express ability to invest in portfolio companies that are more than 50% owned and/or managed by minorities, women, military veterans, or persons with a disability or portfolio companies geographically located in diverse communities or LMI communities, (c) qualified fund managers that have demonstrated experience and/or an express ability to invest in "green technology" businesses located in Illinois, and (d) qualified fund managers that integrate sustainability factors into investment analysis, portfolio construction, and due diligence.

While the Investment Advisor will have the responsibility to seek, recruit, screen, evaluate, and recommend funds or venture capital firms for investment through ILGIF, the Treasurer's Office reserves the right to reject recommendations to funds or venture capital firms.

- Due Diligence The Investment Advisor is responsible for fund manager due diligence, which includes, but is not limited to, research, financial analysis, and legal, accounting, and background investigations of fund managers. The Investment Advisor will undergo due diligence activities in coordination with the Treasurer's Office and the External Investment Consultant.
- 4. **Fund Monitoring –** The Investment Advisor is responsible for monitoring the performance of ILGIF recipient funds, tracking the diversification of investments and the amounts invested by recipient funds, and reconciling all reporting and accounting requirements of portfolio companies and recipient funds.
- 5. **Benchmarking** The Investment Advisor is responsible for establishing applicable investment benchmarks (including public market equivalents), measuring the performance of recipient funds against set benchmarks, and reviewing benchmarks.
- 6. **Reporting –** The Investment Advisor is responsible for administering all pertinent reporting and recordkeeping duties of this Policy and the Act.

- 7. **Quarterly Meetings** The Treasurer's Office and the Investment Advisor shall meet at least quarterly to review fund performance as compared to applicable benchmarks and peer group performance.
- 8. **Annual Report –** The Investment Advisor will prepare and provide the Treasurer's Office with an annual report that (a) contains a summary of recipient fund performance, (b) outlines the impact on Illinois companies and the Illinois economy, (c) delineates percentages and amounts of investment options/returns, and (d) notes other pertinent reporting information that illustrates ILGIF impact and pertinent developments.
- Communication and Liaison Duties The Investment Advisor shall create and distribute program information to existing and prospective venture capital funds and portfolio companies.
- 10. Encouraging Additional Investments and Investor Focus in Illinois Technology-Enabled Businesses – The Investment Advisor, working independently as well as in active collaboration with the Treasurer's Office, shall make a concerted effort to encourage the investment and philanthropic community to explore and monitor investment opportunities in Illinois technology-enabled businesses in tandem with the Treasurer's Office. This may include hosting investor forums, facilitating meetings between investors and the Treasurer's Office, or various other efforts.
- 11. **General Resource** The Investment Advisor will serve as a general resource to the Treasurer's Office and its consultants for information, guidance, and training regarding investment, reporting, fund vetting and management, portfolio company valuation, and marketing strategies.
- 12. Other duties as assigned by the Treasurer's Office In managing the investments of ILGIF and recipients' funds, the Investment Advisor shall act with the skill, prudence, and diligence under the circumstances then prevailing that a prudent person acting in a like capacity and familiar with such matters would use in the conduct of an enterprise of like character and with like objectives. Responsibilities are subject to contractual terms agreed upon between the Treasurer's Office and the Investment Advisor.

c) External Investment Consultant

The Treasurer's Office may engage an External Investment Consultant that will perform a number of advisory and reporting duties to support ILGIF, including, but not limited to the following:

- 1. Measuring investment performance results and associated costs/fees on a quarterly basis (at a minimum), evaluating the investment program, and advising the Treasurer's Office as to the performance and continuing appropriateness of each investment manager;
- 2. Participating in quarterly due diligence meetings with the Treasurer's Office;
- 3. Recommending modifications to the investment policies, objectives, parameters, responsibilities, benchmarks, or management structure as appropriate;
- 4. Assisting in the selection and evaluation of the Investment Advisor, including providing guidance in identifying and negotiating an acceptable fee structure;

- 5. Assisting in the identification, selection, and evaluation of recipient funds and venture capital firms, applying a specific focus to identify funds and venture capital firms with a significant presence in Illinois and/or an ownership and/or management status regarding minority, woman, veteran, or disabled status; and
- 6. Promptly informing the Treasurer's Office about significant matters pertaining to ILGIF.

d) ILGIF Advisory Council

There is hereby established the ILGIF Advisory Council ("Advisory Council"), which shall consist of individuals that possess knowledge and expertise in the venture capital and private equity industry. The Treasurer shall serve as an ex officio member of the Advisory Council and may appoint additional designees from his office to serve on the Advisory Council on a temporary basis. All members of the Advisory Council shall serve at the pleasure of the Treasurer.

The Advisory Council will perform a number of consultative and outreach duties to support ILGIF, including, but not limited to:

- 1. **Identification of Potential Fund Managers –** The Advisory Council will assist in identifying and recruiting suitable fund managers for vetting, due diligence and review by the Investment Advisor;
- Review of Fund Recommendations The Advisory Council will provide insight and perspective to the Treasurer's Office regarding the funds that the Treasurer's Office has invested in;
- 3. **Portfolio Construction and Strategy –** The Advisory Council will provide feedback into the construction and overall strategy of the investment portfolio;
- 4. **Investment Performance and Market Conditions –** The Advisory Council will provide general commentary, perspective, and insights to the Treasurer's Office in regard to the aggregate investment performance of ILGIF and market conditions in the venture capital and entrepreneurial community; and
- Outreach and Civic Engagement The Advisory Council will serve as a general resource to the entrepreneurial, venture capital, and technology-enabled business community, actively collaborating with the Treasurer's Office and the Investment Advisor to provide stakeholders and members of the public with information on the purpose, operation, and impact of ILGIF.

Advisory Council members shall administer the affairs of the Advisory Council in good faith and will comply with all applicable laws, rules, agreements and policies pursuant to membership. This obligation includes but is not limited to any confidentiality agreements signed by ILGIF Advisory Council members.

Advisory Council members shall use their best efforts to avoid any actual or perceived conflict of interest as related to any recommendations or input provided to the Treasurer's Office and its staff.

For all purposes, including compliance with the Open Meetings Act, 5 ILCS 120/1 et seq., five (5) members of the Advisory Council shall constitute a quorum.

7.0 Reporting Requirements

In accordance with the Act, the Treasurer's Office is required to obtain reports with information from all ILGIF recipient funds on all investments. In order to fulfill these duties, the Investment Advisor shall track, aggregate, and report specific data and information to the Treasurer's Office on a quarterly or annual basis, as determined by the Treasurer for all ILGIF investments. Not only is this intended to ensure compliance with pertinent statutes, but it will enable the Treasurer's Office and the State of Illinois to obtain a more precise, comprehensive read on the outcomes and impact of ILGIF. Key reporting components include, but are not limited to the following:

- a) The aggregate amount of capital that is invested in Illinois companies by ILGIF recipient funds during the life of the recipient fund (placed side-by-side with the amount of capital that is invested in the recipient fund from ILGIF to ensure the fund is meeting the 2x requirement by the sooner of four years, or when the fund has drawn more than 60% of the capital of all limited partners);
- b) The names of portfolio companies within recipient funds;
- c) The addresses of portfolio companies within recipient funds;
- d) The date of the initial and any follow-on investments;
- e) The cost of the investment, including all pertinent fees;
- f) The current fair market value of the investment;
- g) For Illinois companies within recipient funds, the number of Illinois employees on the investment date;
- h) For Illinois companies within recipient funds, the current number of Illinois employees;
- i) The annual revenue generated by portfolio companies within recipient funds;
- j) The annual State taxes paid by participating funds and portfolio companies; and
- k) The ownership and/or management status of recipient funds and portfolio companies with regard to minority, women, veteran, or disabled status.

The Investment Advisor will be required to ensure standardization of reporting across all recipient funds.

In order to maintain sound accounting and financial reporting processes in accordance with generally accepted accounting principles, ILGIF investments and disclosures must be tracked and reported at fair market value.

The Treasurer's Office shall execute ILGIF investment valuation procedures in compliance with GASB Statement 72, completing and maintaining pertinent input level review documents.

The Investment Advisor shall provide quarterly reports to the Treasurer's Office no later than onehundred-and-twenty (120) days of the final day in the pertinent quarter.

The Investment Advisor shall provide fiscal year-end reports to the Treasurer's Office no later than onehundred-and-fifty (150) days of the final day in the pertinent year. If feasible, the Investment Advisor shall provide an audited financial report covering all of the investments in ILGIF to the Treasurer's Office annually.

Quarterly and annual financial statements from recipient funds shall follow Financial Accounting Standards Board (FASB) topics 820 and 946.

The Treasurer's Office supports and has adopted the fee reporting template established by the Institutional Limited Partners Association into its reporting efforts.

Any written information prepared, owned, used or retained by the Treasurer with respect to an ILGIF Recipient Fund may be subject to disclosure pursuant to the Illinois Freedom of Information Act, 5 ILCS 140/1 et seq.

8.0 Best Practices

The Treasurer's Office seeks transparency, good governance practices, and alignment of interests when investing ILGIF funds. Although the Treasurer's Office will examine any and all fund terms on a case-by-case basis, the principles set forth in this section provide a general framework for discussing prospective fund partnership investments and are designed to improve the long-term benefits of the program. These principles are intended to promote thought-leadership, consistency, and equity in the development of partnership agreements and in the management of funds by aligning the interests of general partners with limited partners, improving fund governance, and increasing the transparency of fees. As such, best practices for consideration may include, but not be limited to the following:

- a) **Carried Interest:** There should be a strong alignment of interest between the General Partner ("GP") and Limited Partners ("LPs") such that carried interest should be the primary motivator for investment success and profit creation for the GP. ILGIF believes that the GP should be entitled to market-based carried interest after the return of contributed capital, including management fees and fund-level expenses. Preferred returns (net of profits) are an appropriate mechanism to ensure GPs are seeking to drive above market investment returns before generating carried interest.
- b) **Management Fees:** Management fees should be market-based and reflect the fund size, team size, and operation needs of a specific manager. Budget-based fees are a preferred mechanism of ensuring a strong alignment of interest between GP and LP and that carried interest is the primary means of profit generation for the GP.

Management fees should follow the J-curve of a private equity fund and step down gradually over time as successor fund(s) are formed. Management fees should be inside the fund.

- c) **Expenses:** Placement agent fees and insurance expenses should be borne solely by the GP. Transaction fees and other fees (e.g., monitoring, directors' fees, advisory fees, etc.) should be offset 100% against management fees to ensure an alignment of interest between GP and LPs.
- d) **General Partner Commitment:** The GP should have a substantial equity interest in the fund to maintain a strong alignment of interest with the limited partners, and a high percentage of the amount should be in cash as opposed to being contributed through the waiver of management fees.
- e) **Standard for Multiple Product Firms:** Key-persons should devote substantially all their business time to the fund and its parallel vehicles. No GP or any principal may close or act as GP for a fund with substantially equivalent investment objectives and policies until after

the investment period ends, or the fund is invested, expended, committed, or reserved for investments and expenses. The GP should not invest in opportunities that are appropriate for the fund through other investment vehicles unless such investment is made on a pro-rata basis under pre-disclosed co-investment agreements established prior to the close of the fund.

9.0 Exceptions To This Policy

The Treasurer's Office may permit exceptions to this Policy. Such exceptions shall be reviewed to ensure activities remain relevant and appropriate with the intent of the Act, this Policy, and prudent investment standards.

10.0 Policy Review

The Treasurer's Office shall review this Policy at least once every year to ensure that it remains relevant and appropriate.

Appendix A:

As of the date of approval of this Policy, the following firms have been retained and authorized:

Investment Advisor: 50 South Capital

Outside Legal Counsel:

Schiff Hardin, LLP Neal, Gerber, and Eisenberg, LLP

Law firm and other subcontractors providing services valued at \$50,000 or more will be required to receive approval from the Treasurer's Chief Procurement Officer.

National ABLE Alliance Investment Policy Statement

1.0 Statement of Purpose

The purpose of this Investment Policy Statement (the "Policy") is to assist contractors retained by the National Achieving a Better Life Experience ("ABLE") Alliance (the "Consortium") to provide services related to the management of the ABLE account assets of the owners and beneficiaries of an ABLE account ("Account Owners"), within the Consortium and to assist the Consortium in evaluating the performance of such contractors by:

- Describing the Consortium's investment philosophy and objectives;
- Providing general guidelines for the investment of assets;
- Describing the roles and responsibilities of employees or contractors and the process of evaluating the performance of employees or contractors that provide investment management services to the Consortium; and
- Specifying the roles and responsibilities of the Consortium and any contractors that provide investment management services to the Consortium.

The Consortium oversees the management and operations of the National ABLE Alliance Program ("Program").

This is the official Policy of the Consortium, and deviation from this Policy is not permitted without prior approval from the Consortium.

If a member state is restricted from participating or abiding by any portion of the Policy due to applicable individual state law, the member state is responsible for adding, and updating its addendum to the Policy (Exhibit E). The addendum shall include a reference to the applicable state law in conjunction with the section of the Policy that is restricted. Each member state is responsible for ensuring that abiding by any portion of the Policy is not restricted or prohibited within its individual state statutes.

2.0 Establishment And Authority Of Consortium

The federal 2014 Stephen Beck, Jr. Achieving a Better Life Experience Act (ABLE Act) authorized states to pass enabling legislation to offer tax-favored ABLE plans to people with disabilities. The Consortium was established by an Interstate Agreement dated January 15, 2016 and amended thereafter, to allow its member states to work together to achieve efficiencies and economies of scale by adopting common ABLE Program (Program) elements through a single program manager, and to oversee the efficient and effective implementation and maintenance of the Program.

ABLE accounts encourage and assist individuals and families in saving private funds for the purpose of supporting persons with disabilities in endeavors to maintain health, independence, and quality of life. ABLE accounts provide secure funding for disability-related expenses for Account Owners that will supplement, but not supplant, benefits provided through private insurance, federal and State medical and disability insurance, the Account Owner's employment, and other sources.

3.0 Investment Philosophy

The Consortium has adopted the goal of providing a broad array of investment options to meet the needs of a diverse set of Account Owners. Account Owner time horizons and risk tolerances vary, so a diverse set of Allocation Driven Portfolios ("Portfolios") ranging from conservative to aggressive is

appropriate. In order to achieve the Consortium's investment objectives, Portfolios shall be diversified to minimize the risk of loss through the utilization of various asset classes. While some asset classes may experience short-term and intermediate-term volatility, their long-term return assumptions justify their inclusion. A long-term focus on investment results as well as prudent diversification across public security markets will be the primary risk control mechanisms.

In its investment strategy, the Consortium has relied on prevailing financial theory, which currently utilizes a long-term diversified asset allocation strategy. A prudently allocated investment program possesses a significant level of diversification, which produces risk reduction. In terms of impact, diversification shall be considered along the following lines: (1) asset classes (stocks, bonds, cash, etc.); (2) geography/country; (3) industry; and (4) maturity.

Account Owners' contributions will be directed to one or more of the available Portfolios based on the investment selections made by the Account Owners. Each Portfolio is composed of a designated mix of investments funds. The determination of the investment parameters of each Portfolio shall be made by the Consortium and shall consider the financial characteristics of the investments in the Program. The investment parameters will also give due consideration to the fact that the investment horizon for Account Owners will vary from a few months to over 25 years.

The Consortium will review the investment performance of each Portfolio at least quarterly and shall review this Policy at least annually.

The holdings of the Program and the Portfolios are divided into the following broad asset categories:

- Short-Term Investments
- Domestic Fixed Income Investments
- International Fixed Income Investments
- Domestic Equity Investments
- International Equity Investments
- Public Real Estate Investments

The Consortium will establish reasonable Target Portfolio Objectives for each Portfolio, specifying, where applicable, limits on asset and asset class exposures, risk constraints, and investment return objectives. While the investment parameters offered under the Program are developed by the Consortium, Account Owners bear the risk of investment results.

The administration and offering of the Program should not be relied upon as a guarantee to Account Owners. Each Account Owner should seek appropriate advice as he or she deems necessary.

4.0 Checking Account Option

The Program has included the option of a short-term investment vehicle in the form of a Demand Deposit Account (the "Checking Account Option") for Account Owners. The Checking Account Option will be an FDIC-Insured bank account whose primary objective is the preservation and safety of the principal and the provision of a stable and low-risk rate of return. This option allows Account Owners the ability to execute recurring transactions with greater ease.

The Checking Account Option Provider will provide monthly account statements following any month in which an account utilizing the Checking Account Option had financial activity. All account statements

shall be sent to the respective Account Owner and any authorized agents and may be sent by U.S. postal mail and/or provided via website access electronic delivery, as specified by the Account Owner.

5.0 Investment Objectives

The overall Program's investment options and, as applicable, the Portfolios provided to Account Owners shall seek to achieve the following long-term investment objectives:

- A long-term competitive rate of return on investments that is equal to or exceeds a return of the applicable benchmarks shown in Exhibit D hereof; and
- An investment program flexible enough to meet the needs of Account Owners based upon their investment objectives and which provides each individual with the ability to invest in a diversified portfolio to meet his or her long-term investment goals.

6.0 Investment Guidelines

The Program's investment options will be governed by a set of investment guidelines consistent with the investment objectives for the Program. The current guidelines are attached as Exhibit A. These guidelines may be modified from time to time by the Consortium to best meet the needs of ABLE Account Owners.

7.0 Roles and Responsibilities

The Consortium

The Consortium is responsible for the investments held within the Program and available for selection by Account Owners. This includes investment plan design, model portfolio construction, investment manager selection, ongoing monitoring and, as needed, investment manager replacement.

The Consortium shall have an Investment Policy Sub-Committee ("IPSC") to facilitate the oversight duties of the Consortium as described in this Policy and the NAA Guiding Principles for Investment Analysis and Due Diligence (the "Guiding Principles," attached hereto as Exhibit E). The IPSC shall not act independently, but rather bring recommendations to the Consortium for final approval and decision making. Each member state may choose to participate in the IPSC. The lead member of the IPSC shall be a representative of the facilitating state (currently Illinois).

The IPSC will meet on an as-needed basis and will ensure that the Consortium completes its oversight duties as outlined in the Guiding Principles.

The Contractor and Investment Advisor

The Consortium may engage and rely upon a contractor for administrative services and investment management services (the "Contractor"). Among the responsibilities of the Contractor are the implementation of the investment strategy outlined in this Policy and the rebalancing of the Portfolios when market movement and/or cash flows cause an asset class to be outside its policy allocation bands. With the Consortium's approval, the Contractor may retain an investment advisor to provide it with portfolio design, due diligence, and ongoing monitoring services with respect to the Portfolios and the implementation of the investment strategy outlined in this Policy. The Consortium and the Contractor shall meet quarterly to review portfolio performance as compared to the applicable benchmarks and peer group performance.

In managing the investments of the Portfolios, the Contractor will act:

- With the skill, prudence, and diligence under the prevailing circumstances that a prudent person acting in a like capacity and familiar with such matters would use in the conduct of an enterprise of like character and with like objectives; and
- For the sole benefit of the Program's beneficiaries.

Investment Consultant

The Consortium may utilize an external investment consultant for investment advisory services in the fulfillment of its oversight responsibilities. In doing so, the external investment consultant will independently:

- Measure investment performance results, evaluate the investment program, and advise the Consortium as to the performance and continuing appropriateness of each investment manager;
- Monitor investments for fee competitiveness and inform the Consortium on optimal fund structures to minimize fees;
- Conduct an annual review of the investment policies, objectives, guidelines, or management structure;
- Recommend modifications to the investment policies, objectives, guidelines, or management structure as appropriate; and
- Promptly inform the Consortium regarding significant matters pertaining to the investment program.

8.0 Guiding Principles for Investment Analysis and Due Diligence

The performance of external investment managers and Contractors will be governed and monitored by the Guiding Principles. The Guiding Principles may be modified as needed by the Consortium to best adhere to industry best practices.

EXHIBIT A Investment Guidelines

The investment options shall be constructed and administered to comply with the following guidelines:

A. Simplicity – The Program's Investment Portfolios and underlying asset allocations shall be constructed and administered in a manner that provides a range of clear, easily understood options, defined in terms of expected risk/return, in order to encourage participation and provide opportunities for investment returns for Account Owners. Furthermore, the Program shall be designed and administered in a manner that promotes full transparency of fees and investments.

B. Low Cost – The Program's investment options shall be constructed and administered in a manner that is designed to minimize investment fees to Account Owners, while still providing value to Account Owners and meeting the investment option's risk and return objectives. The lowest cost index-based investment funds should be viewed as the default standard in evaluating investment management fees.

C. Investment Horizons and Risk Tolerances – The Program's investment options shall account for a diversity of time horizons (e.g., short-term, long-term) and risk tolerances (e.g., aggressive, moderate, conservative) among Account Owners. Portfolios shall also be constructed in a manner that accounts for investment time horizons and risk tolerances through the utilization including but not limited to, pre-mixed dynamic portfolios, static portfolios with varying target allocations, and the Checking Account Option.

D. Open Architecture – The Program's investment framework shall utilize an open architecture plan design which allows the use of investment options and managers that are not proprietary to the Contractor. The open architecture design shall offer Account Owners benefits such as access to best in class managers, increased flexibility when choosing underlying strategies, and the ability to obtain the lowest fees for underlying investment funds.

E. Non-Proprietary Products – The Program's investment options shall consist of non-proprietary funds. The non-proprietary funds shall be issued and managed by firms that are not affiliated with the Contractor, the Contractor's investment advisor (if any), or the Consortium's investment consultant (if any).

F. Passive versus Active Funds – The Program's investment options shall consist of passively managed strategies that replicate the risk and return characteristics of their respective benchmarks. In assets classes where passively managed strategies are not prevalent or in asset classes that are deemed to be inefficient, actively managed strategies may be used.

G. Investment Policy Statement – The Consortium shall create an Investment Policy Statement that governs the Program's investment options, which may include asset allocations, glide paths underlying investment funds, and each investment option's corresponding benchmark. The Consortium shall conduct a review of the Investment Policy Statement at least annually. The Contractor, investment advisor, and the Consortium shall provide each other suggested changes to the Program's asset allocation strategy, associated glide paths, investment options, and the underlying investment funds in accordance with industry standards and best practices.

H. Investment Performance Report – The Contractor shall analyze the performance of the Program's investment options by comparing their performance to the benchmarks set forth in the Investment Policy Statement.

NATIONAL ABLE ALLIANCE INVESTMENT POLICY • 2020

I. Revenue Sharing Funds – The Program shall not utilize any underlying investment funds in an investment option that are considered "revenue sharing funds" (i.e. 12-b) as an investment vehicle.

J. Separate Accounts/Institutional Share Class Options – When available and cost-effective, the Program shall utilize separately managed accounts and/or a lowest available share class option (i.e., institutional share class and/or separately managed accounts).

K. Manager Flexibility – The Program's investment framework shall provide the Consortium with the ability to replace existing managers for reasons including, but not limited to, underperformance or investment team personnel turnover.

L. Annual Benchmark Review – Annually the Consortium shall determine the impact a potential benchmark's performance has on an investment and assess whether the assigned benchmark is an accurate representation of market performance.

M. Annual Asset Allocation Review – Annually the Consortium shall ensure that the asset allocation of the investment framework aligns with the goals and objectives of the Program set forth in the Investment Policy Statement.

N. Annual Fee Study – Annually the Consortium shall assess the fees of underlying investment fund managers of the Program in comparison to that of their peers in order to ensure that the investment framework of the Program consists of high-quality funds at the lowest available cost.

Exhibit B Target Portfolio Objectives

The **Aggressive Target Portfolio** seeks to provide very aggressive capital appreciation and some current income. The fund holds 90% of its assets in stocks allocated among domestic stocks, international stocks, and REITs and 10% in bonds, allocated among domestic and international bonds. Investors with a long-term time horizon who are looking for the most aggressive growth of principal over time and who can accept stock market volatility may wish to consider this Portfolio.

The **Moderately Aggressive Target Portfolio** seeks to provide aggressive capital appreciation and some current income. The fund holds 75% of its assets in stocks allocated among domestic stocks, international stocks, and REITs and 25% in bonds, allocated among domestic and international bonds. Investors with a long-term time horizon who are looking for aggressive growth of principal over time and who can accept stock market volatility may wish to consider this Portfolio.

The **Growth Target Portfolio** seeks to provide capital appreciation and some current income. The fund holds 60% of its assets in stocks allocated among domestic stocks, international stocks, and REITs and 40% in bonds, allocated among domestic and international bonds. Investors with a long-term time horizon who are looking for growth of principal over time and who can accept stock market volatility may wish to consider this Portfolio.

The **Moderate Target Portfolio** seeks to provide moderate capital appreciation and current income. The fund holds 45% of its assets in stocks allocated among domestic stocks, international stocks, and REITs and 55% in bonds, allocated among domestic and international bonds. Investors with a longterm time horizon who are looking for growth of principal over time and who can accept stock market volatility may wish to consider this Portfolio.

The **Moderately Conservative Target Portfolio** seeks to provide conservative capital appreciation and current income. The fund holds 30% of its assets in stocks allocated among domestic stocks, international stocks, and REITs and 70% in bonds, allocated among domestic bonds, international bonds, and short-term investments. Investors with a medium-term time horizon who are looking for conservative growth of principal over time and who can accept some stock market volatility may wish to consider this Portfolio.

The **Conservative Target Portfolio** seeks to provide very conservative capital appreciation and current income. The fund holds 10% of its assets in stocks allocated among domestic stocks, international stocks, and REITs and 90% in bonds, allocated among domestic bonds, international bonds, and short-term investments. Investors with a short-term time horizon who are looking for very conservative growth of principal over time and who can accept limited stock market volatility may wish to consider this Portfolio.

Exhibit C Underlying Investment Products

Underlying Investment Product	Asset Class	Benchmark			
Vanguard Institutional Index Fund	U.S. Large Cap	S & P 500 Index			
Vanguard Extended Market Index Fund	U.S. Small & Mid Cap	S & P Completion			
iShares Core MSCI EAFE ETF	Non-U.S. Multi Cap	MSCI EAFE			
Schwab Emerging Markets Equity ETF	Emerging Markets	FTSE Emerging NR USD			
Schwab U.S. REIT ETF	Real Estate	Dow Jones U.S. Select Real Estate Index			
Vanguard Total Bond Market Index Fund	U.S. Core Bond	Bloomberg Barclays U.S. Aggregate Bond			
Vanguard Short-Term Bond Index Fund	Short-Term Investment Grade	Bloomberg Barclays U.S. Gov't/ Credit 1-5yr			
Vanguard Short-Term Inflation Protected Securities Index	Short-Term Inflation Protected Bond	Bloomberg Barclays US Treasury TIPS 1-5 Yrs.			
iShares Core International Aggregate Bond ETF	International Bond	Bloomberg Barclays Global Aggregate Bond ex-US			
Sallie Mae High-Yield FDIC	Cash & Cash Equivalents	3-month T-Bills			

EXHIBIT D Investment Parameters

Contributions will be invested in one or more of the available Portfolios, each composed of a designated mix of investments which is appropriate for the investment preference of the Account Owner or the investment objective of the Portfolio. Each Portfolio may allocate assets among domestic equity, international equity, real estate, domestic and international fixed-income, and/or cash and cash equivalents. The asset allocation of each Portfolio will be established by the Consortium and managed by the Contractor. The Consortium may adjust the weighting in stocks, bonds, real estate, and cash in each Portfolio and may change the underlying investment funds within the Portfolios consistent with the Investment Policy.

The target asset allocations and benchmarks for the underlying investments within the Target Portfolios are shown in the following table. There is a permissible range of plus or minus 5% of the target allocation for each underlying investment fund. Please refer to Exhibit B for Target Portfolio Objectives and refer to Exhibit C for a list of underlying investment products and their corresponding benchmarks.

Each underlying investment fund's return objective seeks to equal or exceed, over a five-year rolling period, the return of the applicable benchmark net of fees. Volatility, measured by the standard deviation of quarterly returns over that period, is expected to be similar to the benchmark. Each underlying investment fund is also expected to perform favorably relative to its peer group.

To the extent that the assets of a Portfolio are invested in one or more underlying investment funds approved by the Consortium having investment objectives consistent with the above-noted asset allocation categories, the above-noted percentage guidelines shall be deemed satisfied. This shall be the case even if the underlying assets may not be entirely invested in the asset class in which the underlying investment fund has been placed.

Target Portfolios		#1	#2	#3	#4	#5	#6	
Asset Class	Benchmark	Aggressive	Moderately Aggressive	Growth	Moderate	Moderately Conservative	Conservative	
Domestic Equity	S & P 500 Index	31.50%	26.25%	21.00%	15.75%	10.50%	3.50%	
	S & P Completion	27.00%	22.50%	18.00%	13.50%	9.00%	3.00%	
Real Estate	Dow Jones U.S. Select Real Estate Index	9.00%	7.50%	6.00%	4.50%	3.00%	1.00%	
International	MSCI EAFE	16.20%	13.50%	10.80%	8.10%	5.40%	1.80%	
Equity	FTSE Emerging NR USD	6.30%	5.25%	4.20%	3.15%	2.10%	0.70%	
	Bloomberg Barclays US Treasury TIPS 1-5 Yrs.	3.50%	8.75%	14.00%	19.25%	15.75%	10.50%	
Domestic Fixed Income	Bloomberg Barclays U.S. Aggregate Bond	3.00%	7.50%	12.00%	16.50%	13.50%	9.00%	
	Bloomberg Barclays U.S. Gov't/Credit 1-5yr	2.50%	6.25%	10.00%	13.75%	11.25%	7.50%	
International Fixed Income	I (Johal Aggregate Rond III)		2.50%	4.00%	5.50%	4.50%	3.00%	
Short Term Investments 3-month T-Bills		0.00%	0.00%	0.0%	0.00%	25.00%	60.00%	

EXHIBIT E Addenda

Illinois

In addition to the considerations and objectives as set forth in the Investment Policy Statement, the State of Illinois complies with all Illinois state laws and regulations including the Illinois Sustainable Investing Act (30 ILCS 238/1 et seq.) and the State Treasurer Act (15 ILCS 505/1 et seq.). Pursuant to the Illinois Sustainable Investment Act, IL ABLE and the Illinois State Treasurer's Office use sustainability factors in its investment policy. These factors include material, relevant, and decision-useful sustainability factors to be considered as a component of the overall evaluation of investment decisions, including the selection of fund managers. Such factors include but are not limited to 1) corporate governance and leadership factors; 2) environmental factors; 3) social capital factors; 4) human capital factors; and 5) business model and innovation factors into all investment decisions in accordance with state law.

Additionally, the State Treasurer Act requires the Illinois State Treasurer to utilize minority-owned businesses, women-owned businesses, and veteran-owned businesses to the greatest extent feasible within the bounds of financial and fiduciary prudence. 15 ILCS 505/30. When procuring services, the State Treasurer is authorized to incorporate preferences for minority-owned, women-owned, a business owned by a person with a disability, and veteran-owned and small businesses and businesses having a record of support for increasing diversity and inclusion in board membership, management, employment, philanthropy, and supplier diversity. 15 ILCS 505/30(d).

Per the investment policy statement of Illinois, Illinois shall endeavor to identify and evaluate investment managers that are more than 50% owned and/or managed by minorities, women, military veterans, or disabled persons.

EXHIBIT F

Guiding Principles for Investment Analysis and Due Diligence

Summary of Guiding Principles

This document outlines the due diligence and analytical procedures to be followed for the evaluation of current and prospective external investment fund managers utilized by the National Achieving a Better Life Experience Program Alliance (the "Consortium") in servicing the externally managed investment program under its stewardship. The Consortium oversees the efficient and effective implementation and maintenance of the National ABLE Alliance Program ("Program").

The Consortium is responsible for serving as a prudent, vigilant, and accountable investment steward. The Consortium holds itself to the highest investment standards, and as such, it actively seeks to utilize industry best practices for the effective analysis and evaluation of investment fund managers.

This document delineates the processes, practices, and factors by which prospective and current investment managers are evaluated by the Consortium and the Contractor(s) it hires to assist in executing investment management and advisory functions. The Contractor(s) is responsible for administrative services and investment management services.

Consortium

Roles and Responsibilities

The Consortium is responsible for the direction of investments and administration of the assets of the Program. As such, key roles and responsibilities include, but are not limited to:

- Fund Manager Approval While the Contractor(s) shall have the responsibility and discretion to seek, recruit, screen, evaluate, and recommend funds for investment, the Consortium maintains the authority and responsibility to approve all prospective investments before an agreement with an investment fund manager has been negotiated or executed.
- **Fund Manager Termination** While the Contractor(s) shall have the responsibility to monitor and recommend for termination funds that are failing to meet the investment objectives of the Consortium, the Consortium maintains the decision-making authority and responsibility to terminate any and all existing investment fund managers.
- **Performance Monitoring** The Consortium will review the investment performance of each investment fund at least quarterly.
- **Due Diligence** The Consortium will participate in investment fund manager due diligence meetings with each investment fund manager in coordination with the Contractor(s) retained to assist in program management.

Contractor(s)

The Consortium may contract external vendors ("Contractor(s)") to perform administrative services and investment management services, as authorized by applicable state law and the investment policies of the Consortium. Accordingly, Contractors will be responsible for a number of important investment management duties, including, but not limited to:

- **Identification and Evaluation of Investment Funds** The Contractor(s) will advise and provide fund recommendations to the Consortium.
- **Due Diligence** The Contractor(s) are responsible for investment fund manager due diligence, including, but not limited to, research, financial analysis, and legal, accounting,

and background investigations of fund managers. The Contractor will undergo due diligence activities in coordination with the Consortium.

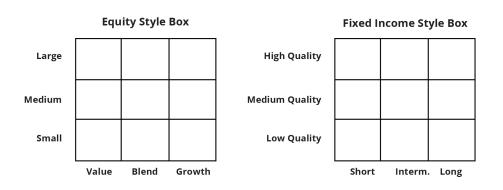
- **Fund Monitoring** The Contractor(s) are responsible for monitoring the performance of investment funds, enforcing Watch List Procedures, tracking the diversification of invested assets and the amounts invested by recipient funds, and facilitating and reconciling all reporting and accounting requirements of recipient funds and the Consortium.
- **Fee Monitoring** The Contractor(s) are responsible for conducting a fee study at least annually to assess the fees charged by external managers.
- **Benchmarking** The Contractor(s) are responsible for establishing applicable investment benchmarks, measuring the performance of recipient funds against said benchmarks, and reviewing benchmarks at a minimum on an annual basis to ensure accuracy and relevance.
- **Quarterly Meetings** The Consortium and the Contractor(s) shall meet at least quarterly to review fund performance as compared to applicable benchmarks and peer-group performance.
- **Reporting** The Contractor(s) are chiefly responsible for administering all pertinent reporting requirements and recordkeeping duties as set out in its contract

Evaluating Prospective Investment Managers

Prospective investment managers are evaluated using quantitative and qualitative criteria that align with the analysis, due diligence, and risk management responsibilities derived from the Investment Policy of the Consortium. The due diligence process of the Consortium addresses the quantitative data, which is why this document often refers to a "minimum due diligence process."

Selected asset classes must be consistent with the portfolio's time horizon and risk and return objectives as well as with implementation and monitoring constraints. Decisions regarding investment strategies and types of investments are documented and made in accordance with fiduciary obligations of care.

The Equity and Fixed Income Style Boxes below may be utilized by the Consortium in identifying investment fund managers based on fit within the Program's asset allocation. Style boxes provide a visual representation of the equity and fixed income investment categories.



As the market for index investing has grown rapidly (as evidenced by total assets under management and the vast number and variety of index funds/strategies), it is important to note that index funds are not exempt from the due diligence process. Each index vehicle goes through the same screenings in regard to qualitative and quantitative analysis before being selected as an investment manager.

Manager Selection Criteria

To be eligible for consideration, investment fund managers must first satisfy basic manager selection criteria. Eligible investment options must be managed by one of the following entities:

- National Banking Institution Defined as a commercial bank with a charter approved by the U.S. Office of the Comptroller of the Currency (OCC). A national banking institution functions as a member bank of the U.S. Federal Reserve in the capacity of being an investing member of its district Federal Reserve Bank. These banks may facilitate the auction process of U.S. Treasury bonds and must be members of the Federal Deposit Insurance Corporation (FDIC).
- Registered Investment Advisor Defined as any person or firm that for compensation; is engaged in the business of; providing advice, making recommendations, issuing reports, or furnishing analyses on securities, either directly or through publications. A person or firm must satisfy all these elements in order to be registered under the U.S. Investment Advisers Act of 1940.
- **Registered Investment Company** Defined as an issuer which (a) is or holds itself out as being engaged primarily, or proposes to engage primarily, in the business of investing, reinvesting, or trading in securities; (b) is engaged or proposes to engage in the business of issuing face-amount certificates of the installment type, or has been engaged in such business and has any such certificate outstanding; or (c) is engaged or proposes to engage in the business of investing, reinvesting, owning, holding or trading in securities, and owns or proposes to acquire investment securities. The Consortium will only retain registered investment companies that offer pooled investment vehicles that comply with the Investment Act of 1940 for externally managed programs, including the following pooled investment vehicles:
 - Mutual Funds An open-ended investment company that is registered with the U.S. Securities and Exchange Commission. These funds pool money from its shareholders, invest in a portfolio of securities, and continuously offer to sell or redeem shares to the public. The company's portfolio is managed by professional investment advisors to meet specific investment objectives.
 - o **Index Funds** Investment funds that are passively managed strategies that replicate the risk and return characteristics of a respective benchmark.
 - o **Exchange-Traded Funds –** Exchange-Traded Funds (ETF) trade on a reputable exchange in the secondary market. Most ETF's track a particular broad market or style-based index and are considered passively managed products.

Qualitative Factors

The Consortium evaluates each prospective investment fund manager by a number of key qualitative factors. These factors are considered during a risk assessment of each prospective investment fund manager performed by the Consortium in coordination with its Contractor(s). The purpose is to identify and estimate the types and levels of risks posed to the Consortium and its account holders by the potential selection of the investment fund manager. Key qualitative factors include:

Stability of the Organization – The investment fund manager or management team associated with the perspective strategy should be in place for a minimum of three years. The Consortium and its Contractor(s) will also consider whether there is previous and/or pending litigation against the firm, applicable regulatory enforcement actions, internal management

struggles, recent changes in ownership, a rapid growth or loss of assets under management, other reputational risks, or a combination thereof. Also reviewed is the adequacy of internal controls, trading practices and efficiency, processes, and systems, including segregation of duties throughout the investment management team.

Track Record - The track record of the investment management team shall be assessed based upon inception date of the product(s). To qualify, investment products must have been in existence for at least three years. Modern portfolio theory measures (i.e. Alpha, Sharpe Ratio and Standard Deviation) require a minimum of three years of data before a meaningful calculation can be made. An exception to this requirement would be suitable for an investment vehicle that is realizing a new share class, such as an institutional share class. In such a case, the use of the inception date of the original share class will be reviewed if it possesses a track record of at least three years.

•

- Investment Philosophy The Consortium and its Contractor(s) will consider the overall set of principles or strategies that guide the investment fund manager's security selection. A prospective manager should show no deviation from their written investment philosophy at any point during multiple market cycles. The investment fund manager's philosophy should maintain an element of risk aversion as well as taking into consideration global as well as domestic perspectives.
- Investment Process An investment fund manager's investment process should be welldefined and methodical in its approach to analyzing and selecting securities for its portfolio as well as evaluating market sentiments and benchmark performance. A well-defined investment process contributes to a consistent methodology for constructing an optimal portfolio.
- **Portfolio Construction** An investment fund manager's portfolio should consist of securities from the broad asset class associated with the product's peer group. This allows the Consortium and its Contractor(s) to obtain information about the overall investment strategy. The portfolio composition should align with what the investment fund manager has outlined in its prospectus and investment policy statement.
- **Style Consistency** The style drift of the investment fund manager will be assessed. Style drift is defined as the divergence of a fund from its stated investment style or objective. An investment fund manager's investment style is defined as a natural grouping of investment disciplines that have a degree of predictive power in explaining the future dispersion in returns across portfolios. The investment fund manager should be able to demonstrate minimum style drift over the given period. The Consortium and its Contractor(s) evaluate a prospective investment fund manager's style drift over a three- and five-year period based on but not limited to Holdings Based Style Analysis and Returns Based Style Analysis.
 - o **Holdings Based Style Analysis** Determines the investment style of a portfolio by utilizing a bottom-up approach in examining the characteristics of the individual securities in the portfolio. The individual securities are ranked based on their characteristics which are then used to identify the investment style of the portfolio.
 - o Returns Based Style Analysis Is a top-down approach that involves estimating a portfolio's sensitivities to security market indexes representing a range of distinct factors. This analysis should identify the important drivers of return and risk factors for the period analyzed and can be estimated even for complicated strategies. In addition, the process is comparable across managers and through time, and the use of returns data provides an objective style check that is not subject to window dressing. Window

dressing is the act of selling securities near the end of the reporting period that have amassed significant losses and purchasing securities that have significant gains within the period in order to appear that the recently purchased securities have been amongst the fund's holdings throughout the reporting period.

- **Risk Management** The Consortium evaluates an investment fund manager's ability to identify, assess, and prioritize risks. Furthermore, the Consortium evaluates how a Manager deploys its resources to minimize, monitor, and contain the potential impact of adverse events or maximize the realization of opportunities. Evaluating an investment fund manager's risk management process helps ensure that uncertainty is properly accounted for within the investment fund manager's investment strategy.
- **Operating Procedures –** The investment fund manager or the organization associated with the perspective strategy should have in place a clearly defined and documented standard operating procedure. The operating procedure should consist of sound policies with regards to risk governance, identification, measurement, and adjustment.
- **Integration of Sustainability Factors –** The Consortium and its Contractor(s) may consider whether and to what extent a prospective manager integrates sustainability risk factors into its portfolio construction and management processes. Prudent integration of material sustainability factors, including, but not limited to (1) corporate governance and leadership factors; (2) environmental factors; (3) social capital factors; (4) human capital factors; and (5) business model and innovation factors will allow the Consortium to fulfill its fiduciary duties of financial prudence in keeping with industry best practices. These factors may be considered as components of portfolio construction, investment decision-making, investment analysis, due diligence, prospective value proposition, risk management, and investment ownership, given that these tangible and intangible factors may have material and relevant financial impacts.

Sustainability factors may be implemented within investment manager due diligence predicated on the following:

- o Sustainability factors may be implemented within a framework predicated on the prudent integration of material sustainability factors, including, but not limited to (1) corporate governance and leadership factors; (2) environmental factors; (3) social capital factors; (4) human capital factors; and (5) business model and innovation factors, as components of portfolio construction, investment decision-making, investment analysis and due diligence, prospective value proposition, risk management, and investment ownership, given that these tangible and intangible factors may have material and relevant financial impacts.
- o Attentive oversight of investment holdings to address sustainability risks and opportunities through direct engagement with entities, such as investment funds, portfolio companies, government bodies, and other organizations.
- o Consideration of other relevant factors such as legal, regulatory, and reputational risks that enable an optimal risk management framework and supports long-term investment value.

Quantitative Factors

•

•

In addition to qualitative factors, the Consortium and its Contractor(s) evaluate each prospective investment fund manager by a number of quantitative factors to determine suitability. The purpose is to identify and estimate the types and levels of risks posed to the Consortium and its account holders

by the potential selection of the investment fund manager. Quantitative factors include:

 Assets Under Management – A minimum of at least \$75 million under its management across all asset and sub-asset classes. This criterion may require additional analysis for mutual funds when there is more than one share class (i.e. Class A, Class F, etc.). In such a situation, it is reasonable to add up assets across each share class within the fund to determine whether the \$75 million threshold has been obtained.

The Consortium prefers prospective funds that have been able to gain assets at a steady pace, considering market environments over a full market cycle.

- **Expense Ratio** The annual fee that all investment fund managers charge participants shall be within the 75th percentile in terms of cost. The net expense ratio is expressed as a percentage of assets deducted each fiscal year for fund expenses, 12b-1 fees, management fees, administrative fees, operating costs, and all other asset-based costs. In all cases, the Consortium desires the lowest cost share class, which at times, may be the institutional share class offered by a mutual fund.
- Risk-Adjusted Performance One-, three-, and five-year performance in addition to calendar year performance of investment managers is evaluated. The Consortium and its Contractor(s) shall seek performance numbers that exhibit outperformance or alignment with the appropriate benchmark or category peer funds for the applicable asset class. The Consortium will also evaluate the investment fund manager's transparency in terms of risk management.

Risk-adjusted ratios are taken into consideration as well:

- o **Alpha** The return on an asset should exceed the asset's required rate of return or the risk-adjusted return should outperform or equal the product's peer group on a trailing three-year basis.
- o **Sharpe Ratio** An investment fund manager's Sharpe Ratio should be evaluated against category peers. The investment fund manager should possess a Sharpe Ratio that exceeds or equals that of category peers.
- o **Information Ratio –** The Information Ratio of an investment fund manager will be used to measure and evaluate the skill of the manager in exceeding the benchmarks return. The investment fund manager's Information Ratio will be compared to that of its peers.
- o **Sortino Ratio** The investment fund manager's Sortino Ratio will be used to measure the efficiency in which an investment fund manager generates returns by measuring the investment fund manager's return compared to the downside standard deviation of the investment fund's returns.
- Performance Relative to Peers The Consortium and its Contractor(s) shall consider the rolling performance of the investment product on a one-, three-, and five-year basis. The performance comparison should be made against the median return of the investment fund manager's peer group (i.e. a Large Cap Value manager will be measured against peer Large Cap Value managers).
- **Percentile/Quartile Rankings** In addition to one-, three-, and five-year risk-adjusted performance, the Consortium evaluates percentile/quartile rankings, which compare investment fund managers against their category peers. Quartile rankings are evaluated

from third-party service providers including, but not limited to, Morningstar rankings, Preqin rankings, InvestorForce, and eVestment.

- **Third-Party Evaluations** Other third-party evaluations are also considered in the due diligence process. Third-party evaluations and ratings include independent research on investment fund managers performed by a third-party. The evaluations and ratings compare investment fund managers against category peers as well as relative performance benchmarks. Third-party evaluations and ratings that are considered include, but are not limited to, the Morningstar Medalist and Star Ratings for funds, Morningstar firm stewardship grades, Lipper ratings, or other well-recognized third-party rankings.
- **Beta** The Consortium and its Contractor(s) will consider the product's sensitivity to market movements by analyzing the Beta. The product's Beta figure should be consistent with the applicable peer group based on the investment style of the investment fund manager.
- **Standard Deviation** Managers should exhibit similar standard deviation measures as compared to category peer groups. As it is the goal of the Consortium to limit volatility in investment returns throughout a market cycle, the investment fund manager shall exhibit the ability to maintain a consistent standard deviation over a three to five-year period.

Hierarchy Of Decisions

The Consortium utilizes a specific hierarchy of decision factors to assess the suitability of investment fund managers and investment products. The sequence follows as such:

- 1. **Time Horizon** First, the Consortium and its Contractor(s) consider the investment time period that is sought to achieve the expected return. This factor is fundamental in determining what investment fund managers and products are appropriate for a given program.
- 2. **Appropriate Level of Risk/Return –** With a longer investment period, a higher investment return is expected (as the risk level is generally higher for long-term investments). Alternatively, with a shorter the investment time horizon, a smaller return is expected (as there is generally less risk posed).
- 3. **Asset Class –** The Consortium and its Contractor(s) shall consider the need to diversify investments across asset classes.
- 4. **Correlation Among Asset Classes –** Asset allocation drives the majority of returns in a given portfolio. When taking this into consideration, the Consortium and its Contractor(s) strive to diversify investments across all traditional asset classes.
- 5. Additional Relevant and Financially Material Factors Consideration of other relevant factors such as legal, regulatory, and reputational risks that contribute to an optimal risk management framework and are necessary to create long-term investment value.
- 6. **Sub-Asset Classes** Once an investment strategy is determined and an asset allocation is selected by the Consortium, sub-asset classes are then considered for their suitability within a portfolio.
- 7. **Managers/Funds** Once an investment strategy, risk tolerance, and asset allocation are determined, the screening and selection of investment fund managers and products is executed in an effort to build an optimal portfolio.

8. **Sustainability Rating –** If a sustainability rating or track record is available, the Consortium may consider this information in its decision-making process in order to optimize the portfolio for long-term returns.

Monitoring Current Investment Fund Managers

Once an investment fund manager has been selected and incorporated into the Program under the stewardship of the Consortium, the Consortium and its Contractor(s) will regularly review the investment fund managers to ensure conformance with the investment and risk management objectives of the Consortium.

Performance

- **Review Frequency** The Consortium, in coordination with the External Investment Consultant, will review each fund's performance on a monthly, quarterly, and annual basis.
- **Benchmark** The performance of each investment product shall be compared to an appropriate index, peer group, and other performance-related measure as defined in the appropriate Investment Policy Statement. The performance of each investment fund manager is to be compared against the following:
 - 1. An appropriate "best fit" index or a blended benchmark option;
 - 2. The average performance of all investment fund managers in the peer group of similar type managers; and/or
 - 3. The performance objectives that have been established in the appropriate Investment Policy Statement of the Consortium.

Reporting

The Contractor(s) are responsible for administering all pertinent reporting duties on a monthly, quarterly, and annual basis and supplying the Consortium with monthly reports detailing underlying investment fund performance for the prior month period.

Monthly Reporting – Contractor(s)

The Contractor(s) are responsible for supplying the Consortium with monthly reports detailing the investment performance of the products in the pertinent externally managed program. The monthly reports contain fund information as well as monthly and year-to-date performance.

Quarterly Reporting – Contractor(s)

The Contractor(s) are responsible for supplying the Consortium with quarterly reports that represent a compilation of information obtained from individual Managers as well as information from the Contractor(s)' internal investment team including but not limited to, a breakdown of fund assets, fund performance with updated monthly, quarterly, trailing 12-month, one-year, three-year, five-year, and since inception numbers, program developments, underlying fee schedules, industry landscape updates, and portfolio characteristics. Also, the tracking error of a manager's strategy is taken into consideration when monitoring funds on an ongoing basis. The following characteristics are requested for each asset class:

- o **Fixed Income Funds** The following portfolio characteristics are reported as compared to the product's given benchmark include the following, but are not limited to:
 - Yield to maturity
 - Average effective maturity
 - Average duration
 - Average quality
 - Sector exposure
 - Portfolio maturity breakdown
 - Regional breakdown
 - Risk-adjusted returns
 - Performance attribution table
 - Maximum Drawdown
- o **Equity Funds –** The following portfolio characteristics are reported as compared to the product's given benchmark include the following, but are not limited to:
 - Number of holdings
 - Weighted average market capitalization
 - Median market capitalization
 - Price to earnings
 - Price to book
 - Price to sales
 - Return on equity
 - Beta
 - Alpha
 - Turnover
 - Standard Deviation
 - R-squared
 - Performance attribution table
 - Five-year style drift

Due Diligence Meetings

Due diligence meetings are necessary to enhance program integrity and further mitigate investment, operational, and reputational risks. The meetings provide a forum by which the Consortium can examine the operations, processes, and management systems of Contractor(s) and individual investment fund managers to ensure alignment with contractual terms and investment objectives.

- **Meeting Frequency** The Consortium conducts investment due diligence meetings with Contractor(s), as well as the individual investment fund managers, on a quarterly basis.
- **Meeting Venue –** Due diligence meetings may occur in-person or via conference call though for Contractor(s), the Consortium is required to hold at least one due diligence meeting per year onsite at the Contractor(s)' headquarters. Investment fund managers may be invited to attend as part of the due-diligence.
- Annual Fee Review On an annual basis, the Consortium, with the assistance of the Contractor(s), will conduct a review of all current investment fund managers to assess management fees. Investment manager fees should be competitive as compared to their category peer group. When available, the Consortium shall seek to utilize separately managed accounts and or an institutional share class options when available. The utilization of separately managed accounts and institutional (including R6) share class options for underlying funds often contributes to reduced costs.

Monthly Reviews

The Consortium will conduct a performance review of all Managers on a monthly basis. This monitoring process enables the Consortium to evaluate the Manager performance and alignment with investment objectives.

On a monthly basis, the Consortium will review the investment performance of Managers to ensure there is no substantial underperformance or material changes to strategy. In the case of the discovery of substantial underperformance or notable style drift, the Consortium retains the right to contact Managers to discuss drivers for underperformance and the outlook for the investment product. After reviewing the monthly report from the Contractor(s), the Consortium shall create a monthly report detailing investment performance as well as changes in market values of the program. This monthly report is created regardless of any underperformance or material changes. The report is utilized for ongoing due diligence.

Quarterly Reviews

Investment managers are reviewed on a scheduled quarterly basis by the Consortium as well. The quarterly report features a review and recommendation as prepared by members of the Consortium. The recommendation consists of an analysis of the fund's performance, portfolio characteristics, fund updates, sustainability risk considerations, and any fund developments that occurred within the quarter including, but not limited to, personnel turnover, noticeable redemptions or flows, and parent company announcements. The fund's status can either remain unchanged, or if applicable, the fund may be put on the Watch List of the Consortium for ongoing monitoring.

Annual Reviews

This report features a review and recommendation as prepared by members of the Consortium. The recommendation consists of an analysis of the fund's performance, portfolio characteristics, fund updates, sustainability risk considerations, and any fund developments that occurred within the year including, but not limited to, personnel turnover, noticeable redemptions or flows, and parent company announcements. The fund's status can either remain unchanged, or if applicable, the fund may be put on the Watch List of the Consortium for ongoing monitoring.

Watch List Procedures

On a quarterly basis, the Consortium shall review investment fund managers across all externally managed investment programs. The Consortium may designate each investment fund manager as either "In Compliance" or "On Alert." In the event that an investment manager is put "On Alert," the manager will be placed on the Watch List.

"In Compliance"

Managers will be designated "In Compliance" if the investment fund manager acts in accordance with the Consortium investment guidelines and policies as identified by the Investment Policy of the Program.

"On Alert"

If the Consortium and/or Contractor(s) remain concerned with a manager within the Programs, the Consortium may change the manager's status from "In Compliance" to a status of "On Alert." The investment fund manager's failure to improve the Watch List factor(s) at issue within a given time frame (contingent on the factor(s)) justifies a possible termination from the Program. If an investment fund manager's status is changed to "On Alert," the Consortium will promptly notify the investment fund manager in writing.

Watch List Factors

The Consortium may place an investment fund manager on the Watch List under any one or combination of the following conditions:

- Tracking error falls below or above the median for the peer group over a one-, three-, or five-year cumulative period.
- Performance falls below median for the peer group over a one-, three-, or five-year cumulative period.
- The manager's assets under management in the given product under the program fall under \$75 million.
- Excessive out-flows/drawdowns from the given product as determined by the Consortium.
- The percentage of securities within the broad asset class falls below 80%.
- Indications of signification style drift as compared to the assigned benchmark.
- Change in the investment management style or philosophy for which the Manager is retained.
- Any regulatory or liability issue affecting the organization, (i.e. SEC regulation rulings against a Manager). This includes any issues that may arise on the parent or product level.
- Any significant change in the organizational structure of the product's management team including, but not limited to, change in portfolio management team and staff turnover within the investment team.
- The manager's three-year risk adjusted return falls below the peer group's median rate.
- Sub-optimal investment risk characteristics, including but not limited to Alpha, Beta, Sharpe ratio, Information ratio, and tracking error as compared to the assigned benchmark over a given period.
- Increased or unexpected volatility in terms of standard deviation when compared to peers and the benchmark.
- Violation of any statutory or contractual requirements defined by the Investment Policy Statement.
- A decrease in the level of service provided by the manager including, but not limited to, quality of responses to requests for information, quality of reports, and overall communication between the Consortium and/or the Contractor(s) and the manager.
- A flagrant instance of non-compliance with respect to sustainability risk factors or best practices that may pose a risk to the performance or suitability of the fund.
- Any extraordinary event occurs that may interfere with the manager's ability to fulfill its duties and responsibilities.

Notification

No longer than five business days after an investment fund manager has been placed on the Watch List, the Consortium shall send a written notification to the Contractor(s) that informs them of the manager's change in status and requests additional information, including, but not limited to:

- Detailed performance attribution for the trailing five-year period;
- Explanation of the challenges and shortcomings the strategy has faced over the given time period;
- Summary of current portfolio position and market catalysts expected to improve the fund performance; and
- A brief explanation discussing short-term and long-term performance expectations in the current market environment.

Monitoring Managers On Watch List

Regardless of the reason for the placement on the Watch List, the investment fund manager shall remain on the Watch List for a minimum of four quarters. Four quarters gives the investment fund manager a full market cycle to improve performance. It also provides sufficient time for management/ structural changes to be incorporated into the strategy. After four quarters has eclipsed, with the assistance of the Contractor(s), the Consortium may conduct a search within the asset class in which the assigned investment fund manager invests to assess peer managers if the Consortium has not seen significant improvement from the investment fund manager. The assessment will include analyzing both qualitative as well as quantitative data to consider to possibly replace or to retain the manager in the current investment lineup. If the investment fund manager is retained, the manager shall be monitored on a quarterly basis and reevaluated for the possibility of removal from the Watch List.

Termination

If the investment fund manager fails to remedy or alleviate the issue(s) that led to its placement on the Watch List within a timeframe determined by the Consortium, the Consortium has the discretion to terminate the manager. If the Consortium decides to terminate the investment fund manager, the Consortium will promptly notify the investment fund manager in writing and will immediately begin coordinating transition management planning.

Outline for Addition/Replacement of an Investment Fund Manager

Once it is determined by the Consortium, in collaboration with the Contractor(s), to replace a current Manager or to add an additional Manager to the current investment lineup, the Consortium may use the steps outlined below as a guide.

Conducting A Manager Search

The Consortium alongside External Investment Consultant, and the Contractor(s) must conduct a search to identify, at minimum, five (5) potential investment fund managers as viable replacements or additions to the investment lineup. The Consortium and the Contractor(s) must utilize characteristics detailed in this document to identify potential managers, specifically the Evaluating Prospective Investment Fund Manager section.

After initial screening is complete the Consortium will collaborate with the Contractor(s) to discuss top candidates. The team will then request 3-4 investment manager firms to participate in the next steps of the investment fund manager search.

Finalist Presentations

Once the finalists have been chosen, the Consortium, alongside its External Investment Consultant and Contractor(s), will conduct finalist interviews with the selected investment fund managers. These interviews may be held in person or via conference call. During the interviews the Consortium's goal is to obtain insights pertaining to, but not limited to, the investment fund managers:

- Senior Investment Team;
- Investment Strategy/Philosophy;
- Risk-Adjusted Performance
- Portfolio Positioning and;
- Sustainability factor integration in security selection

Manager Recommendation And Selection

Once the Consortium and the Contractor(s) have evaluated the finalists, the Investment Policy Subcommittee will draft a memo that outlines the genesis of the search and include the thesis for recommending an investment manager for selection. The Consortium will review the memo and vote to implement the recommendation. If there is a simple majority consensus, the Consortium and the Contractor(s) will then begin the implementation of the recommendation.

ILLINOIS SECURE CHOICE SAVINGS PROGRAM INVESTMENT POLICY STATEMENT

1.0 Purpose Of The Policy

This Illinois Secure Choice Savings Program Investment Policy Statement ("Policy") sets forth the investment objectives of the Illinois Secure Choice Savings Program ("Secure Choice") and establishes policies and procedures to create the highest probability that these investment objectives are met in a prudent manner that is consistent with established guidelines for similar retirement savings programs, governing rules and regulations, and best practice standards adopted by the marketplace. This Policy covers the following:

- A. The Board's investment objectives;
- B. The number and type of investment options available in Secure Choice;
- C. The general guidelines for providing suitable investment options for all employees who participate in Secure Choice ("Participants");
- D. The guidelines for the selection of underlying investment funds to satisfy the investment options;
- E. The ongoing supervision of the investments, including a regular review of the roles and responsibilities of the Office of the Illinois State Treasurer ("Treasurer"), the Board, and various contractors;
- F. The monitoring and review of the performance and investment characteristics of the investment options and/or the underlying investment funds offered; and
- G. The decisions that may be made regarding the addition, replacement, or elimination of the actual investment options and/or underlying investment funds offered.

To fulfill its fiduciary duty to the Participants, all Board members must use the care, skill, prudence, and diligence under the prevailing circumstances that a prudent person acting in a like capacity and familiar with those matters would use in the conduct of an enterprise of similar character and aims.

The Board may deviate from this Policy as it deems appropriate, including on a case-by-case basis with respect to any investment manager appointed by the Board. However, the Program Manager (defined in Section 6.0) is not permitted to deviate from this Policy without prior written Board approval.

This Policy describes the objectives, guidelines, and constraints for the investment of the Secure Choice assets and shall be used to develop an appropriate investment framework for Secure Choice. This Policy will also be used as the basis for future investment performance measurement and evaluation. In general, this Policy is intended to provide sufficient flexibility to accommodate current and future economic and market conditions and changes in applicable accounting, regulatory, and statutory requirements. The Board may amend this Policy at any time in writing and upon reasonable notice to all applicable parties.

2.0 Establishment And Authority Of Secure Choice

In accordance with 820 ILCS 80/10, Secure Choice has been established as a retirement savings program in the form of an automatic enrollment payroll deduction Individual Retirement Account ("IRA"). Secure Choice was established to promote greater retirement savings for private-sector employees in a convenient, low-cost, and portable manner.

Revised: July 27, 2018

3.0 Investment Principles

The following investment principles shall guide the investment design, objectives, and operations of the Program (the following shall collectively be, the "Principles"):

- A. Low Cost The investment options shall be constructed and administered in a manner that minimizes the Participants' fees. The lowest cost index-based portfolios that meet this Policy's criteria shall be viewed as the default standard in evaluating investment management fees.
- B. Market Performance The investment options shall be constructed and administered in a manner that attempts to consistently track market performance, as measured in comparison to applicable market benchmarks/peer groups, thus mitigating the potential for significant underperformance of the investment options. Index-based investment options shall be viewed as the default standard.
- C. Simplicity The investment options shall be constructed and administered in a manner that provides a range of clear, easily understood investment options (defined in terms of expected risk/ return) in order to maximize participation and savings.

4.0 Investment Philosophy

Long-term investment options offered to Participants, including target date funds and stand-alone investment funds, shall consist of or be constructed with funds that efficiently capture market returns (i.e., index funds). Furthermore, target date funds shall utilize an optimal, long-term diversified asset allocation strategy. The asset allocation components for target date funds may be divided into the following broad asset categories:

- A. Cash / Money Market funds;
- B. Fixed Income Investments;
- C. Real Estate Investments;
- D. Domestic Equity Investments; and
- E. International Equity Investments.

Contributions to Secure Choice will be directed by the Participant to one or more of the available investment options, each composed of a designated mix of underlying investment funds or a single underlying investment fund. The Board shall determine the investment parameters of each investment option and take into account the financial characteristics of the investments in Secure Choice. The investment parameters will also give due consideration to the fact that the investment horizon for Participants will vary from a few months to over forty (40) years.

The Board, or its designee, will review the investment performance of each investment option and underlying investment fund at least quarterly and review this Policy at least annually. While the investment parameters offered under Secure Choice are developed by the Board, Participants bear the risk of the investment results. Individual Participants who seek investments materially different from those offered in Secure Choice may wish to select an investment alternative other than Secure Choice.

Participation in Secure Choice does not guarantee investment returns to Participants or preservation of capital. Each Participant is encouraged to seek appropriate financial advice as he or she deems necessary. The Board and the Program Manager should make reasonable efforts to communicate this fact to Participants.

Consistent with the investment objectives and the Principles, the Board will endeavor to identify and evaluate market index portfolio investment managers that are more than 50% owned and/or managed by minorities, women, military veterans, or disabled persons. In addition, consistent with the investment objectives and Principles, the Board will endeavor to identify and evaluate market index investment managers that incorporate sound corporate governance and risk mitigation practices.

5.0 Investment Objectives

The primary investment objective of Secure Choice is to offer low-cost, streamlined investment options that track relevant market performance. The Board intends to offer investment options that meet the following criteria:

- A. Investment options encourage prudent diversification, consistent with a Participant's goals and objectives;
- B. Each investment option is adequately diversified;
- C. Each investment option has a risk profile, consistent with its position in the overall set of choices;
- D. Costs for each investment option are not excessive when compared to alternative options of a similar style and available to equivalent programs; and
- E. When Participants invest in multiple investment options, such options shall increase or decrease risk and the opportunity for return.

6.0 Investment Responsibilities

The Board is responsible for this Policy, the choice of investment options offered to Participants, and administration of the Secure Choice assets. The Board, or its designee, will engage a contractor(s) for administrative and investment management services ("Program Manager"). The Board shall also seek guidance from an external investment consultant for investment advisory services. In addition to its other responsibilities, the Program Manager shall be responsible for implementation of the investment strategy outlined in this Policy. Below is a list of the parties with investment responsibilities and their respective responsibilities.

- A. The Board shall be responsible for the following:
 - 1. Acting as a fiduciary in the sole interest of Participants;
 - 2. Administering the Secure Choice investment options;
 - 3. Establishing and maintaining this Policy; and
 - 4. Selecting the investment options offered to Participants.
- B. The Treasurer shall be responsible for the following:
 - 1. Reviewing and overseeing the investment options and underlying investment funds for Secure Choice;
 - 2. Implementing Secure Choice's internal investment processes and procedures, subject to the approval of the Board;
 - 3. Evaluating the investment framework and advising the Board as to the performance *Revised: July 27, 2018*

and continuing appropriateness of each investment manager; and

- 4. Recommending to the Board any necessary modifications to the investment policies, objectives, guidelines, or management structure.
- C. The external investment consultant shall be responsible for the following:
 - 1. Monitoring and reviewing the performance of each investment option and underlying investment funds;
 - 2. Providing periodic performance reports to the Board and Treasurer on investment options and/or underlying investment funds;
 - 3. Meeting with the Board and Treasurer on a regular basis to review the performance of each investment option and/or underlying investment fund;
 - 4. Analyzing the Program Manager's recommendations for investment options, underlying investment funds, investment guidelines, and this Policy;
 - 5. Assisting the Board in ensuring that Secure Choice complies with this Policy; and
 - 6. Updating the Board and Treasurer on current investment trends and issues.
- D. The Program Manager shall be responsible for the following:
 - 1. Making recommendations on investment options, underlying investment funds, investment guidelines, and this Policy;
 - 2. Implementing Board-approved investment options and underlying investment funds;
 - 3. Providing periodic performance reports to the Board and Treasurer on investment options and/or underlying investment funds;
 - 4. Arranging meetings between each investment provider/manager and the Board and/or its designee(s), such as the Treasurer, to provide the following:
 - a. A verbal and written review of their performance and portfolio structure;
 - b. A summary of their key investment decisions, their underlying rationale for such decisions, and the expected future impact of such decisions;
 - c. An organizational update; and
 - d. A description of the market, economy, and other factors potentially impacting investment performance, etc.
 - 5. Notifying the Board and Treasurer immediately, in writing of any changes in fund operation and personnel that may negatively impact performance (this includes any organizational or strategy changes that impact asset management);
 - 6. Providing information about Secure Choice and its investment options to Participants;
 - 7. Assisting the Board and Treasurer in the day-to-day administration of Secure Choice.

The Board, Secure Choice, and its various contractor(s) engaged in administrative and investment management services are prohibited from borrowing for Secure Choice investment purposes under any circumstance.

7.0 Investment Parameters

Contributions will be invested in one or more of the available investment options, each composed of a designated mix of underlying investment funds or a single underlying investment fund. Target date funds may allocate assets among cash/money market funds, fixed income investments, real estate investments, domestic equity investments, international equity investments, and other investments that the Board determines are suitable. The Board may change the investment options and/or the underlying investment funds, consistent with this Policy.

The asset allocation methodology and construction of the target date retirement fund glidepaths are reviewed, evaluated, and approved, at a minimum, on an annual basis, for suitability and appropriateness to current and prospective investors.

The Board shall demonstrate care in selecting the investment options and structure of the underlying investment funds that best matches the return, risk, diversification, liquidity, and cost requirements associated with each investment option.

The specific underlying investment funds chosen by the Board must have appropriate investment characteristics and be managed by organizations that, by their record and experience, have demonstrated their investment expertise. Such underlying investment funds shall also meet the following criteria:

- A. Be well diversified;
- B. Have acceptable volatility, when compared to an appropriate peer group and benchmark;
- C. Have sufficient liquidity;
- D. Have reasonable fees and expenses; and
- E. Meet all other relevant requirements set forth in this Policy.

7.1 Review of Investment Policy

The Board shall review this Policy at least annually and make necessary or appropriate amendments. The Board may amend this Policy at any time in writing and upon reasonable notice to all applicable parties.

The Board encourages the external investment consultant, Treasurer, and Participants to make recommendations to the Board regarding appropriate changes to this Policy.

7.2 Review of Investment Funds

The Board or its designee will review the underlying investment funds at least once a year. The reviews will focus on the following topics:

- A. Adherence to this Policy;
- B. Material changes in the structure of any underlying investment funds, such as those caused by changes in investment philosophy and personnel, or by acquisition or loss of major accounts; and

C. Comparison of each underlying investment fund's performance to stated benchmarks and/ or peer group.

The Board or its designee has the ability to add, remove, or replace investment options and funds as appropriate at any time.

7.3 Watch List

At its discretion, the Board, or its designee, may place an underlying investment fund on a list of funds that will be subject to more frequent monitoring ("Watch List"). However, Watch List status is not a required precursor to termination of an underlying investment fund, and it should not be used as a means to change the investment methodology of an investment manager.

7.4 Emergency Changes

The final authority to replace investment options and/or underlying investment funds under the Secure Choice investment framework shall be vested with the Board. However, in the instances that material events occur such as, but not limited to, the departure of a fund's investment personnel or its parent firm's senior executives, a sudden drop of seven percent (7%) in market value in a single trading session, or allegations of fraudulence and misrepresentation ("Material Events"), and the Board is unable to meet within twenty-four (24) hours of the Material Event to make responsive investment changes, the Board has delegated authority to the Treasurer to make investment changes pursuant to this Policy. The Treasurer, in consultation with the external investment consultant, may only replace underlying investment funds with similar types of investment funds or a capital preservation fund. At its next Board meeting, which shall be scheduled no later than thirty (30) days after any such changes, the Board shall a) ratify any changes made by the Treasurer, or b) ratify any changes made by the Treasurer and make additional changes to the underlying investment funds.

7.5 Standard of Performance

In consideration of Secure Choice's investment philosophy, Principles, and investment objectives, market/benchmark indices will be used to evaluate investment performance.

8.0 Investment Options

Initially, Secure Choice intends to offer the following investment options:

- A. Target Retirement Date Funds;
- Capital Preservation Fund; Β.
- C. Growth Fund; and
- D. Conservative Fund.
 - Participant contributions will be directed into a capital preservation investment selected a) by the Board during the account revocation period. As of the close of business on the last day of the revocation period (or the first day the New York Stock Exchange is open for trading, if later) the existing balance in the account will be invested in the Default Investment Option ("DIO") selected by the Board unless a participant has provided an alternate investment election. Participant contributions made subsequent to the end of the revocation period will be directed into the DIO at the default contribution rate approved by the Board, unless a participant has provided an alternate investment election. The Board shall review the DIO at least annually and make necessary or appropriate changes.

Secure Choice may offer additional investment options and/or underlying investment funds in the future, at the discretion of the Board.

8.1 Target Retirement Date Funds

The target retirement date funds are intended to provide Participants with an asset allocation that changes dynamically over time and emphasizes asset growth for younger Participants and shifts towards income generation and asset preservation as Participants age. The target retirement date funds will be highly diversified and include a blend of asset classes. Performance and volatility expectations will vary, based on the asset allocation and risk profile of each fund in the target date series.

8.2 Capital Preservation Fund

The capital preservation fund is intended to preserve capital and provide Participants the potential for income, consistent with cash and high quality short-term securities. Risk, as measured by risk to principal and the volatility of returns, is intended to be very low. Due to its emphasis on safety, the fund may not provide protection against inflation and may retain the possibility of liquidity and credit risk.

8.3 Growth Fund

The growth fund investment option is intended to provide Participants long-term growth of capital through investments in large capitalization U.S. common stocks. Risk, as measured by the volatility of returns, is expected to be moderate to high. Current income will not be a primary objective of this investment option.

8.4 Conservative Fund

The conservative fund is intended to be a passively managed portfolio of high quality government, corporate and mortgage-related bonds. The U.S. Core Fixed Income Index Fund's maturity, duration, yield and overall risk levels are intended to be consistent with the domestic bond market as a whole. Risk, as measured by the volatility of returns, is expected to be low to moderate. Current income will be a primary objective of this investment option.

8.5 Overview of the Investment Options

The investment objectives, primary investments, levels of expected risk, and benchmarks/peer groups for the investments options within Secure Choice are shown in the tables below.

Table 1 - Target Retirement Date Investment Funds		
Category	Default Investment Option	
Investment Option	Target Retirement Date Funds	
Objectives	The objective of this investment option is to invest in equity, fixed income and/or money market instruments using asset allocations targeting investment time horizons based on the Participant's expected retirement date. Investment returns are expected to be derived from current income and/or capital appreciation, based on the target allocation of the particular fund.	
Primary Investments	Diversified Asset Classes	
Expected Risk	Moderate to high, based on fund selected by Participant	
Benchmark	S&P Target Date Index Series	

Table 1 - Target Retirement Date Investment Funds

Peer Group

Morningstar Category U.S. Fund Target Date Series

Table 2 - Growth Fund	
Category	Growth Fund
Investment Option	Growth Fund
Objectives	The objective is to passively invest in the common stock of large capitalization U.S. companies. The investment strategy intends to fully replicate the market capitalization weighting of the S&P 500 stock index. Investment returns are expected to be derived primarily from capital appreciation and, to a lesser degree, dividend income.
Primary Investments	U.S. Large Cap Equity
Expected Risk	High
Benchmark	S&P 500 Index
Peer Group	Passive U.S. Large Cap Equity Universe
Table 3 - Conservative Fund	
Category	Conservative Fund
Investment Option	Conservative Fund
Objectives	The objective is to passively invest in a passive mix of government, corporate and mortgage bonds and similar instruments. Credit quality is very high, helping to preserve capital. The maturity of the portfolio is longer than a money market fund, offering a higher yield on investments.
Primary Investments	U.S. Government, Corporate and Mortgage Bonds
Expected Risk	Low to moderate
Benchmark	Bloomberg Barclays Aggregate Bond Index
Peer Group	Core Fixed Income Portfolio Universe
Table 4 - Capital Preservation Fund	
Category	Capital Preservation Fund
Investment Option	Capital Preservation Fund
Objectives	The objective is to achieve stability of principal through investment in U.S. dollar-denominated money market securities.
Primary Investments	U.S. government securities, certificates of deposits and time deposits of U.S. and foreign banks; commercial paper and other high-quality obligations of U.S. or foreign companies; asset-backed securities, including asset-backed commercial paper; mortgage-related securities; and repurchase agreements.
Expected Risk	Low
Benchmark	U.S. Treasury 3-Month Bill
Peer Group	Morningstar Category Prime Money Market

Sustainability Investment Policy Statement

1.0 Purpose

This document sets forth the Sustainability ("Sustainability") Investment Policy ("Policy") for the Office of the Illinois State Treasurer ("Treasurer").

The purpose of the Policy is to outline the sustainability factors that shall be applied by the Treasurer's internal and external investment holdings in evaluating investment decisions and ongoing business relationships.

This Policy is designed to allow for sufficient flexibility in the execution of sustainability investment responsibilities while setting forth specific sustainability factors and industry-recognized best practices that are relevant to the Treasurer's investment portfolio and the evolving marketplace.

The Treasurer establishes and executes this Policy in accordance with applicable local, state, and federal laws.

2.0 Authority

Pursuant to the State Treasurer Act (15 ILCS 505), Deposit of State Moneys Act (15 ILCS 520), and the Public Fund Investment Act (15 ILCS 235), the Treasurer is authorized to serve as the fiscal agent for public agencies and specific program participants for the purpose of holding and investing assets.

Pursuant to the Illinois Sustainable Investing Act (30 ILCS 238), the Treasurer shall prudently integrate sustainability factors into its investment decision-making, investment analysis, portfolio construction, risk management, due diligence and investment ownership in order to maximize anticipated financial returns, minimize projected risk, and more effectively execute its fiduciary duty.

3.0 Philosophy

The Treasurer seeks to invest all funds under its control in a manner that provides the highest riskadjusted investment return for beneficiaries using authorized instruments. To achieve this objective, the Treasurer has a responsibility to recognize and evaluate risk factors that may have a material and relevant financial impact on the safety and/or performance of our investments.

Thus, consistent with achieving the investment objectives set forth herein, the Treasurer and its agents shall prudently integrate sustainability factors into its investment decision-making, investment analysis, portfolio construction, risk management, due diligence and investment ownership in order to maximize anticipated financial returns, minimize projected risk, and more effectively execute its fiduciary duty.

Sustainability factors shall be implemented within a framework predicated on the following:

- Integration of Material Sustainability Factors in Internally and Externally Managed Investment Programs – Prudent integration of material sustainability factors, including, but not limited to, (1) corporate governance and leadership, (2) environmental factors, (3) social capital, (4) human capital, and (5) business model and innovation, as components of portfolio construction, investment decision-making, investment analysis and due diligence, prospective value proposition, risk management, and investment ownership in internally and externally managed investment programs of the Treasurer, given that these tangible and intangible factors may have material and relevant financial impacts.
- **Regular Evaluation of Sustainability Factors –** Recurring annual evaluation, at a minimum, of sustainability factors to ensure the factors are relevant to the evolving marketplace.

- **Active Ownership** Attentive oversight of investment holdings to address sustainability risks and opportunities through the exercise of proxy voting rights and direct engagement with entities, such as investment funds, portfolio companies, government bodies, and other organizations.
- **Additional Relevant and Financially Material Factors** Consideration of other relevant factors such as legal, regulatory, and reputational risks that contribute to an optimal risk management framework and are necessary to protect and create long-term investment value.

The sustainability analysis adds an additional layer of rigor to the fundamental analytical approach and can be used to evaluate past performance and be used for future planning and decision-making. Sustainability accounting has both confirmatory and predictive value, thus, it can be used to evaluate past performance and be used for future planning and decision-making. As a complement to financial accounting, it provides a more complete view of an investment fund or portfolio company's performance on material factors likely to impact its long-term value.

4.0 Corporate Governance And Leadership Factors

The Treasurer supports board accountability, transparency, sensible executive compensation programs, robust shareholder rights, and ethical conduct as key governance factors. The Treasurer advocates for policies and practices in support of these factors. Corporate governance and leadership factors also involve the management of issues that are inherent to the business model or common practice in the industry and that are in potential conflict with the interest of broader stakeholder groups (e.g., government, community, customers, and employees), and therefore create a potential liability or, worse, a limitation or removal of a license to operate. This includes compliance, and regulatory and political influence.

a) Board Accountability

The board of directors is elected by the company's shareholders and is accountable to them. The role of the board is to represent shareholders' interests in their oversight of corporate management.

The board of directors must maintain a level of independence from management to exercise proper oversight. The Treasurer considers an independent director to be one who: (1) is not an executive of the company, (2) does not have direct familial ties with executive management, (3) does not have significant business ties to the company, and (4) is not a significant shareholder.

b) Board Diversity

Research demonstrates that a diverse board of directors is better equipped to ensure multiple perspectives are considered and better positioned to enhance long-term company performance within a marketplace defined by extensive diversity and multiculturalism. Diversity is inclusive of gender, race/ethnicity, skill sets, professional backgrounds, and LGBT (lesbian, gay, bisexual, and transgender) status.

c) Transparency

With due respect to proprietary information, companies should strive to be transparent in their business operations. Disclosure concerning matters of shareholder or public interest, such as those items outlined in this Policy, provides useful information and mitigates risks inherent with undisclosed matters.

Transparency and accuracy in the reporting of fees to the Treasurer from service providers is also essential to secure competitive rates.

d) Sensible Executive Compensation Programs

Excessive executive compensation programs may signal board entrenchment and exacerbate income inequality. Executive compensation should be reflective of company performance and within a reasonable range of compensation levels at industry leading companies.

The Treasurer believes an annual vote on executive compensation is a better option than a biennial or triennial vote because it affords shareholders the opportunity to provide the company's compensation committees more timely feedback about the appropriateness of executive pay levels, which typically are decided on an annual basis.

e) Robust Shareholder Rights

Shareholders should be given tools to convey their perspectives to the board of directors, which serves as their representative body. Tools that provide shareholders with the appropriate mechanisms for communication include the ability to (1) call a special meeting, (2) act by written consent, and (3) have access to the proxy to nominate their own candidate(s) for the board assuming certain threshold requirements.

In addition, a majority voting standard for the election of directors ensures that directors have the confidence of their shareholders.

Boards of directors should also be declassified to enable shareholders to weigh-in on each director on an annual basis.

f) Ethical Conduct and Business Practices

Companies conducting business with or in receipt of investments from the Treasurer must comply with all laws and regulations under which they are governed. Further, the Treasurer expects companies to meet (if not exceed) all applicable ethical and professional standards of conduct.

Companies that seek short-term profits by taking disreputable or anti-social actions may risk long-term sustainability. Prior corporate scandals have clearly demonstrated that profiting from harm caused to others impacts a company's reputation and bottom line. The Treasurer expects companies to operate within the bounds of the law and ethical norms, particularly when it comes to responsible drug pricing, safe working conditions, and the sale and distribution of drugs, weapons and other products and services that may cause harm.

g) Systemic Risk Management

The increased globalization and interconnectedness of the marketplace has become a central concern of state, federal, and international regulators. This is particularly relevant to companies in the financial sector and insurance industry, with many designated or at-risk of being designated as systemically important institutions. This designation can subject firms to stricter regulatory standards, credit limitations, and increased oversight by government officials. In an effort to demonstrate how these risks are being managed, companies should enhance their disclosures of key metrics, risk exposures, and additional aspects of systemic risk management.

h) Management of the Regulatory Environment and Political Influence

A company's approach to engaging with regulators and lawmakers may have the potential for long-term adverse or opportunistic impacts on investors. While lobbying and political contributions can benefit the strategic interests of a company, board-level policies and processes should exist to ensure that such activities are aligned with shareholders' longterm interests, especially in cases where conflicts may exist between corporate and public interests. While shareholders understand that corporate participation in the political processes

can benefit companies strategically and contribute to value creation, lobbying and corporate political giving has the potential to create risks to shareholder value through reputational harm and through undesirable reactions by employees and customers. Companies should have appropriate internal controls in place to monitor, manage, and disclose political contributions and related risks, as well as to ensure that corporate participation in lobbying and political activities effectively aligns with the long-term strategy and shareholders' interest.

i) Critical Incident Risk Management

A company's use of risk management systems, scenario-planning, and business continuity planning can help to identify, minimize, and/or prevent the occurrence of high-impact incidents that may affect shareholder value. Companies should develop and disclose critical incident risk management plans, including relevant safety systems, technology controls, and workforce protections, to better inform investors as to the implications of such events occurring and the potential long-term impacts to the company and its shareholders.

5.0 Environmental Factors

Environmental stewardship is a shared responsibility. Furthermore, environmental and climate-related factors may have adverse financial impacts on the Treasurer's investment portfolio. Accordingly, the Treasurer recognizes that impacts on the environment, either through the use of non-renewable natural resources as inputs to the factors of energy production or through harmful releases into the environment are key factors for consideration in identifying a company's value proposition and risk exposures.

a) Greenhouse Gas Emissions

Greenhouse gas emissions contribute to climate change, and create additional regulatory compliance costs and risks due to climate change mitigation policies. Companies that cost-effectively reduce greenhouse gas emissions from their operations by implementing industry-leading technologies and processes can create operational efficiency. They can mitigate the impact on value from increased fuel costs and regulations that limit — or put a price on — carbon emissions, which are occurring as regulatory and public concerns about climate change are increasing in the U.S. and globally.

b) Air Quality, Energy and Fuel Management

Companies should consider how the environment and related regulation will positively or negatively impact operations and vice versa. Routine assessment of the nexus of operations, natural resource dependency, and the environment may be communicated to investors through sustainability reports. Quantitative reporting on environmental risks, policies, performance, and goals assures investors that companies are aware of potential opportunities and/or risks and are seeking to act upon them appropriately.

c) Water and Waste Management

Impacts of water-intensive production and potential contamination of water resources include higher costs, liabilities, and lost revenues due to curtailment or suspension of operations. Similarly, companies that reduce, recycle, and effectively manage their waste streams lower their regulatory and litigation risks, remediation liabilities, and operating costs.

d) Climate Competence

Climate change has serious risk implications for investors and the businesses in which they invest. Shifts in temperature, weather patterns, and rising sea levels impact supply chain, consumer demand, physical capital, and communities. Extreme weather events are

SUSTAINABILITY INVESTMENT POLICY • 2020

occurring on a more frequent basis and with increasing intensity. Events such as droughts, floods, and storms may lead to scarce resources and disruptions in operations and workforce availability. A company's awareness of environmental risks and opportunities may have a significant impact on its operational capacity, financial position, and long-term value creation. With new environmental technologies, regulations, and business strategies rapidly developing (e.g., carbon pollution regulations and energy efficiency opportunities), it is important that companies maintain the knowledge and innovation to adapt and capitalize on these evolving changes. This may include, among other strategies, maintaining a board member or senior executive with expertise or ample experience with environmental science and technology.

6.0 Social Capital Factors

Social capital factors address the management of relationships with key outside parties, such as customers, local communities, the public, and the government. They may impact investment returns, particularly if companies become involved in controversies that pose risks to their reputation. Human rights, access and affordability, customer welfare, data security and customer privacy, fair disclosure and labeling, and fair marketing and advertising, and community reinvestment are key social capital factors that warrant attention.

a) Human Rights

Companies have a legal duty to adhere to internationally recognized labor and human rights standards. Beyond the legal requirements, companies risk losing their social license to operate if they contribute to human rights abuses throughout their supply chain. The United Nations' "Guiding Principles on Business and Human Rights" sets out corporations' responsibility to respect human rights. Companies should regularly assess and seek to minimize any negative impact caused by their operations.

b) Consumer Welfare

Companies have a material interest to provide products and services that do not expose their customers to undue physical or mental harm, deception, manipulation, exploitation, or unlawful conduct. This can expose companies to significant legal, regulatory, reputational, or other financial risks that jeopardize shareholder value. In addition, research demonstrates that companies that employ socially responsible business practices have the potential to create several distinct forms of value for customers, including positive marketing outcomes and subsequent financial performance. As such, this enhances firm value and long-term shareholder value.

c) Product Quality, Safety, and Labeling

Companies have a material interest in ensuring the safety, proper labeling, and quality of their products. Companies that limit the incidence of safety, deceptive marketing, or other product claims will be better positioned to reduce regulatory, legal, and reputational expenses and protect shareholder value. Conversely, companies with poor quality, safety, and labeling standards may experience revenue loss due to damaged reputation, product recalls, lawsuits, or fines.

d) Data Security and Consumer Privacy

Consumers trust companies with their personal and financial data. Companies that prevent data breaches and effectively manage data security and consumer privacy avoid harming brand value, reduce contingent liabilities, and maintain market share. Furthermore, companies that address data security threats and vulnerabilities through prevention, detection, and remediation are better positioned for customer acquisition and retention and may reduce extraordinary expenses from breaches of data security.

e) Community Relations and Community Reinvestment

Community relations are a fundamental, strategic aspect of business for public and private corporations. They are not only a barometer of image and market presence across the world. It helps attract and retain top employees, positions itself positively among customers and, increasingly improves its position in the market. Positive, proactive community relations can translate into improved financial performance.

The Treasurer wants to encourage an open and effective banking system that grows local communities and boosts Illinois' economy. Pursuant to the Deposit of State Moneys Act (15 ILCS 520/16.3), the Treasurer is authorized to consider a financial institution's record and current level of financial commitment to its local community when deciding whether to deposit State funds in that financial institution. As such, the Treasurer shall consider applicable firms' level of community reinvestment when undertaking investment decision-making.

Furthermore, all banking and financial firms seeking to transact in investment activity with the Treasurer shall possess a minimum Community Reinvestment Act (CRA) rating of Satisfactory.

f) Access & Affordability

A company's ability to ensure broad access to its products and services, specifically in the context of underserved markets and/or population groups, can contribute to long-term value creation or expose the company adverse reputational, regulatory, or legal impacts. This includes the management of issues related to universal needs, such as the accessibility and affordability of health care, financial services, utilities, education, and telecommunications.

7.0 Human Capital Factors

Companies that consider their workforce to be an important asset to deliver long-term value should manage their human capital with as much care and analytical insight as they manage their tangible and financial capital. It includes issues that affect the productivity of employees, such as employee engagement, diversity, incentives and compensation, as well as the attraction and retention of employees in highly competitive or constrained markets for specific talent, skills, or education. Employers should respect the right of their workers to organize under collective bargaining agreements and should provide a working environment that upholds health and safety standards.

a) Labor Relations and Labor Practices

Companies benefit from taking a long-term perspective on managing human capital. This relates to practices involving fair compensation, workers' rights, worker health and safety, and workforce productivity enhancements through skills and capacity building, research and development, and capital investments. Companies that subvert the law of widely adopted international standards for labor practices are exposed to operational, legal, regulatory, and reputational risks that may create roadblocks for both its existing operations as well as efforts to expand to other markets. Conversely, companies with fair labor policies and practices may be at a competitive advantage in attracting and employing an effective workforce, leading to a healthy company culture, stronger customer loyalty, increased revenue, and reduced costs.

b) Employee Recruitment, Development, and Retention

The evolution of U.S. business into a true service-based economy has led many companies to espouse that their employees are their most valuable asset. As key contributors to value creation, skilled workers are highly sought after, and many companies face challenges recruiting and retaining those assets. Shortages in skilled domestic employees have created intense competition to acquire and maintain highly skilled employees, as evidenced by

high employee turnover rates. Companies that improve employee compensation, benefits, training, and engagement are likely to improve retention and productivity, which positively contributes to profitability and long-term value creation.

c) Equity, Diversity and Inclusion

The U.S. population is undergoing a massive demographic shift, with an increase in minority populations. Companies can benefit from ensuring that their company culture and hiring and promotion practices embrace the building of a diverse workforce at management and lower-ranking positions. Companies that respond to this demographic trend and employ staff who will recognize the needs of these populations may be better able to capture demand from these segments, which can provide companies a competitive advantage.

8.0 Business Model & Innovation Factors

The impact of sustainability issues on innovation and business models including corporate strategy and other innovations in the production process are integral to a company's financial and operating performance. The ability of a company to plan and forecast viable opportunities and risks to its business model is critically important to its ability to create long-term shareholder value.

a) Lifecycle Impacts of Products and Services

Companies face increasing challenges associated with environmental and social externalities attributed to product manufacturing, transport, use and disposal. Rapid obsolescence of products exacerbates the externalities. Addressing product lifecycle concerns such as hazardous material inputs, energy efficiency, and waste, particularly through product design and end-of-life management could contribute to increased shareholder value through improved competitive positioning, greater market share, and lower regulatory, demand, and supply chain risks.

b) Business Model Resilience

A company or industry's capacity to manage risks and opportunities related to social, environmental, and political transitions can positively or adversely impact long-term investors. Long-term business model planning ensures that companies are responsive to evolving environmental, social, and political conditions that may fundamentally alter business models and shareholder value. This includes, for example, responsiveness and disclosure related to the transition to a low-carbon economy and the growth of new markets among underserved populations.

c) Supply Chain Management & Materials Sourcing

Supply chain management and sustainable materials sourcing is crucial for companies to prevent operational disruptions, avoid legal or regulatory action, protect brand value, and improve revenues. Sourcing from suppliers that have high quality standards, employ environmentally sustainable methods, honor labor rights, and avoid socially damaging practices better positions companies to protect themselves from supply disruptions and maintain shareholder value. In addition, appropriate supplier screening, monitoring, and engagement is necessary to ensure continued future supply and to minimize potential lifecycle impacts on company operations. Furthermore, it is important that companies manage the resiliency of materials supply chains to avoid disruptions and long-term risk exposures, including developing and disclosing plans for product design, maximizing resource efficiency in manufacturing, making R&D investments in substitute materials, using recycled or renewable materials, and/or reducing the use of key materials.

9.0 Divestment

The Treasurer opposes any policy or strategy that would direct the Treasurer to sell an individual or

group of securities in order to achieve a goal that is not primarily investment-related. The Treasurer may consider divesting only in cases where the financial or reputational risks from a company's policies or activities are so great that maintaining the investment security is no longer prudent.

The Treasurer firmly believes that active and direct engagement is the best way to resolve issues and risk factors. The Treasurer's policy of engagement over divestment is based on several key considerations: (1) divestment would eliminate our standing and rights as a shareholder and foreclose further engagement; (2) divestment would likely have a negligible impact on portfolio companies or the market; (3) divestment could result in increased costs and short-term losses; and (4) divestment could compromise the Treasurer's investment strategies and negatively affect performance. For these reasons, we believe that divestment does not offer the Treasurer an optimal strategy for changing the policies and practices of portfolio companies, nor is it the best means to produce long-term value.

10.0 Potential Actions

It is necessary to remain informed about issues that are likely to be of interest to other investors during the review process, including the Treasurer. The total mix of information available through the existence of, or potential for, impacts on factors include: (1) direct financial impacts and risk; (2) legal, regulatory, and policy drivers; (3) industry norms, best practices, and competitive drivers; (4) stakeholder concerns that could lead to financial impact; and (5) opportunities for innovation.

Potential actions will identify issues that can or do affect operational and financial performance by analyzing the three primary drivers of financial impact: (1) revenues and costs; (2) assets and liabilities; and (3) cost of capital or risk profile. Revenue in market size or pricing power of a company will be tracked to identify trends. Costs that can impact a company's profitability include recurring costs such as COGS, R&D, CAPEX or any other capital expenditures will be monitored. Issues, like climate change, that can impair tangible and intangible assets, such as PP&E and brand value are part of the review. Sustainability issues have the potential to create contingencies and provisions, or impact pensions and other liabilities and must be part of the overall assessment. The financial condition of a company can be impacted by sustainable factors that will raise the risk profile and create uncertainty in time capital needs.

The Treasurer may undertake various activities to advance the aforementioned key sustainability factors, including, but not limited to:

- 1. **Internal and External Investment Management –** Prudently integrating sustainability criteria as components of portfolio construction, investment decision-making, investment analysis and due diligence, prospective value proposition, risk management, and investment ownership for internally-managed and externally-managed investment programs;
- 2. **Proxy Voting –** Casting proxy votes in accordance with fiduciary duty and within policy guidelines;
- 3. **Engagements** Engaging corporate decision-makers directly on sustainability risks and opportunities to protect shareholder value;
- 4. **Shareholder Proposals –** Submitting shareholder proposals to companies for inclusion in the annual stockholders' general meeting;
- 5. **Policy Advocacy** Weighing in on the public policymaking process as it pertains to the investment landscape generally and sustainability issues specifically; and
- 6. **Coalitions** Working in coalition with other institutional investors and with thought-leadership organizations.

SUSTAINABILITY INVESTMENT POLICY • 2020

State Agency Investment Policy Statement

(For Investments Not Under the Control of the Illinois State Treasurer's Office)

1.0 Policy

Under this instrument, State Agency Investment Policy Statement For Investments Not Under the Stewardship of the Illinois State Treasurer's Office ("Policy"), it is the policy of the Illinois State Agency ("Agency(s)") to invest all moneys (collectively, the "State Agency Investment portfolio") in a manner that will provide safety to the principal investment, meet the State Agency daily cash flow demands, and seek the highest risk-adjusted investment return, using authorized instruments and supporting community development efforts, in accordance with all State statutes governing the investment of public funds.

This Policy applies to all investments entered into on or after the adoption of this instrument. Investments made prior to the adoption of this Policy will continue to be governed by the policy in effect that the time such investments were made, until the maturity or selling of such investments.

This Policy applies to any Agency investment not under the stewardship of the Illinois State Treasurer's Office for which no other specific investment policy exists.

2.0 Objective

The primary objective in the investment of State Agency Investment portfolio is to ensure the safety of principal. In addition, it is the Agency's objective to manage liquidity for payment of the Agency's financial obligations and provide the highest investment return, using authorized instruments, while prudently exercising sustainable stewardship in its investment decision-making.

2.1 Safety

The safety of principal is the foremost objective of the state agencies investments. State Agency Investments shall be undertaken in a manner that seeks to ensure the preservation of capital in the portfolio. To achieve this objective, diversification, as defined in Section 9.0 of this Policy, and investment stewardship is required to ensure that the State Agency prudently manages market, operational, reputational, financial, legal, sustainability, interest rate, and credit risks.

2.2 Liquidity

The State Agency Investment portfolio shall remain sufficiently liquid to enable the State Agency to meet all operating and cash flow requirements that might be reasonably projected.

2.3 Return on Investment

The State Agency Investment portfolio shall be designed and constructed to obtain the highest available risk-adjusted return, given the objectives of safety of principal and liquidity. The State Agency's designated investment officer shall seek to obtain the highest available return, using authorized investments during budgetary and economic cycles as mandated by Section 1.0 of this Policy. When the State Agency deposits funds in support of community development efforts, the rate of return may include benefits other than direct investment earnings, as authorized by Section 7 of the Deposit of State Moneys Act (15 ILCS 520/7).

The rate of return achieved on the State Agency Investment portfolio shall be measured at regular intervals against relevant industry benchmarks to determine the effectiveness of investment decisions in meeting investment goals. The benchmarks shall be reviewed a minimum of every two (2) years to ensure accuracy and relevance.

2.4 Sustainability

The State Agency seeks to invest all funds under its control in a manner that provides the highest risk-adjusted investment return using authorized instruments. Pursuant to the Illinois Sustainable Investing Act (30 ILCS 238/1 et seq.), the State Agency shall prudently integrate sustainability factors into its investment decision-making, investment analysis, portfolio construction, risk management, due diligence and investment ownership in order to maximize anticipated financial returns, minimize projected risk, and more effectively execute its fiduciary duty. As such, the State Agency and its agents shall prudently integrate sustainability factors into its investment processes.

The sustainability analysis adds an additional layer of rigor to the fundamental analytical approach and helps assess the reliability of future cash flows and debt repayments. Similar to financial accounting, sustainability accounting has both confirmatory and predictive value, thus, it can be used to evaluate past performance, future planning and decision-making. As a complement to financial accounting, it provides a more complete view of an investment fund or portfolio company's performance on material factors likely to impact its long-term value.

Sustainability factors may include, but are not limited to, the following:

- a) Corporate governance and leadership factors, such as the independence of boards and auditors, the expertise and competence of corporate boards and executives, systemic risk management practices, executive compensation structures, transparency and reporting, leadership diversity, regulatory and legal compliance, shareholder rights, and ethical conduct.
- b) Environmental factors that may have an adverse or positive financial impact on investment performance, such as greenhouse gas emissions, air quality, energy management, water and wastewater management, waste and hazardous materials management, and ecological impacts.
- c) Social capital factors that impact relationships with key outside parties, such as customers, local communities, the public, and the government, which may impact investment performance. Social capital factors include human rights, customer welfare, customer privacy, data security, access and affordability, selling practices and product labeling, community reinvestment, and community relations.
- d) Human capital factors that recognize that the workforce is an important asset to delivering long-term value, including factors such as labor practices, responsible contractor and responsible bidder policies, employee health and safety, employee engagement, diversity and inclusion, and incentives and compensation.
- e) Business model and innovation factors that reflect an ability to plan and forecast opportunities and risks, and whether a company can create long-term shareholder value, including factors such as supply chain management, materials sourcing and efficiency, business model resilience, product design and life cycle management, and physical impacts of climate change.

The State Agency shall develop policy guidelines to integrate material sustainability risks relevant to particular financial products, investment funds, companies, and government bodies, which shall be provided to internal and external investment managers to factor into their investment decision-making. The policy guidelines for integrating sustainability factors shall be reviewed and updated a minimum of every two (2) years to ensure consistency within the rapidly evolving global economy. The State Agency's investment officers shall identify and select authorized investment options that

meet the State Agency's criteria for sustainable investing opportunities and risk parameters and fall within the framework of the investment objectives.

3.0 Ethics And Conflicts Of Interest

Authorized investment officers and employees in policy-making positions shall refrain from personal business activity that could (a) conflict, or give the appearance of a conflict, with proper execution of the investment program or (b) impair their ability to make impartial investment decisions. Such individuals shall disclose to the State Agency any material and relevant financial interests, as determined by the State Agency, in financial institutions that conduct business within the State, and they shall further disclose any personal financial investment positions that could be related to the performance of the State Agency Investment portfolio. In addition, such individuals shall subordinate their personal investment transactions to those of the State Agency Investment portfolio, particularly with regard to the time of purchases and sales.

4.0 Authorized Brokers/Dealers And Financial Institutions

Authorized investment staff shall utilize the State Agency approved list of broker/dealers and financial institutions when selecting institutions to provide investment services.

The security brokers/dealers shall be selected a according to their creditworthiness and their financial significance in the State, which shall be measured in terms of the location of the broker/dealer's corporate office, the number of full-time employees, the size of its payroll, or the extent that the broker/dealer has an economic presence in the State. The list may include "primary" dealers or regional dealers who qualify under Securities and Exchange Commission Rule 17 CFR § 15Cc3-1 (Net Capital Requirements for Brokers or Dealers).

All broker/dealers interested in becoming qualified parties for the investment transactions must supply the State Agency's authorized investment staff with the following documents or the equivalent acceptable to the State Agency, where applicable:

- a) Audited financial statements or a published Statement of Condition;
- b) Proof of minority-, woman-, disabled-, and/or veteran-owned or –managed broker/dealer status;
- c) A signed copy of the State Agency's account authorization agreement;
- d) Proof of National and State of Illinois registration;
- e) Completed Counterparty Questionnaire;
- f) Certification of notice and acknowledgment of this Policy; and
- g) Any other documentation deemed necessary by the State Agency.

If approved, a broker/dealer will be placed on a list of qualified parties for investment transactions. An annual review of the financial condition and registration of qualified parties will be conducted by the State Agency's authorized investment staff. More frequent reviews may be conducted if warranted.

The State Agency shall maintain a list of approved financial institutions, which shall be utilized by authorized investment officers. Pursuant to 15 ILCS 505/30, the State Agency shall review a financial institution's Community Reinvestment Act ("CRA") rating, record, and current level of financial commitment to the community prior to making a decision to utilize or determine the eligibility of such

financial institution. No State funds may be deposited in any financial institution, unless the institution has a current satisfactory or outstanding rating under the CRA.

State Agency funds may not be deposited in any financial institution unless the State Agency's investment staff have conducted a safety and soundness review of the financial institution by consulting various bank rating services. If the financial institution has not yet been rated by the bank rating services, the institution may be eligible for a deposit that at maturity will not exceed \$250,000. The amount and duration of deposits shall be based on the safety and soundness review, in accordance with guidelines established by the State Agency and the diversification limits set forth in Section 9.0 of this Policy. No public deposit may be made, except in a qualified public depository, as defined by the Deposit of State Moneys Act (15 ILCS 520/et seq.).

4.1 External Investment Consultants

To the extent that the State Agency deems it advisable to hire external investment consultants, it may do so in accordance with the State Agency's procurement rules at 44 III. Admin. Code § 1400.

4.2 Preference for Broker/Dealers Owned by Minorities, Women, Military Veterans, and Persons with Disabilities

Pursuant to 15 ILCS 505/30, it shall be the aspirational goal of the State Agency to use businesses owned by or under the control of qualified veterans of the armed forced of the United States, qualified service-disabled veterans, minority persons, women, or persons with a disability for not less than 25% of the total dollar of purchases of investment securities, including, but not limited to, the use of broker/dealers.

The terms "minority person", "woman", "person with a disability", "minority-owned business", "womenowned business", "business owned by a person with a disability", and "control" have the meanings provided in Section 1 of the Business Enterprise for Minorities, Women, and Persons with Disabilities Act (30 ILCS 575/1 et seq.). The terms "veteran", "qualified veteran-owned small business", "qualified service-disabled veteran-owned small business", "qualified service-disabled veteran", and "armed forces of the United States" have the meanings provided in Article 1 of the Illinois Procurement Code (30 ILCS 500/1 et seq.).

To the greatest extent feasible within the bounds of financial and fiduciary prudence, it is the policy of the State Agency to remove any barriers to the full participation in investment transactions afforded via the investment program by actively identifying and considering for hire brokers/dealers that provide proof of minority-, female-, disabled-, and/or veteran-owned or -managed status. The State Agency shall establish a process by which said specially claimed statuses are verified, and a review shall be conducted at fixed intervals to ensure that special statuses continue to apply.

4.3 Preference for Broker/Dealers Headquartered in Illinois

The State Agency shall seek to provide preference to qualified brokers/dealers that provide proof that their corporate headquarters is located in the State of Illinois. In doing so, the State Agency shall establish a process to verify the location of broker/dealers' corporate headquarters, and a review shall be conducted at fixed intervals to ensure that the Illinois-based location continues to apply.

5.0 Authorized And Suitable Investments

The following investments are authorized pursuant, subject to the Deposit of State Moneys Act (15 ILCS 520/22.5) and the Public Funds Investment Act (30 ILCS 235):

a. Federally guaranteed obligations that receive the full faith and credit of the United States of America ("United States") as to principal and interest;

- b. Obligations of agencies of the United States, as originally issued by the agencies. For purposes of this Section, the term "agencies of the United States" includes the following: federal land banks, federal intermediate credit banks, banks for cooperative, federal farm credit banks or any other entity authorized to issue debt obligations under the Farm Credit Act of 1971 as amended, the federal home loan banks and the federal home loan mortgage corporation, and any other agency created or supported through an Act of Congress and issues United States dollar- denominated debt;
- c. Obligations of instrumentalities of the United States, as originally issued by the instrumentalities. For the purposes of this section, the term "instrumentalities of the United States" is an instrumentality created or supported through an Act of Congress and issues United States dollar-denominated debt;
- d. Securities of a foreign government that are guaranteed by the full faith and credit of that government as to principal and interest and rated at one (1) of the three (3) highest classifications established by at least two (2) standard rating services, (i.e., not less than an A- long-term rating or equivalent rating), and only if the foreign government has not defaulted and has met its payment obligations in a timely manner on all similar obligations for at least 25 years prior to the time of acquiring those obligations;
- e. Interest-bearing bonds, at a price not to exceed par, issued by counties or municipal corporations of the State of Illinois, whether the interest earned thereon is taxable or tax-exempt under federal law. The bonds shall be registered in the name of the State of Illinois or held under a custodial agreement at a financial institution. The bonds shall be rated at the time of purchase atone (1) of the three (3) highest classifications established by at least one (1) standard rating service with nationally recognized expertise in rating bonds of states and their political subdivisions, (i.e., not less than an A- long-term rating or equivalent). The maturity or pre-refunded date(s) of the bonds authorized by this subsection shall, at the time of purchase, not exceed ten (10) years. Notwithstanding the foregoing, a longer maturity is authorized, if the State of Illinois has a put option to tender the bonds within ten (10) years from the date of purchase;
- f. Repurchase agreements of government securities having the meaning set out in the Government Securities Act of 1986 (15 U.S.C. § 780-5);
- g. Short-term obligations of either corporations or limited liability companies organized in the United States with assets exceeding \$500,000,000 and rated at the time of purchase at one of the two (2) highest classifications established by at least two (2) standard rating services (short-term rating of A-2 and above or equivalent). At the time of purchase, the maturity or pre-refunded date (s) shall not exceed two hundred and seventy (270) days to maturity;
- h. Long-term obligations of either corporations or limited liability companies organized in the United States that have a significant presence in the State of Illinois, with assets exceeding\$500,000,000, and rated at the time of purchase at one (1) of the three (3) highest classifications established by at least two (2) standard rating services, (upper medium grade for the long-term rating of A- and above or equivalent). At the time of purchase, the maturity or pre-refunded date(s) shall not exceed ten (10) years;
- i. Money market mutual funds registered under the Investment Company Act of 1940 (15 U.S.C. § 80a-1);

- j. Interest-bearing savings accounts, interest-bearing certificates of deposit, interest-bearing time deposits or any other investments constituting direct obligations of any bank as defined by the Illinois Banking Act (205 ILCS 5/1 et seq.);
- k. Dividend-bearing share accounts, share certificate accounts, or class of share accounts of a credit union chartered under the laws of the State of Illinois or the United States that maintains its principal office in the State of Illinois;
- I. Interest-bearing accounts for the deposit of funds in support of local community development efforts; and
- m. The Illinois Funds created under Section 17 of the State Treasurer Act (15 ILCS 505/17).

6.0 Investment Restrictions

The following restrictions apply to the State Agency Investment portfolio:

- a. Any investments not authorized by this or any other investment policy or applicable law are prohibited;
- b. Repurchase agreements may only be executed with approved financial institutions or broker/dealers that meet the State Agency's standards, which include mutual execution of a Master Repurchase Agreement adopted by the State Agency;
- c. Investments in derivative products and leveraging of assets through reverse repurchase agreements are prohibited;
- d. All qualified repurchase agreement dealers, commercial paper issuers, and corporate bond issuers must have a corporate headquarters, corporate office, or operating location in the State of Illinois and that location must retain full-time staff employed within the State of Illinois or the dealer must have a significant economic presence in the State of Illinois as determined by the State Agency;
- e. Commercial paper with a credit rating or evaluation that is derived from any factor other than the full faith and credit of the issuing institution and/or the guarantee of the parent company is prohibited;
- f. Obligations may not be purchased from a corporation or limited liability company that has been placed on the list of restricted companies by the Illinois Investment Policy Board under Section 1-110.16 of the Illinois Pension Code;
- g. Asset-backed securities and mortgage-backed securities of any kind are prohibited; and
- h. Investments may not be made in any savings and loan association unless a commitment by the savings and loan association, executed by the president or chief executive officer of that association, is submitted in the form required by Section 22.5 of the Deposit of State Moneys Act (15 ILCS 520/22.5).

7.0 Collateralization

The following shall apply:

All State deposits, and repurchase agreements shall be secured as required by the State Agency and provided for by the Deposit of State Moneys Act (15 ILCS520) and the State Agency's Acceptable

Collateral Listing, which may change from time to time. The State Agency may take possession and title to any securities held as collateral and hold such securities until it is prudent to dispose of them.

8.0 Custody And Safekeeping

The custody and safekeeping of collateral will be processed by Illinois financial institutions selected in compliance with the State Agency's procurement rules at 44 Ill. Adm. Code 1400. Financial institutions selected by the State Agency to perform custody and safekeeping services will be required to enter into a contractual agreement approved by the State Agency's General Counsel.

All security transactions entered into by the State Agency shall be conducted on a delivery-versuspayment ("DVP") or receipt-versus-payment ("RVP") basis. Securities shall be held by a safekeeping agent designated by the State Agency and evidenced by safekeeping receipts or a statement of holdings.

9.0 Diversification

The primary purpose of diversification in general is to control credit and market risk. State Agency Investment portfolio shall be diversified to mitigate the risk of loss resulting from concentration of assets in a specific maturity, a specific issuer, or a specific class of securities. In order to properly manage any risk attendant to the investment of State Agency assets, the State Agency Investment portfolio will observe the following diversification guidelines, at the time of purchase:

- a. The State Agency Investment portfolio shall seek to achieve diversification in the portfolio by distributing investments among authorized investment categories among financial institutions, issuers and broker/dealers.
- b. The State Agency Investment portfolio shall not hold time deposits that constitute more than 10% of any single financial institution's total deposits.
- c. No financial institution shall at any time hold more than \$100,000,000 of time deposits other than community development deposits, described in Section 7 of the Deposit of State Moneys Act (15 ILCS 520/7). Provided, however, that financial institutions that, as a result of a merger or acquisition, hold deposits that exceed \$100,000,000.00 may continue to be eligible to hold deposits that do not exceed the amount of deposits held on the date of the merger or acquisition.
- d. The State Agency Investment portfolio shall not hold obligations of corporations or limited liability companies that exceed 10% of the corporation's or the limited liability company's outstanding obligations.
- e. The State Agency Investment portfolio shall not hold obligations of a municipality's bonds that exceed 10% of the municipality's outstanding obligations.
- f. The State Agency Investment portfolio shall not be invested in more than 10% of each prime money market fund's assets (including all share classes) at any given time;
- g. The State Agency Investment portfolio shall not contain investments that exceed the following diversification limits. These limits will apply to the total assets in the State Agency investment portfolio at the time of origination or purchase. As maturities and or calls of instruments occur, these limits will be monitored and adjusted accordingly:

- i. With the exception of cash equivalents, treasury securities and time deposits, as defined in Section 5.0 of this Policy, no more than 55% of the State Agency Investment portfolio shall be invested in other investment categories;
- ii. No more than one-third (33%) of the State Agency Investment portfolio shall be invested in short-term obligations of corporations or limited liability companies as defined by section 5.0 (g) of this Policy;
- iii. No more than 5% of the State Agency Investment portfolio shall be invested in shortterm obligations of any one corporation or limited liability company as defined by Section 6.0(g) of this Policy;
- iv. No more than 20% of the State Agency Investment portfolio shall be invested in longterm obligations of corporations or limited liability companies as defined by Section 5.0(h) of this Policy;
- v. No more than 5% of the State Agency Investment portfolio shall be invested in long-term obligations of any one corporation or limited liability company as defined by Section 5.0(h) of this Policy
- vi. No more than 10% of the State Agency Investment portfolio shall be invested in municipal securities issued by counties or municipal corporations of the State of Illinois as defined by Section 5.0(e) of this Policy;
- vii. No more than 3% of the State Agency Investment portfolio shall be invested in any single issuer of municipal securities issued by counties or municipal corporations of the State of Illinois as defined by Section 5.0(e) of this Policy;
- viii. If invested in more than 3 prime money market funds, then no more than 33% of the portfolio's investments to prime money market funds may be placed with any one prime money market fund option;
- ix. No more than ³/₄ of 1% of the State Agency Investment portfolio shall be invested in foreign government securities, not to exceed a five (5) year maturity, as defined in Section 5.0(l) of this Policy;
- x. No more than 55% of the State Agency Investment portfolio shall be allocated to investments greater than two (2) years and less than or equal to three (3) years;
- xi. No more than 30% of the State Agency Investment portfolio shall be allocated to investments greater than three (3) years and less than or equal to four (4) years, not including foreign government securities;
- xii. No more than 15% of the State Agency investment portfolio shall be allocated to investments greater than four (4) years and less than or equal to five (5) years;
- xiii. No more than 10% of the State Agency Investment portfolio shall be allocated to investments greater than five (5) years and no less than or equal to ten (10) years;
- xiv. There shall be no limit to the percentage of the State Agency Investment portfolio that may be allocated to investments with a 0- to 2-year maturity band.

STATE AGENCY INVESTMENT POLICY • 2020

10.0 Internal Controls

The State Agency shall establish a system of internal controls and written operational procedures that shall be documented and filed with the State Agency's Chief Internal Auditor for review. The controls shall be designed to prevent the loss of public funds arising from fraud, employee error, misrepresentation by third parties, unanticipated changes in financial markets, or imprudent actions by authorized investment officers.

- a) Asset Allocation: The allocation of assets within investment categories authorized under Section 5.0 of this Policy shall be approved by the State Agency at least annually.
- b) Competitive Bidding: Authorized investment officers shall obtain competitive bids from at least three (3) broker/dealers prior to executing the purchase or sale of any authorized investments. Reverse inquiry investments, investments in a new issue, and investments defined under Sections 5(a)-(b) of this Policy purchased from the agency discount window are exempt from this provision.
- c) Certificates of Deposit: Authorized investment officers shall purchase certificates of deposit on the basis of a qualified financial institution's ability to pay a required rate of interest to the State Agency. Such rate is generally determined on the basis of Treasury or other appropriate market rates for a comparable term.

11.0 Liability

The standard of care to be used by authorized investment officers shall be the "prudent person" standard, which shall be applied in the context of managing an overall portfolio. Authorized investment officers, acting in accordance with written procedures and this Policy and exercising due diligence,will be relieved of personal liability for an individual security's credit risk or market price changes, provided deviations from expectations are reported in a timely manner and necessary action is taken to control adverse developments.

12.0 Reporting

As deemed necessary by the Executive Management of the State Agency, monthly reports shall be presented by the designated investment officer to Executive Management for its review. The monthly report shall contain sufficient information to enable Executive Management to review the investment portfolio, its effectiveness in meeting the needs of the Agency for safety, liquidity, rate of return, and diversification, and the general performance of the State Agency Investment portfolio. The following information shall be included in the monthly reports:

- a) The total amount of funds held by the State Agency;
- b) The current and historic performance of the portfolio as compared to benchmarks established by the State Agency;
- c) The asset allocation for the investments made by the State Agency;
- d) Any circumstances resulting in a deviation from the standards established in Section 9.0 of this Policy; and
- e) The impact of any material change in investment policy adopted during the month.

As deemed necessary by Executive Management of the State Agency, the State Agency shall provide performance reports in compliance with established industry reporting standards within six (6) months

after the adoption of this Policy. Such reporting standards shall be in accordance with Generally Accepted Accounting Principles ("GAAP").

13.0 Exceptions

The Executive Management of the State Agency may issue exceptions to this Policy provided that they do not conflict with applicable State statutes governing the use and investment of the State Agency Investment portfolio including, but not limited to, the Deposit of State Moneys Act and the Public Funds Investment Act, and any other applicable statutes and it is reasonably assured that deviating from this Policy is in the best interest of the taxpayers.

14.0 Emergency Powers

In the event of an emergency, the Executive Management of the State Agency may, subject to the express written approval of the Illinois State Treasurer's Office, invoke emergency powers and suspend any or all of the provisions of this Policy, provided that:

- a) The State Agency shall, even in the event that emergency powers are invoked, comply with all State statutes governing the use and investment of the State Agency Investment portfolio including, but not limited to, the Deposit of State Moneys Act, the Public Funds Investment Act and any other applicable statute;
- b) The State Agency reasonably believes that deviating from this Policy is in the best interest of the taxpayers; and
- c) Within thirty (30) days of invoking emergency powers the State Agency shall provide an explanation in writing to the Chief Internal Auditor of the State Agency, a copy of which shall be posted on the State Agency's website, that includes the following:
 - i. The date and time that the emergency powers were invoked;
 - ii. The date and time that emergency powers were repealed;
 - iii. The Section or Sections of this Policy that were affected by the emergency or use of emergency powers; and
 - iv. The reason for invoking emergency powers resulting in the deviation from this Policy.

15.0 Statutory References

Any statutory references in this policy shall include any amendments to or repeals of those statutes.

16.0 Amendments

The Illinois State Treasurer's Office reserves the right to amend this Policy at any time.

Proxy Voting Policy Statement

Proxy Voting Guidelines

The Illinois State Treasurer's Office ("Treasurer's Office") serves as trustee and administers the investment of state, local, and individual monies. For equity holdings, the Treasurer's Office maintains the right to vote by proxy on ballots and proposals presented at corporate annual meetings.

These Proxy Voting Guidelines ("Guidelines") have been approved and adopted by the Illinois State Treasurer's Office ("Treasurer's Office") for proxy voting on issues pertaining to corporate governance and financial performance. These Guidelines provide the framework for the proxy votes wherein the Treasurer's Office is eligible to cast a ballot.

The Guidelines are based on what the Treasurer's Office, through thorough evaluation and in consultation with Segal Marco Advisors, its corporate governance consultant, view as best practices in corporate governance and investment stewardship. Ultimately, the Treasurer's Office seeks to invest all funds under its control in a manner that provides the highest risk-adjusted return and promotes preservation of capital for beneficiaries using authorized instruments. To achieve this objective, the Treasurer's Office has a responsibility to vote by proxy on ballots and proposals that may have a prospective material and relevant financial impact on safety or performance of its investments.

Corporate Governance Philosophy

Specifically:

A 2015 Columbia Business School study, "Management Influence on Investors: Evidence from Shareholder Votes on the Frequency of Say on Pay," found, "Compared to firms adopting an annual frequency, firms following management's recommendation to adopt a triennial frequency are significantly less likely to change their compensation practices in response to an adverse say on pay vote, consistent with the notion that a less frequent vote results in lower management accountability."

A January 2015 study by McKinsey & Company, "Why Diversity Matters," found companies in the top quartile for gender or racial and ethnic diversity tend to report financial returns above their national industry medians.

Credit Suisse came to similar conclusions in its 2014 study, "Women's Positive Impact on Corporate **Performance.**" The financial services firm found "Greater gender diversity in companies' management coincides with improved corporate financial performance and higher stock market valuations."

A 2015 study by professors at The Wharton School and Boston College, *Passive Investors*, *Not Passive Owners*, that found passively managed mutual funds exert influence on firms' governance. The research also found the significant governance changes associated with the funds such as more independent directors, removal of takeover defenses and more equal voting rights improve firms' long-term performance.

A survey in 2000 by the World Bank of 200 institutional investors In the U.S., Europe, Asia and Latin America whose aggregate assets were valued at \$3.25 trillion revealed that 75% of the respondents considered corporate governance to be at least as important as financial performance when evaluating assets and 80% said they would pay more for shares of a well-governed company than a poorly-governed company with comparable financials. The good governance factors were: a majority of independent directors; formal evaluations of directors; company responsiveness to requests on governance issues; directors holding significant shares

of the company; and a large portion of director compensation being paid in stock.

A 2003 study of 1,600 major U.S. and foreign companies by Governance Metrics International that assessed businesses on 600 criteria (e.g., auditor independence, conflict of interest among top executives, potential share dilution from stock options, board independence, financial disclosure and internal controls) found that over three years, companies with the poorest governance ratings lost an average of 13% a year compared with a loss of 1.8% for all companies. Companies with good governance ratings beat those rated near the bottom for periods of over five and 10 years. The study concluded that superior governance does not necessarily generate superior returns, but inferior governance does evidence inferior returns.

A 2003 study in the Quarterly Journal of Economics, "Corporate Governance and Equity Prices," found that those firms with stronger shareholder rights had higher firm value, higher profits, higher sales growth and lower capital expenditures.

A 2004 Harvard University study found that classified boards are correlated with an economically significant reduction in firm value. The study applied a standard financial economic measure known as Tobin's Q (market value of assets divided by their book value) to more than 1,400 companies accounting for more than 90% of the total capitalization of the U.S. stock market. Having a classified board reduced a company's Tobin's Q value by an average of three to four per cent.

A 2004 study in Financial Analysts Journal found that as the number of outside directors on board and key committees increased, the likelihood of misdeeds decreased, which lends support to the corporate governance activists who argue that a substantial majority of independent outsiders is needed on boards to protect shareholders, not just the simple majority in the listing requirements of the New York Stock Exchange and NASDAQ. The study compared 133 companies accused of fraud from 1978-2001 with another sample of 133 no-fraud companies of similar size and in the same industries.

In 2005, an Institutional Shareholder Services study showed that companies with better corporate governance outperformed poorly-governed companies in return on investment, annual dividend yield, net profit margin and price-to-earnings ratio.

In 2006, Institutional Shareholder Services surveyed more than 300 large investors overseeing \$10.5 trillion in assets in 19 countries and found that: 94% of investors view corporate governance as critical to their companies; 63% think corporate governance will become even more critical over the next three years; 67% believe that corporate governance offers value; and 58% think that corporate governance enhances investment returns.

A 2007 study by Governance Metrics that graded the S&P 500 companies on more than 400 corporate governance variables as well as their stock performance from July 1, 2003 through June 30, 2006, found that those companies that were graded above average on corporate governance outperformed the S&P 500 in total shareholder return (13.46% to 11.32%) and those companies with below average corporate governance ratings underperformed the S&P 500 (10.53% to 11.32%).

A 2007 study by Wilshire Consulting for the California Public Employees' Retirement System (CalPERS) showed that of the 128 poorly performing focus list companies CalPERS engaged from 1987-2005 to improve their corporate governance: the companies underperformed their respective benchmarks by 86.7% for the five years preceding CalPERS activism; the companies outperformed their respective benchmarks by 12.2% for the subsequent five-year period.

In 2007, Institutional Shareholder Services attributed shareholder activism with creating \$3.3 billion in additional value for Caremark shareholders by forcing CVS to restructure its acquisition of Caremark.

Each proxy will be reviewed on a case-by-case basis with final decisions based on the merits of each case. In reviewing the proxy issues, we will use the following Issue Guidelines for each of the categories of issues listed below. If any conflicts of interest should arise, SMA will resolve them pursuant to the steps prescribed in the Administrative Procedures section below.

Issue Guidelines

Election Of Directors

The members of the boards of directors are elected by shareholders to represent the shareholders' interests. This representation is most likely to occur if two-thirds of the members are independent outsiders as opposed to insider directors (such as long-tenured directors of more than 10 years, senior management employees, former employees, relatives of management or contractors with the company). If two-thirds of the board is not represented by independent outsiders, a vote will usually be cast to withhold authority on the inside directors.

Other factors that will be considered when reviewing candidates will be the diversity of board nominees in terms of race, gender, experience and expertise (members of the nominating and governance committee of board of directors with fewer than two women will be held accountable); the number of corporate boards on which they already serve (CEOs should serve on no more than one other corporate boards, while non-CEO directors with fulltime jobs should serve on no more than three other boards and no individual should serve on more than five other boards); whether they have pledged a substantial amount of company stock; their performance on committees and other boards; the company's short-term and long-term financial performance under the incumbent candidates; the company's responsiveness to shareholder concerns (particularly the responsiveness to shareholder proposals that were approved by a majority of shareholders in the past 12 months) and other important corporate constituents; the overall conduct of the company (e.g., excessive executive compensation, adopting anti-takeover provisions without shareholder approval); and not attending at least 75% of Board and Committee meetings unless there is a valid excuse.

Recently, more emphasis has been placed on the independence of key Board committees—audit, compensation and nominating committees. It is in the best interests of shareholders for only independent directors to serve on these committees. Votes will be withheld from any insider nominee who serves on these committees. Votes will also be cast against board chairs concurrently serving as CEOs. An independent chairman helps avoid any conflicts of interest in the board's role of overseeing management.

In contested elections of directors, the competing slates will be evaluated upon the personal qualifications of the candidates, the quality of the strategic plan they advance to enhance long-term corporate value, management's historical track record, the background to the proxy contest, and the equity ownership positions of individual directors.

Ratification Of Auditors

The ratification of auditors used to be universally considered a routine proposal, but a disturbing series of audit scandals at publicly-traded companies and SEC-mandated disclosures that revealed auditors were being paid much more for "other" work at companies in addition to their "audit" work have demonstrated that the ratification of auditors needs to be scrutinized as much as the election of directors.

Although the Sarbanes-Oxley Act of 2002 attempted to address the issue of auditor conflicts of interest, it still allows auditors to do substantial "other" work (primarily in the area of taxes) for companies that they audit. Therefore, SMA will weigh the amount of the non-audit work and if it is so substantial as to give rise to a conflict of interest, it will vote against the ratification of auditors. Concern will be raised if the non-audit work is more than 20% of the total fees paid to the auditors. Other factors to weigh will be if the auditors provide tax avoidance strategies, the reasons for any change in prior auditors by the company, and if the same firm has audited the company for more than seven years.

Routine Proposals

Routine proposals are most commonly defined as those which do not change the structure, by laws, or operation of the company to the detriment of the shareholders. Traditionally, these issues include:

- Indemnification provisions for directors;
- Liability limitations of directors;
- Stock splits/reverse stock splits; and
- Name changes.

Given the routine nature of these proposals, proxies will usually be voted with management. However, each will be examined carefully. For example, limitations on directors' liability will be analyzed to ensure that the provisions conform with the law and do not affect their liability for such actions as the receipts of improper personal benefits or the breach of their duty of loyalty. The analysis of a proposal to limit directors' liability would also take into consideration whether any litigation is pending against current board members.

Non-Routine Proposals

Issues in this category are more likely to affect the structure and operation of the company and, therefore will have a greater impact on the value of a shareholder's investment. We will review each issue in this category on case-by case basis.

As previously stated, voting decisions will be made based on the financial interest of the plan beneficiaries. Non-routine matters include:

Mergers/Acquisitions and Restructuring (See also Reincorporating/ Inversions) Our analysis will focus on the strategic justifications for the transaction and the fairness of any costs incurred.

Advisory Votes on Compensation Policies and Practices

To evaluate compensation policies and practices, the threshold query is "does a company's compensation reflects its performance"? This will be determined by how a company has performed for shareholders compared to its peer group as well as by how a company has compensated its executives compared to its peer group. Whether restricted stock awards are time vesting or performance vesting will also be taken into consideration. Additional queries will be made to determine the level of dilution in stock compensation plans, and to ascertain if golden parachutes have been awarded to executives and, if they have, whether they pay tax gross-ups. The ratio of pay to the CEO as compared to the average worker will also be taken into consideration. The threshold query will carry the most weight, but the additional queries can be persuasive in the event the answer to the threshold query is not clear cut. There will also be an option as to whether the company should have these advisory votes on compensation on an annual basis or every two or three years. An annual basis is in the best interests of shareholders.

Advisory Votes on Severance Packages In Connection with Mergers/Acquisitions

The factors to weigh are whether the total payment is in excess of 2.99 times salary and bonus, whether excise taxes are grossed-up, if there is a double trigger for cash payments and whether the accelerated vesting of stock awards is excessive.

Fair-Price Provisions

These attempts to guard against two-tiered tender offers in which some shareholders receive less value for their stock than other shareholders from a bidder who seeks to take a controlling interest in the company. There can be an impact on the long-term value of holdings in the event shareholders do not tender. Such provisions must be analyzed on a case-by-case basis.

Reincorporating/Inversions

A company usually changes the state or country of its incorporation to take advantage of tax and corporate laws in the new state or country. These advantages should be clear and convincing and be supported by specific, legitimate business justifications that will enhance the company's long-term value to shareholders and will be weighed along with any loss in shareholder rights and protections (e.g., dilution of management accountability and liability, anti-takeover devices), reputational risk, damage to governmental relationships, adverse impact on the company's employees and erosion of the local/state/Federal tax base.

Changes in Capitalization

Our inquiry will study whether the change is necessary and beneficial in long run to shareholders. Creation of blank check preferred stock, which gives the board broad powers to establish voting, dividend and other rights without shareholder review, will be opposed.

Increase in Preferred and Common Stock

Such increases can cause significant dilution to current shareholder equity and can be used to deter acquisitions that would be beneficial to shareholders. We will determine if any such increases have a specific, justified purpose and if the amounts of the increase are excessive.

Stock/Executive Compensation Plans

The purpose of such plans should be to reward employees or directors for superior performance in carrying out their responsibilities and to encourage the same performance in the future. Consequently, the plan should specify that awards are based on the executive's/director's and the company's performance. In the case of directors, their attendance at meetings should also be a requirement. In evaluating such plans, we will also consider whether the amount of the shares cause significant dilution (5% or more) to current shareholder equity, how broad-based and concentrated the grant rates are, if there are holding periods, if the shares are sold at less than fair market value, if the plan contains change-in-control provisions that deter acquisitions, if the plan has a reload feature, and if the plan allow the repricing of "underwater" options.

Employee Stock Purchase Plans

These are broad-based plans, federally regulated plans which allow almost all fulltime and some part-time workers to purchase limited amounts of company stock at a slight discount. Usually the amount of dilution is extremely small. They will normally be supported because they do give workers an equity interest in the company and better align their interests with shareholders.

Creation of Tracking Stock

Tracking stock is designed to reflect the performance of a particular business segment. The problem with tracking stocks is they can create substantial conflicts of interest between shareholders, board members and management. Such proposals must be carefully scrutinized and they should be supported only if a company makes a compelling justification for them.

Approving Other Business

Some companies seek shareholder approval of management being given broad authority to take action at a meeting without shareholder consent. Such proposals are not in the best interests of shareholders and will be opposed.

Corporate Governance Proposals

We will generally vote against any management proposal that is designed to limit shareholder democracy and has the effect of restricting the ability of shareholders to realize the value of their investment. Proposals in this category would include:

Golden Parachutes

These are special severance agreements that take effect after an executive is terminated following a merger or takeover. In evaluating such proposals, we will consider the salaries, bonuses, stock option plans and other forms of compensation already available to these executives to determine if the additional compensation in the golden parachutes is excessive. Shareholder proposals requesting that they be approved by shareholders will be supported.

Greenmail Payments

Greenmail is when a company agrees to buy back a corporate raider's shares at a premium in exchange for an agreement by the raider to cease takeover activity. Such payments can have a negative impact on shareholder value. Given that impact, we will want there to be a shareholder vote to approve such payments and we will insist that there be solid economic justification before ever granting such approval.

Super Majority Voting

Some companies want a super majority (e.g., 66%) vote for certain issues. We believe a simple majority is generally in the best interest of shareholders and we will normally vote that way unless there is strong evidence to the contrary.

Dual Class Voting

Some companies create two classes of stock with different voting rights and dividend preferences. We will examine the purpose that is being used to justify the two classes as well as to whom the preferred class of stock is being offered. Proposals that are designed to entrench company management or a small group of shareholders at the expense of the majority of shareholders will not be supported. Proposals that seek to enhance the voting rights of long-term shareholders will be given careful consideration.

Fair Price Proposals

These require a bidder in a takeover situation to pay a defined "fair price" for stock. Our analysis will focus on how fairly "fair price" is defined and what other anti-takeover measures are already in place at the company that might discourage potential bids that would be beneficial in the long term to shareholders.

Classified Boards

These are boards where the members are elected for staggered terms. The most common method is to elect one-third of the board each year for three-year terms. We believe the accountability afforded by the annual election of the entire board is very beneficial to stockholders and it would take an extraordinary set of circumstance to develop for us to support classified boards.

Shareholders' Right To Call Special Meetings and Act By Written Consent

These are important rights for shareholders and any attempts to limit or eliminate them should be resisted. Proposals to restore them should be supported.

Shareholder Proposals

Proposals submitted by shareholders for vote usually include issues of corporate governance and other non-routine matters. We will review each issue on a case-by-case basis to determine the position that best represents the financial interest of the Treasurer's Office. Shareholders matters include:

Board Diversity

Research demonstrates that a board comprised of diverse directors is better equipped to ensure multiple perspectives are considered and better positioned enhance long-term company performance within a marketplace defined by extensive diversity and multiculturalism. Diversity is inclusive of gender, race/ethnicity, skill sets, professional backgrounds, and LGBTQ status. We will support proposals that encourage diverse representation on the board and those that aim to expand the search for diverse candidates, including proposals asking companies to make greater efforts to diversify their boards and proposals to report to shareholders on those efforts and on the process of selecting nominees.

Poison Pill Plans

These plans are designed to discourage takeovers of a company, which can deny shareholders the opportunity to benefit from a change in ownership of the company. Shareholders have responded with proposals to vote on the plans or to redeem them. In reviewing such plans, we check whether the poison pill plans were initially approved by shareholders and what anti-takeover devices are already in place at the company.

Independence of Boards and Auditors

The wave of corporate/audit scandals at the start of the 21st Century provided compelling evidence that it is in the best interests of shareholders to support proposal seeking increased independence of boards (e.g., requiring super majority of independents on boards, completely independent nominating, compensation and audit committees, stricter definitions of "independence", disclosures of conflicts of interest) and auditors (e.g., eliminate or limit "other" services auditors perform, rotation of audit firms). A related issue is the independence of analysts at investment banking firms. Proposals seeking to separate the investment banking business from the sell-side analyst research and IPO allocation process should be supported.

Cumulative Voting

This allows each shareholder to vote equal to the number of shares held multiplied by the number of directors to be elected to the board. Shareholders can then target all their votes for one of a few candidates or allocate them equally among all candidates. It is one of the few ways shareholders can attempt to elect board members. In studying cumulative voting proposals, we will review the company's election procedures and what access shareholders have to the nominating and voting process.

Confidential Voting

Most voting of proxies in corporate America is not confidential. This opens the process to charges that management pressures shareholders or their investment managers to vote in accordance with management's recommendations. We believe the concept of confidential voting is so fundamental to the democratic process and is so much in the best interest of shareholders that we would oppose it only in the most extraordinary circumstances.

Shareholder Access to the Proxy For Director Nominations

Proposals to provide shareholders access to the company proxy statement to advance non-management board candidates will generally be supported if they are reasonably designed to enhance the ability of substantial shareholders to nominate directors and are not being used to promote hostile takeovers.

Separate Chairperson and Chief Executive Officer

The primary purpose of the board of directors is to protect shareholder interests by providing independent oversight of management. If the Chair of the Board is also the Chief Executive Officer of the company, the quality of oversight is obviously hindered. Therefore, proposals seeking to require that an independent director serve as Chair of the Board will be supported. An alternative to this proposal would be the establishment of a lead independent director, who would preside at meetings of the board's independent directors and coordinate the activities of the independent directors.

Term Limit For Directors

Proposals seeking to limit the term for directors will normally not be supported because they can deny shareholders the service of well-qualified directors who have effectively represented shareholder interests.

Greater Transparency and Oversight

Shareholders benefit from full disclosure of board practices and procedures, company operating practices and policies, business strategy, and the way companies calculate executive compensation. Proposals seeking greater disclosure on these matters will generally be supported.

Executive/Director Compensation

Proposals seeking to tie executive and director compensation to specific performance standards, to impose reasonable limits on it or to require greater disclosure of it are in the best interests of shareholders. The expense of options should be included in financial statements (as required in Canada). Financial performance is the traditional measurement for executive compensation—the more specific the better. Where executive pay is based on metrics that are improved through share repurchases the impact of repurchases should be neutralized to avoid artificially inflating executive pay. Other performance measures can be a useful supplement to the traditional financial performance measurement and are worthy of consideration. Examples are regulatory compliance, international labor standards, high performance workplace standards and measures of employee satisfaction.

High Performance Workplaces

We will support proposals encouraging the high-performance workplace practices identified in the Department of Labor's report that contribute to a company's productivity and long-term financial performance.

Codes of Conduct

Proposals seeking reports on and/or implementation of such commonly accepted principles of conducts as the Ceres Principles (environment), MacBride Principles (Northern Ireland), Code of Conduct for South Africa, United Nations' International Labor Organization's Fundamental Conventions, fair lending practices and the U.S. Equal Employment Opportunity Commission are in the best interests of shareholders because they provide useful information and promote compliance with the principles.

Pension Choice

There has been a recent trend by companies to convert traditional defined benefit pension plans into cash-balance plans. This has proved controversial because cash-balance plans often hurt older workers and may be motivated by a company's desire to inflate its book profits by boosting surpluses in its pension trust funds. Proposals giving employees a choice between maintaining their defined benefits or converting to a cash-balance will generally be supported.

Say on Pay

Shareholders in the United Kingdom, Australia, Norway, the Netherlands and Sweden have had an advisory vote on companies' compensation reports for several years. Say on Pay proposals will be supported because they give shareholders meaningful input on a company's approach to executive compensation without entangling them with the micromanagement of specific plans.

Majority Vote Standard for Director Elections

For years, most boards of directors were elected by a plurality vote standard—nominees who get the most votes win. In a non-contested election (which most are) the only vote options are "for" and "withhold authority." That means a nominee could have only one share cast "for" him/her and still be elected, regardless of how many shareholders withheld their votes for that nominee. Therefore, proposals requesting that nominees in non-contested elections receive a majority of the votes cast will be supported.

Mutual Fund Proxies

Management Proposals For Mutual Funds

Election of Trustees

Generally, vote in favor of the board of trustees unless the board lacks independence, has been unresponsive to investor concerns or has lost investor confidence in their stewardship of the fund.

Ratification of Auditors

A vote generally will be cast in favor of the auditors unless the amount paid for non-audit work is substantial enough to raise concerns about a potential conflict of interest to audit work.

Amend Declaration of Trust

A vote generally will be cast in favor of amendments that are procedural in nature and against amendments that include changes adverse to investor interests.

Approve Reorganization of Funds

A vote generally will be cast in favor of a reorganization of funds to decrease operating expenses. A vote generally will be cast against if a reorganization significantly changes the mandate of a fund to the detriment of the investor's interest.

Converting Closed-end Fund to Open-end Fund

Vote case-by-case on conversion proposals, considering the following factors:

- Measures taken by the board to address the discount;
- Past performance as a closed-end fund;
- Market in which the fund invests; and
- Past shareholder activism, board activity, and votes on related proposals.

Amend Investment Policy

A vote generally will be cast in favor of amendments that are procedural in nature and against amendments that include changes adverse to investor interests upon consideration and evaluation of the specific changes.

Approve Hiring of a New Manager

In the absence of any specific concerns, a vote generally will be cast in favor of proposals seeking to hire a new manager.

Approve a New Sub Advisory Agreement

Vote case-by-case on such proposals taking into consideration the need for efficiencies in manager selection, the firm's capabilities and the rationale for a new agreement.

Vote Upon Such Other Matters as May Properly Come Before the Meeting

A vote generally will be cast against this proposal because it provides approval for undisclosed items.

Approve Change to Fundamental Investment Objective or Policy

A vote generally will be cast against changes to fundamental investment objectives or fundamental investment policy if the changes are not adequately explained or significantly alter the terms of the investment.

Approve a Fund's Service Agreement

A vote generally will be cast in favor of service agreements that are procedural in nature and against service agreements that include changes adverse to investor interests.

Fee Structure

Funds may seek changes to the fee structure through revenue sharing agreements or alternative arrangements, which will only be supported if the changes are unlikely to result in overall increased fees to the investor.

Authorizing the Board to Hire and Terminate Subadvisors Without Shareholder Approval

A vote will be cast against proposals authorizing the board to hire or terminate subadvisors without shareholder approval.

Shareholder Proposals For Mutual Funds

A vote will be cast in favor of reporting and transparency about issues that may impact a fund's performance or risk profile. Requests for further action by the fund, such as divestment, will be assessed on a case-by-case basis.

FINANCIALS



149

FINANCIALS							
Fund	Prev Year Cash Bal	FY20 Receipts	FY20 Transfers	FY20 Disbursements	Ending Cash Balance	Warrants Outstanding	Available Balance
GENERAL REVENUE	129,541,797.68	31,583,263,248.16	-5,411,689,764.81	25,968,074,710.99	333,040,570.04	-48,206,953.59	284,833,616.45
GR - CS SPECIAL ACCT	45,546,750.64	2,159,462,775.56	-2,111,931,462.90	0.00	93,078,063.30	0.00	93,078,063.30
EDUCATION ASSISTANCE	7,039,532.91	1,593,966,539.21	185,806,318.22	1,784,499,568.99	2,312,821.35	-337,608.21	1,975,213.14
ROAD	344,641,268.06	2,897,759,245.02	-429,244,929.58	2,262,250,570.92	550,905,012.58	-30,487,624.23	520,417,388.35
MOTOR FUEL TAX	109,651,742.65	1,227,771,780.58	-1,119,916,271.76	119,967,987.03	97,539,264.44	-2,030,721.42	95,508,543.02
PREVENT & TREAT ALCOHOLISM & SUBSTANCE ABUSE BLOCK GRANT	944,563.55	65,903,789.00	116,483.50	66,658,764.43	306,071.62	-45,218.01	260,853.61
FOOD & DRUG SAFETY	157,326.49	86,895.47	-9,668.00	92,685.26	141,868.70	0.00	141,868.70
PENNY SEVERNS BREAST, CERVICAL AND OVARIAN CANCER RESEARCH	287,089.94	0.00	0.00	0.00	287,089.94	0.00	287,089.94
TEACHER CERTIFICATE FEE REVOLV	9,064,825.01	3,585,470.63	-3,000,400.00	2,311,454.12	7,338,441.52	-3,238.90	7,335,202.62
TRANSPORTATION REGULATORY	9,418,439.57	8,401,060.96	2,999,800.00	11,899,588.77	8,919,711.76	-674.26	8,919,037.50
GRADE CROSSING PROTECTION	95,690,180.65	1,882.20	-10,236,858.00	11,247,033.58	74,208,171.27	0.00	74,208,171.27
ALZHEIMER'S AWARENESS	17,158.00	13,945.00	0.00	20,000.00	11,103.00	0.00	11,103.00
FINANCIAL INSTITUTION	1,392,022.90	4,433,337.25	-50,685.00	3,954,560.20	1,820,114.95	-147.50	1,819,967.45
GENERAL PROFESSIONS DEDICATED	12,664,890.58	13,345,891.11	-14,051,531.58	5,779,121.68	6,180,128.43	-1,137.84	6,178,990.59
ECONOMIC RESEARCH & INFO	27,273.64	0.00	0.00	0.00	27,273.64	0.00	27,273.64
IL DEPT OF AG LAB SERV REVOLV	85,142.94	6,735.43	0.00	3,884.86	87,993.51	0.00	87,993.51
GROUP HOME LOAN REVOLVING	30,330.49	215,551.39	0.00	23.000.00	222,881.88	0.00	222,881.88
LIVE & LEARN	3,222,582.79	40,229.78	12,174,998.00	15,150,771.06	287,039.51	-30,151.00	256,888.51
ILLINOIS POLICE BENEVOLENT AND PROTECTIVE ASSOCIATION	0.00	0.00	0.00	0.00	0.00	0.00	0.00
ILLINOIS NURSES FOUNDATION	11,660.00	25,080.00	0.00	26,080.00	10,660.00	0.00	10.660.00
AMERICAN RED CROSS	0.00	0.00	0.00	0.00	0.00	0.00	0.00
SUPREME COURT SPECIAL PURPOSES DRIVERS EDUCATION	6,883,566.68	5,102,584.90	8,996,121.00	8,100,000.00	12,882,272.58	-2,700,000.00	10,182,272.58
	799,767.14	13,455,605.51	191.00	12,688,755.37	1,566,808.28		1,566,808.28
ILLINOIS SHERIFFS' ASSOCIATION SCHOLARSHIP & TRAINING	4,497.00	4,493.00	0.00	1,000.00	7,990.00	0.00	7,990.00
ILLINOIS STATE POLICE MEMORIAL PARK	38,561.52	419,465.35	0.00	20,000.00	438,026.87	0.00	438,026.87
ACCESS TO JUSTICE	225,473.08	969,771.27	0.00	1,020,000.00	175,244.35	-170,000.00	5,244.35
IL VETERANS' REHABILITATION	283,722.64	12,923.53	3,169,471.36	2,505,834.63	960,282.90	-10,226.82	950,056.08
ILLINOIS POLICE K-9 MEMORIAL	0.00	0.00	0.00	0.00	0.00	0.00	0.00
STATE BOATING ACT	5,416,278.58	5,065,696.87	4,950,300.00	12,824,599.95	2,607,675.50	-57,825.68	2,549,849.82
STATE PARKS	1,941,471.63	7,759,750.95	-60,500.00	9,232,250.33	408,472.25	-181,692.95	226,779.30
WILDLIFE & FISH	26,265,019.65	58,322,908.95	-346,300.00	58,916,786.24	25,324,842.36	-342,466.63	24,982,375.73
SALMON	240,333.40	270,916.90	0.00	242,231.59	269,018.71	0.00	269,018.71
MILITARY AFFAIRS TRUST	275,032.16	131,753.62	0.00	70,989.77	335,796.01	0.00	335,796.01
LOBBYIST REGISTRATION ADMIN	2,434,309.59	1,296,300.00	-12,177.00	1,009,663.98	2,708,768.61	0.00	2,708,768.61
AGRICULTURAL PREMIUM	5,850,723.51	1,353,428.53	23,534,269.10	29,456,323.00	1,282,098.14	-392,865.91	889,232.23
AERONAUTICS	753,847.78	117,465.20	0.00	41,360.89	829,952.09	0.00	829,952.09
FIRE PREVENTION	27,043,791.19	36,047,146.48	-5,288,199.00	31,377,355.47	26,425,383.20	-316,291.73	26,109,091.47
RURAL/DOWNSTATE HEALTH ACCESS	356,582.03	114,000.00	-202,828.02	93,815.19	173,938.82	0.00	173,938.82
MENTAL HEALTH	14,220,541.05	28,470,890.72	-2,184,356.88	25,453,182.15	15,053,892.74	-90,596.00	14,963,296.74
AMUSEMENT RIDE & PATRON SAFETY	731,526.81	181,090.01	0.00	319,093.06	593,523.76	0.00	593,523.76
FEDERAL TITLE III SOCIAL SECURITY & EMPLOYMENT SERVICE	94,870,531.53	187,903,171.75	16,775,687.00	205,154,417.42	94,394,972.86	-108,163.97	94,286,808.89
METRO EXPO AUD & OFFICE BLDG	16,823,424.48	0.00	-10,334,609.38	0.00	6,488,815.10	0.00	6,488,815.10
STATE PENSIONS	20,900,229.44	50,720.09	229,236,940.43	235,435,699.01	14,752,190.95	-1,027,715.33	13,724,475.62
FEDERAL UNEMPLOYMENT COMPENSATION SPECIAL ADMINISTRATION	5,130,146.71	13,384,035.85	-17,000,000.00	688,439.28	825,743.28	-9,000.00	816,743.28
IL STATE PHARMACY DISCIPLINARY	3,373,087.62	4,996,782.94	-2,380,882.07	1,486,950.24	4,502,038.25	-230.00	4,501,808.25
NATIONAL WILD TURKEY FEDERATION	0.00	0.00	0.00	0.00	0.00	0.00	0.00
PUBLIC UTILITY	15,561,187.15	24,060,845.84	-5,000,500.00	26,474,210.64	8,147,322.35	-13,373.93	8,133,948.42
ALZHEIMER'S DISEASE RESEARCH, CARE, and SUPPORT	423,095.01	0.00	162,627.15	15,083.47	570,638.69	0.00	570,638.69
PUBLIC HEALTH SERVICES	10,614,446.41	197,975,437.50	322,583.82	185,283,916.76	23,628,550.97	-4,046,172.25	19,582,378.72
U. S. ENVIRONMENTAL PROTECTION	5,731,027.34	30,693,829.53	18,350.00	29,886,076.52	6,557,130.35	-273,294.81	6,283,835.54
CURING CHILDHOOD CANCER	5,750.00	0.00	0.00	5,750.00	0.00	-273,294.81	
RADIATION PROTECTION							0.00 E 800 370 E
	4,706,100.30	8,221,917.88	-56,300.00	6,971,640.77	5,900,077.41 3,032,385.80	-697.91	5,899,379.50
	F 000 000 00	4 660 4 60 0 0			2 1127 285 80		3,032,385.80
Hospital Licensure Fund	5,039,855.82	1,660,167.51	-3,018,306.12	649,331.41			
Hospital Licensure Fund NATURAL HERITAGE ENDOW TR	437,034.79	7,118.07	-358,000.00	0.00	86,152.86	0.00	86,152.86
Hospital Licensure Fund							86,152.86 0.00 42,935,442.84

FINANCIALS							
Fund	Prev Year	FY20	FY20	FY20	Ending	Warrants	Available
Fund Special Olympics IL & Special Children's Charities Fund	Cash Bal 600.00	2,139,806.32	Transfers 0.00	Disbursements 1,000,600.00	Cash Balance 1,139,806.32	Outstanding 0.00	Balance 1,139,806.32
EPA SPEC STATE PROJ TRUST	1.580.710.67	970,896.06	-1.300.00	761,753.62	1,788,553.11	-495.46	1,788,057.65
COMPASSIONATE USE OF MEDICAL CANNABIS	19,334,316.93	28,029,156.93	-20,866,789.38	7,905,163.23	18,591,521.25	-10,709.06	18,580,812.19
Illinois National Guard Billeting Fund	242,917.50	329,668.11	33,247.43	464,765.99	141,067.05	0.00	141,067.05
MINES & MINERALS UIC	30,340.75	216,000.00	0.00	155,991.47	90,349.28	0.00	90,349.28
SOLID WASTE MANAGEMENT			-17,061,834.64			-150,880.81	
	15,742,985.46	23,151,285.82		12,809,638.11	9,022,798.53		8,871,917.72
VOCATIONAL REHABILITATION	9,993,139.60	134,827,436.43	0.00	126,449,287.31	18,371,288.72	-1,078,530.40 -397.76	17,292,758.32
Distance Learning Fund	139,559.90	109,000.00	-100,000.00	58,330.68	90,229.22		89,831.46
	143,210.44	2,354.51	-136,359.71	9,139.08	66.16	0.00	66.16
	710,522.49	1,562,883.99	-2,789.00	1,581,478.11	689,139.37	0.00	689,139.37
FOREST RESERVE	310,618.48	223,054.23	0.00	274,786.13	258,886.58	0.00	258,886.58
NON-HOME RULE MUNICIPAL ROT	31,487,323.40	149,299,929.69	0.00	151,632,898.45	29,154,354.64	0.00	29,154,354.64
SUBTITLE D MANAGEMENT	3,993,856.33	2,495,165.49	-2,016,900.00	1,968,490.12	2,503,631.70	0.00	2,503,631.70
SPECIAL FEDERAL GRANT PROJECT	0.00	0.00	0.00	0.00	0.00	0.00	0.00
Clean Air Act Permit Fund	9,303,166.97	12,134,681.73	29,520.00	11,761,477.28	9,705,891.42	-107,414.90	9,598,476.52
FEDERAL CONGRESS TEACHR SCHL	50.00	260.00	0.00	260.00	50.00	0.00	50.00
IL STATE MEDICAL DISCIPLINARY	28,974,045.86	12,774,214.80	-25,719,821.83	3,583,822.23	12,444,616.60	-18,170.00	12,426,446.60
FEDERAL/STATE/LOCAL AIRPORT	4,891,554.23	98,337,299.51	0.00	101,914,910.84	1,313,942.90	-54,746.24	1,259,196.66
CEMETERY CONSUMER PROTECTION	7,460.66	55,639.44	0.00	53,196.27	9,903.83	0.00	9,903.83
HOME RULE MUNI SOFT DRINK ROT	2,001,454.46	10,228,690.08	-594.00	10,100,193.05	2,129,357.49	-365.97	2,128,991.52
DUQUOIN ST FAIR HARNESS RACING	0.00	0.00	0.00	0.00	0.00	0.00	0.00
ASSISTANCE TO THE HOMELESS	922,995.04	0.00	237,267.75	0.00	1,160,262.79	0.00	1,160,262.79
GENERAL OBLIGATION BR&I	1,225,266,971.44	92,022,332.19	3,045,375,884.41	3,110,173,525.49	1,252,491,662.55	0.00	1,252,491,662.55
IL VETERANS' HOMES	275.00	860.00	0.00	0.00	1,135.00	0.00	1,135.00
State Treasurer's Administrative Fund	6,037,766.06	13,102,733.95	0.00	11,869,410.87	7,271,089.14	-22,537.30	7,248,551.84
Stroke Data Collection Fund	164,289.38	35,596.02	-150,000.00	0.00	49,885.40	0.00	49,885.40
IL CIVIC CENTER BR&I	8,198,491.85	0.00	9,429,140.62	14,431,406.25	3,196,226.22	0.00	3,196,226.22
ACCESSIBLE ELECTRONIC INFO SER	2,368.40	0.00	0.00	0.00	2,368.40	0.00	2,368.40
GENERAL OBLIGATION BOND REBATE	0.00	0.00	0.00	0.00	0.00	0.00	0.00
CDLIS/AAMVAnet/NMVTIS Trust Fund	5,811,299.18	4,307,075.90	-4,499.00	4,448,627.82	5,665,248.26	0.00	5,665,248.26
DEVELOPMENTAL DISABILITIES AWARENESS FUND	0.00	0.00	0.00	0.00	0.00	0.00	0.00
COMPTROLLER'S AUDIT EXP REV	6,562.24	0.00	0.00	0.00	6,562.24	0.00	6,562.24
COMMUNITY HEALTH CENTER CARE	321,245.51	115,773.00	-400,000.00	0.00	37,018.51	0.00	37,018.51
SAFE BOTTLED WATER	195,681.06	30,859.00	-150,000.00	28,427.73	48,112.33	0.00	48,112.33
ST APPELLATE DEFENDER FEDERAL	0.00	0.00	0.00	0.00	0.00	0.00	0.00
FACILITY LICENSING	3,986,537.24	1,931,169.25	-3,007,611.00	1,725,515.41	1,184,580.08	-3,885.00	1,180,695.08
FORECLOSURE PREVENTION PROGRAM GRADUATED	392,292.80	2,354,450.35	0.00	2,334,828.00	411,915.15	0.00	411,915.15
HOME SERVICES MEDICAID TRUST	10,977,702.30	235,023,983.71	0.00	219,471,529.43	26,530,156.58	-774,685.88	25,755,470.70
ESTATE TAX REFUND	22,432,209.33	18,079,591.47	17,841.62	13,098,887.13	27,430,755.29	-466,807.93	26,963,947.36
WORKERS' COMP BENEFIT TRUST	0.00	0.00	0.00	0.00	0.00	0.00	0.00
MUNICIPAL WIRELESS SERVICE EMERGENCY	1,455,966.45	6,535,294.21	0.00	6,591,693.90	1,399,566.76	0.00	1,399,566.76
GUIDE DOGS OF AMERICA FUND	0.00	190.00	0.00	0.00	190.00	0.00	190.00
IL UNDERGROUND UTL FAC DAMAGE	147,737.50	305,187.50	0.00	150,000.00	302,925.00	-150,000.00	152,925.00
YOUTH ALCOHOL&SUBSTANCE ABUSE	1,031,482.17	0.00	1,198,100.00	2,022,085.00	207,497.17	0.00	207,497.17
STATE GAMING	24,956,346.19	359,742,185.80	-247,355,747.41	119,271,009.99	18,071,774.59	-7.279.90	18,064,494.69
SCHOOL DIST EMERG FINANC ASST	1,032,584.17	0.00	0.00	30,306.25	1,002,277.92	0.00	1,002,277.92
COUNCIL ON DEV DISABILITIES	172,503.46	3,545,223.78	0.00	3,600,410.98	117,316.26	-8,466.22	108,850.04
Spec Srvcs for Survivors of Human Trafficking	4,800.00	1,440.00	0.00	0.00	6,240.00	-8,466.22	6,240.00
HEARTSAVER AED	2,785.19	0.00	0.00	0.00	2,785.19	0.00	2,785.19
UNIVERSITY OF IL HOSPITAL SERV	7,387,545.91	161,541,616.86	23,995,398.00	192,127,446.12		0.00	797,114.65
					797,114.65		
PLUGGING & RESTORATION	2,754,598.39	2,215,598.71	-755,400.00	1,075,235.11	3,139,561.99	-26,074.00	3,113,487.99
	160,309,550.84	1,061,285,689.97	0.00	1,080,669,864.72	140,925,376.09	-60,995.76	140,864,380.33
	113,637,696.10	809,698,507.97	136,359.71	822,860,130.52	100,612,433.26	0.00	100,612,433.26
IL DEPT OF REVENUE FEDRL TRUST	456.60	0.00	-456.60	0.00	0.00	0.00	0.00
CAPITAL DEVELOPMENT	268,606,386.97	280,166,189.56	10,005,317.50	333,357,845.38	225,420,048.65	-2,009,115.28	223,410,933.37
COMMUNITY DEVELOPMENTAL DISABILITY SERVICES MEDICAID	57,747,698.91	60,723,014.29	0.00	86,667,119.19	31,803,594.01	0.00	31,803,594.01
TRUST							

FINANCIALS							
Fund	Prev Year Cash Bal	FY20 Receipts	FY20 Transfers	FY20 Disbursements	Ending Cash Balance	Warrants Outstanding	Available Balance
STATE BOARD OF EDUCATION SPECIAL PURPOSE TRUST	10,233,496.08	8,309,234.28	0.00	6,121,177.35	12,421,553.01	-56,773.24	12,364,779.77
EXPLOSIVES REGULATORY	365,187.48	152,637.51	-200,000.00	187,340.44	130,484.55	0.00	130,484.55
AGGREGATE OPERATION REGULATORY	243,244.49	350,831.82	0.00	280,237.14	313,839.17	-90.00	313,749.17
COAL MINING REGULATORY	367,213.80	181,069.87	-600.00	110,081.26	437,602.41	0.00	437,602.41
MENTAL HEALTH REPORTING	6,523,938.11	1,485,699.25	-4,000,000.00	532,869.59	3,476,767.77	0.00	3,476,767.77
CAPITOL RESTORATION TRUST	1,069.86	42.90	0.00	0.00	1,112.76	0.00	1,112.76
RENTAL HOUSING SUPPORT PROGRAM	9,332,408.29	13,492,743.00	-1,000,002.00	15,930,310.14	5,894,839.15	0.00	5,894,839.15
REG CPA ADMIN & DISCIPLINARY	5,708,972.34	561,060.68	-3,887,315.29	545,057.11	1,837,660.62	0.00	1,837,660.62
STATE CRIME LABORATORY	12,104,125.52	7,130,550.08	-3,499,955.00	4,666,178.94	11,068,541.66	-11,983.35	11,056,558.31
AGRICHEMICAL INCIDENT RESPONSE	3,410.61	60.02	0.00	0.00	3,470.63	0.00	3,470.63
EPA COURT ORDERED TRUST	6,475.06	114.95	0.00	0.00	6,590.01	0.00	6,590.01
GEN ASSEMBLY COMPUTER EQUIP	117,668.69	2.00	0.00	4,945.50	112,725.19	0.00	112,725.19
MOTOR VEHICLE THEFT PREVNTN AND INS VERIFICATION TRUST FUND	22,647,919.92	7,316,472.92	73,319.00	7,611,961.31	22,425,750.53	0.00	22,425,750.53
PUBLIC-PRIVATE PARTNERSHIPS FOR TRANSPORTATION	0.00	0.00	0.00	0.00	0.00	0.00	0.00
SEXUAL ASSAULT SERVICES & PREVENTION	668,389.36	425,991.17	0.00	469,599.50	624,781.03	0.00	624,781.03
SBE TEACHER CERTIFICATION INST	1,638,384.93	512,016.00	0.00	1,184,427.53	965,973.40	-802.46	965,170.94
BUSINESS DISTRICT RETAILERS' OCCUPATION TAX	5,084,725.37	29,242,519.00	-1,725.00	29,648,641.08	4,676,878.29	0.00	4,676,878.29
High School Equivalency Testing Fund	124,703.65	51,792.00	0.00	75,725.32	100,770.33	0.00	100,770.33
ILLINOIS HIGHER EDUCATION SAVINGS PROGRAM FUND	0.00	0.00	0.00	0.00	0.00	0.00	0.00
WEIGHTS & MEASURES	897,151.62	3,935,171.20	-27,517.00	4,683,296.15	121,509.67	-4,194.80	117,314.87
KOREAN WAR MEMORIAL CONSTRUCTION	896.00	114.00	0.00	0.00	1,010.00	0.00	1,010.00
STATE POLICE MERIT BOARD PUBLIC SAFETY	4,401,605.34	2,020,925.33	-500,000.00	4,538,108.92	1,384,421.75	-2,607.02	1,381,814.73
DIV OF CORPORATIONS REGISTERED LIMITED LIABILITY PARTNERSHIP	872,844.68	574,571.00	-288,500.00	40,197.15	1,118,718.53	0.00	1,118,718.53
CMS VS AFSCME WAGES TRUST	981,490.57	0.00	0.00	0.00	981,490.57	0.00	981,490.57
Illinois Independent Tax Tribunal	326,888.99	48,500.00	0.00	44,407.99	330,981.00	0.00	330,981.00
CDB Special Projects Fund	86,631.23	5,234,824.00	0.00	286,000.88	5,035,454.35	0.00	5,035,454.35
MECHANICS TRAINING FUND	0.00	0.00	0.00	0.00	0.00	0.00	0.00
CHILDHOOD CANCER RESEARCH	70,702.27	0.00	0.00	0.00	70,702.27	0.00	70,702.27
EMERGENCY PLANNING & TRAINING	71,158.65	51,550.00	0.00	58,338.10	64,370.55	0.00	64,370.55
IL SCHOOL ASBESTOS ABATEMENT	536,818.77	463,016.64	-3,650.00	781,273.57	214,911.84	0.00	214,911.84
SECRETARY OF STATE FED PROJ	79,641.50	116,005.80	0.00	80,745.33	114,901.97	-38.00	114,863.97
CHIP BOARD PAYROLL TRUST	13,523.55	301,787.03	0.00	314,920.16	390.42	-71.34	319.08
CHILDREN'S WELLNESS CHARITIES	36,232.28	0.00	0.00	0.00	36,232.28	0.00	36,232.28
INJURED WORKERS' BENEFIT	2,152,278.23	1,686,369.32	0.00	1,889,196.05	1,949,451.50	-44,892.30	1,904,559.20
HOUSING FOR FAMILIES	44,932.57	0.00	0.00	0.00	44,932.57	0.00	44,932.57
DRIVER SERVICES ADMINISTRATION	4,291,511.72	1,730,516.00	-47,732.98	1,577,975.58	4,396,319.16	-71.00	4,396,248.16
POST-TRAUMATIC STRESS DISORDER AWARENESS FUND	0.00	80.00	0.00	0.00	80.00	0.00	80.00
ICJIA VIOLENCE PREVENTION	437,566.41	250,000.00	-102,023.00	120,119.76	465,423.65	0.00	465,423.65
SECRETARY OF STATE SPEC LIC PL	3,853,386.52	3,085,597.99	-11,302.00	3,551,175.22	3,376,507.29	0.00	3,376,507.29
STATE AND LOCAL SALES TX REFRM	91,729,741.47	585,997,383.71	-451,179,394.12	116,963,232.59	109,584,498.47	0.00	109,584,498.47
RTA OCCUP&USE TAX REPLACEMENT	0.00	0.00	57,137,407.51	57,137,407.51	0.00	0.00	0.00
COUNTY & MASS TRANSIT DISTRICT	83,381,014.03	371,841,995.79	-143,645,377.53	233,934,774.66	77,642,857.63	0.00	77,642,857.63
LOCAL GOVERNMENT TAX	332,340,793.21	1,856,985,131.05	0.00	1,911,449,505.43	277,876,418.83	-498,791.66	277,377,627.17
COUNTY OPTION MOTOR FUEL TAX	5,924,875.06	34,908,345.21	0.00	35,001,685.01	5,831,535.26	0.00	5,831,535.26
INDOOR RADON MITIGATION	0.00	601,754.25	0.00	469,712.24	132,042.01	-132,042.01	0.00
PROFESSIONAL REGUL EVIDENCE	305.87	0.00	0.00	0.00	305.87	0.00	305.87
LOC GOVT HEALTH INSURANCE RES	2,749,938.52	42,104,292.81	-10,685.00	39,482,252.09	5,361,294.24	-261,411.48	5,099,882.76
ILLINOIS STATE MUSEUM	128,408.31	29,665.60	0.00	35,780.14	122,293.77	0.00	122,293.77
IPTIP ADMINISTRATIVE TR	2,905,097.17	3,377,662.03	-54,060.00	4,765,815.32	1,462,883.88	-184,958.93	1,277,924.95
GEN ASSEMBLY OPERATIONS REV	8,609.53	5,878.95	0.00	0.00	14,488.48	0.00	14,488.48
Epilepsy Treatment & Education Grants-In-Aid	26,356.50	0.00	0.00	0.00	26,356.50	0.00	26,356.50
Diabetes Research Checkoff	377,235.33	6,580.03	96,080.55	31,250.00	448,645.91	-31,250.00	417,395.91
ILLINOIS FISHERIES MANAGEMENT	1,379,851.65	1,480,248.95	0.00	1,392,879.94	1,467,220.66	-17,895.97	1,449,324.69
DIRECT DEPOSIT ADMINISTRATION	323,447.69	41,070,841.02	0.00	41,080,420.03	313,868.68	-313,868.68	0.00
FLEXIBLE SPENDING ACCOUNT	7,642,447.43	36,500,157.05	-3,819.00	33,642,990.89	10,495,794.59	-70,366.09	10,425,428.50

FINANCIALS							
Fund	Prev Year Cash Bal	FY20 Receipts	FY20 Transfers	FY20 Disbursements	Ending Cash Balance	Warrants Outstanding	Available Balance
SOCIAL SECURITY ADMINISTRATION	4,917,124.68	1,657,646.81	0.00	711,901.29	5,862,870.20	-58,706.25	5,804,163.9
IL FARMER & AGRI-BUSINESS LN	8,232,679.98	148,371.80	0.00	0.00	8,381,051.78	0.00	8,381,051.7
HELP ILLINOIS VOTE	14,517,439.69	28,972,986.80	-32,743.00	3,860,753.06	39,596,930.43	-300,775.71	39,296,154.7
POLLUTION CONTROL BOARD ST TR	783,532.16	750,000.00	0.00	763,822.02	769,710.14	0.00	769,710.1
Carolyn Adams Ticket For The Cure Grant	2,739,329.14	306,775.98	0.00	0.00	3,046,105.12	0.00	3,046,105.1
STATE POLICE FIREARM SERVICES	7,412,134.19	10,592,874.89	-27,172.38	11,181,417.07	6,796,419.63	-3,588.31	6,792,831.3
DHS TECHNOLOGY INITIATIVE	6,842,420.74	2,819,199.35	15,622.78	3,810,149.93	5,867,092.94	-11,922.50	5,855,170.4
FEDERAL FINANCING COST REIMB	8,220.00	0.00	4,864,362.00	4,865,011.00	7,571.00	0.00	7,571.0
RESPONSE CONTRACTORS INDEMNIF	0.00	0.00	0.00	0.00	0.00	0.00	0.0
BROWNFIELDS REDEVELOPMENT	1,666,023.06	307,257.08	0.00	51,945.67	1,921,334.47	0.00	1,921,334.4
CAPITAL DEVELOP BRD REVOLVING	12,529,549.84	3,072,974.89	-21,500.00	2,341,895.37	13,239,129.36	-501.90	13,238,627.4
STANDARDBRED PURSE FUND	333,939.52	663,628.42	0.00	614,830.00	382,737.94	0.00	382,737.9
PROFESSIONS INDIRECT COST	24,103,838.21	326,725.04	36,964,327.29	33,706,379.41	27,688,511.13	-25,126.43	27,663,384.7
COUNTY PUBLIC SAFETY ROT	21,025,547.62	101,771,779.36	0.00	103,338,602.51	19,458,724.47	0.00	19,458,724.4
DCFS CHILDREN'S SERVICES	133,651,421.70	371,112,900.36	-1,308,444.00	384,362,082.96	119,093,795.10	-3,375,673.47	115,718,121.6
STATE POLICE DUI	544,062.84	459,113.55	0.00	773,753.14	229,423.25	-2,447.81	226,975.4
CHICAGO STATE UNIVERSITY EDUCATION IMPROVEMENT	557,482.01	23,883.47	1,596,215.00	1,707,954.55	469,625.93	0.00	469,625.9
ASBESTOS ABATEMENT	6,488.09	0.00	0.00	0.00	6,488.09	0.00	6,488.0
IL SPORTS FACILITIES	9,155,000.00	69,309,000.00	-9,155,000.00	58,000,000.00	11,309,000.00	0.00	11,309,000.0
Autism Research Checkoff Fund	4,158.68	78.24	0.00	0.00	4.236.92	0.00	4,236.9
SPORTS FACILITIES TAX	8,252,424.17	48,481,216.10	0.00	53,916,649.24	2,816,991.03	0.00	2,816,991.0
SUPREME COURT SPEC STATE PROJ	0.00	100,000.00	0.00	15,748.44	84,251.56	0.00	84,251.5
Oil and Gas Resource Management Fund	11,000.00	0.00	0.00	2,098.84	8,901.16	0.00	8,901.1
STUDENT INVESTMENT ACCOUNT ADMINISTRATIVE FUND	0.00	0.00	0.00	0.00	0.00	0.00	0.0
ILLINOIS VETERANS ASSISTANCE FUND	1,462,126.12	1,441,428.99	197.00	724,120.81	2,179,631.30	0.00	2,179,631.3
MEDICAID FRAUD&ABUSE PREVENT	34,798.89	0.00	0.00	0.00	34,798.89	0.00	34,798.8
IL HEALTH FACILITIES PLANNING	2,482,198.01	2,148,498.09	-1,016,047.00	1,384,213.68	2,230,435.42	0.00	2,230,435.4
TRAINING IN THE BUILDING TRADES FUND	0.00	0.00	0.00	0.00	0.00	0.00	2,230,433.4
EMERGENCY PUBLIC HEALTH	4,309,431.69	3,686,025.94	-518,183.00	4,138,913.99	3,338,360.64	-169,796.94	3,168,563.7
	123.341.30	2,223.92	-518,185.00	4,136,913.99	125,565.22	0.00	125,565.2
ISAC ACCOUNTS RECEIVABLE CREDIT UNION	107,981.19	98,000.24	-220.24	70,966.98 2,552,436.47	134,794.21	0.00 -299.95	134,794.2
	1,373,428.66	5,358,644.47			2,129,591.51		2,129,291.5
Residential Finance Regulatory Fund FAIR & EXPOSITION	4,789,884.35	6,120,179.32	-5,349,782.45	3,254,230.55	2,306,050.67	0.00	2,306,050.6
	249,904.45		826,048.38	900,000.00	175,952.83		
STATE POLICE VEHICLE	14,315,405.23	8,879,483.47	0.00	11,489,761.80	11,705,126.90	-126,700.00	11,578,426.9
WATER WORKFORCE DEVELOPMENT FUND	0.00	0.00	0.00	0.00	0.00	0.00	0.0
SOUTH SUBURBAN AIRPORT IMPROVEMENT	0.00	0.00	0.00	0.00	0.00	0.00	0.0
DEPT OF LABOR SPEC STATE TRUST	1,541,289.48	434,633.75	0.00	407,721.72	1,568,201.51	-42,753.81	1,525,447.7
BLUE WATER DITCH FLOOD CONTROL	0.00	0.00	0.00	0.00	0.00	0.00	0.0
Illinois Secure Choice Administrative Fund	259.17	2,468.37	0.00	0.00	2,727.54	0.00	2,727.5
Dept of Labor Federal Indirect Cost Fund	0.00	0.00	0.00	0.00	0.00	0.00	0.0
PUBLIC HEALTH WATER PERMIT	202,708.27	57,101.00	-150,000.00	29,453.00	80,356.27	-9,967.50	70,388.7
AML RECLAMATION SET ASIDE	56,013,887.28	6,691,859.95	0.00	0.00	62,705,747.23	0.00	62,705,747.2
NURSING DEDICATED & PROFESSNL	15,739,288.79	10,907,632.69	-13,998,511.16	2,990,278.66	9,658,131.66	-61,208.65	9,596,923.0
OPTOMETRIC LICENSING & DISCIPLINARY BOARD	1,099,223.29	911,729.41	-448,115.79	259,467.92	1,303,368.99	0.00	1,303,368.9
FISH & WILDLIFE ENDOWMENT	2,525,720.13	103,454.13	0.00	0.00	2,629,174.26	0.00	2,629,174.2
UNDERGROUND RESOURCE CONSERV	2,553,703.51	587,251.42	748,100.00	1,478,534.92	2,410,520.01	-1,339.16	2,409,180.8
MANDATORY ARBITRATION	22,954,340.94	3,756,182.01	2,454,747.48	5,123,483.35	24,041,787.08	-61,557.34	23,980,229.7
Private Vehicle Use Home Rule Fund	4,068,943.83	14,477,069.74	-1,089.00	15,037,109.83	3,507,814.74	0.00	3,507,814.7
STATE RAIL FREIGHT LOAN REPAY	3,506,232.89	499,769.97	0.00	0.00	4,006,002.86	0.00	4,006,002.8
SUPREME COURT FEDERAL PROJECTS	5,012.22	791,568.90	0.00	755,418.71	41,162.41	-41,162.41	0.0
WATER REVOLVING	112,601,505.34	647,443,310.99	-1,446,550.00	578,456,051.70	180,142,214.63	-2,598,125.98	177,544,088.6
IL RACING BOARD CHARITY	110,319.00	780,000.00	0.00	852,901.08	37,417.92	0.00	37,417.9
LASALLE VETERANS HOME	10,324,106.35	11,218,421.56	1,850.00	10,889,972.88	10,654,405.03	-20,840.44	10,633,564.5
ANNA VETERANS HOME	2,356,993.11	4,385,758.93	411.00	2,931,900.26	3,811,262.78	-65,656.34	3,745,606.4
SELF-INSURERS ADMINISTRATION	21,270.25	266,500.37	-3,577.00	164,897.27	119,296.35	0.00	119,296.3
DRUNK&DRUGGED DRIVING PREVENT	31,447.26	1,169,785.00	-20,190.00	861,422.39	319,619.87	-12,838.00	306,781.8

FINANCIALS							
	Prev Year	FY20	FY20	FY20	Ending	Warrants	Available
Fund	Cash Bal	Receipts	Transfers	Disbursements	Cash Balance	Outstanding	Balance
POLLUTION CONTROL BOARD	30,733.40	1,125.00	0.00	0.00	31,858.40	0.00	31,858.40
	710,552,113.70	2,758,490,690.37	-712,787,011.83	2,378,901,623.01	377,354,169.23	-95,879,224.05	281,474,945.18
METHAMPHETAMINE LAW ENFORCEMENT FUND	288,398.18	38,399.60	0.00	0.00	326,797.78	0.00	326,797.78
HOSPITAL BASIC SERVICES PRESERVATION FUND	91,666.66	274,999.98	-274,999.98		91,666.66		91,666.66
LONG TERM CARE MONITOR/RECEIVE	3,527,562.48 44,763,932.32	24,000,635.67 57,064,075.93	3,445,482.14	21,125,798.98 76,998,616.49	9,847,881.31 24,822,683.76	-12,644.59 5,263.00	9,835,236.72 24,827,946.76
HOME CARE SERVICES AGENCY LICENSURE FUND	1,191,225.86	1,330,600.00	-3,582.00	1,435,477.18	1,082,766.68	-1,045.96	1,081,720.72
COMMUNITY WATER SUPPLY LABORATORY	1,087,356.83	628,657.25	-7,600.00	904,474.00	803,940.08	-3,940.00	800,000.08
MOTOR FUEL & PETROLEUM STRDS	171,910.31	15,299.80	0.00	26,654.89	160,555.22	0.00	160,555.22
FERTILIZER CONTROL	989,261.38	1,657,604.10	-6,898.00	1,405,712.96	1,234,254.52	-1,900.00	1,232,354.52
REGULATORY	191,880.77	85,335.75	-100,000.00	39,764.78	137,451.74	0.00	137,451.74
SECURITIES INVESTORS EDUCATION	6,091,737.81	0.00	-1,501,100.00	210,477.18	4,380,160.63	0.00	4,380,160.63
STATE FURBEARER	487,898.83	83,093.23	31,069.00	5,057.60	597,003.46	0.00	597,003.46
USED TIRE MANAGEMENT	7,378,686.91	14,076,118.03	-7,558,341.48	8,811,194.97	5,085,268.49	-24,758.34	5,060,510.15
SECRETARY OF STATE INTERAGENCY	311,111.07	0.00	-9,858.00	57,731.18	243,521.89	0.00	243,521.89
IL EXECUTIVE MANSION TRUST	59,655.27	9,450.00	0.00	0.00	69,105.27	0.00	69,105.27
GUARDIANSHIP & ADVOCACY	3,398,141.11	1,335,813.91	0.00	1,177,598.92	3,556,356.10	-584.70	3,555,771.40
NATURAL AREAS ACQUISITION	14,682,017.78	11,584,821.73	-72,900.00	9,677,869.94	16,516,069.57	-1,076,981.94	15,439,087.63
OPEN SPACE LANDS ACQUISTION	43,659,127.92	27,708,007.37	-12,943.00	19,585,545.46	51,768,646.83	-1,070,981.94	51,768,646.83
WORKING CAPITAL REVOLVING	1,974,326.89	33,426,518.60	-126,522.00	34,201,089.89	1,073,212.60	-218,837.78	854,374.82
STATE GARAGE REVOLVING	5,494,259.60	55,977,546.19	-515,370.00	58,209,457.26	2,746,901.73	-713,916.91	2,032,984.82
Technology Management Revolving Fund	23,008,409.01	250,503,490.25	-365,601.84	260,046,457.33	13,099,840.09	-507,864.47	12,591,975.62
PAPER & PRINTING REVOLVING	0.00	0.00	0.00	0.00	0.00	0.00	0.00
AIR TRANSPORTATION REVOLVING	918,256.24	1,107.24	0.00	66,326.58	853,036.90	-76.60	852,960.30
TAX RECOVERY	2,752,291.52	1,253,117.02	0.00	1,190,534.71	2,814,873.83	-219,834.26	2,595,039.57
FACILITIES MANAGEMENT REVOLV	8,561,303.00	201,695,172.65	-957,925.00	197,509,414.18	11,789,136.47	-3,186,960.14	8,602,176.33
PROFESSIONAL SERVICES	5,269,605.63	90,103.57	32,945,474.00	36,255,972.75	2,049,210.45	-16,535.16	2,032,675.29
ICJIA Violence Prevention Special Projects Fund	1,404,371.02	0.00	0.00	881,645.48	522,725.54	-20,849.40	501,876.14
SOUTH SUBURBAN BROWNFIELDS REDEVELOPMENT	0.00	0.00	0.00	0.00	0.00	0.00	0.00
SOUTH SUBURBAN INCREMENT	0.00	0.00	0.00	0.00	0.00	0.00	0.00
FAMILY RESPONSIBILITY	369,153.77	133,260.00	0.00	177,116.70	325,297.07	-841.93	324,455.14
MOTOR VEHICLE REVIEW BOARD	143,575.64	211,692.50	-3,200.00	269,935.84	82,132.30	-455.00	81,677.30
State Coronavirus Urgent Remediation Emergency Fund (State							
CURE)	0.00	0.00	2,700,000,000.00	0.00	2,700,000,000.00	0.00	2,700,000,000.00
Local Coronavirus Urgent Remediation Emergency Fund (Local CURE)	0.00	0.00	0.00	0.00	0.00	0.00	0.00
AFRICAN-AMERICAN HIV/AIDS RESPONSE FUND	265.22	0.00	0.00	0.00	265.22	0.00	265.22
TATTOO AND BODY PIERCING ESTABLISHMENT REGISTRATION	1,044,346.22	448,124.18	-500,706.00	421,455.32	570,309.08	-31,912.50	538,396.58
STATE POLICE VEHICLE MAINTENANCE FUND	519,113.20	415,361.26	30,879.56	474,525.00	490,829.02	0.00	490,829.02
COUNTY PROVIDER TRUST	46,841,755.91	2,129,321,519.04	0.00	2,173,839,370.55	2,323,904.40	-932.87	2,322,971.53
TREASURER'S RENTAL FEE	23,793.60	20,986.60	0.00	0.00	44,780.20	0.00	44,780.20
WORKERS' COMPENSATION REVOLVING	18,143,471.28	1,653,686.59	97,786,860.00	106,110,112.13	11,473,905.74	0.00	11,473,905.74
FEDERAL SUPPORT AGREEMENT REV	1,045,845.05	26,351,388.60	-13,469.76	25,926,967.30	1,456,796.59	-144,095.30	1,312,701.29
AMBULANCE REVOLVING LOAN FUND	971.63	307,799.04	0.00	282,884.73	25,885.94	0.00	25,885.94
CRIMINAL JUSTICE INFORMATION PROJECTS	241,798.30	1,731,798.14	9,948,800.19	1,666,814.12	10,255,582.51	-47,316.94	10,208,265.57
ENVIRONMENTAL LAB CERTIFICAT	184,175.89	401,368.90	-2,100.00	371,559.77	211,885.02	0.00	211,885.02
MPEA TRUST	21,361,042.01	137,687,783.84	0.00	158,221,917.77	826,908.08	0.00	826,908.08
FEDERAL HOME INVESTMENT TRUST	52,634.83	527.70	-47,899.53	0.00	5,263.00	-5,263.00	0.00
IL COMM COLL BRD CONTRCT & GRT	240,664.29	184,920.00	212,051.22	395,144.07	242,491.44	0.00	242,491.44
PUBLIC HEALTH LAB SERVS REV	5,724,134.99	2,591,585.80	-1,544,837.05	4,157,166.34	2,613,717.40	-7,792.53	2,605,924.87
PROVIDER INQUIRY TRUST	291,515.94	364,835.56	0.00	455,816.40	200,535.10	0.00	200,535.10
AUDIT EXPENSE	34,945,326.25	2,167,987.62	23,238,471.30	25,542,296.77	34,809,488.40	-129,889.84	34,679,598.56
FEDERAL NATNL COMM SERVICES	333,289.30	0.00	-333,289.00	0.00	0.30	0.00	0.30
CARE PROV FOR PERSONS WITH DD	14,714,937.43	38,503,617.82	-13,975.00	37,144,296.02	16,060,284.23	0.00	16,060,284.23
LONG TERM CARE PROVIDER	14,167,526.19	360,135,363.18	9,979,351.00	357,785,462.84	26,496,777.53	-1,590,525.30	24,906,252.23
HOSPITAL PROVIDER	296,296,766.52	3,538,710,160.14	-375,115,090.00	3,227,056,791.55	232,835,045.11	-515,178.35	232,319,866.76
	1						
EMPLOYMENT & TRAINING	2,213,060.37	356,344,209.29	0.00	354,891,778.00	3,665,491.66	-926,844.23	2,738,647.43

FINANCIALS							
Fund	Prev Year Cash Bal	FY20 Receipts	FY20 Transfers	FY20 Disbursements	Ending Cash Balance	Warrants Outstanding	Available Balance
ICCB FEDERAL TRUST	994,167.73	70,725.75	0.00	111,785.48	953,108.00	0.00	953,108.00
STATE PHEASANT	3,503,418.85	433,730.96	155,345.00	201,713.96	3,890,780.85	0.00	3,890,780.8
SPECIAL ED MEDICAID MATCHING	1,433,853.08	157,011,918.00	-7,016.00	156,822,739.99	1,616,015.09	-1,549,315.03	66,700.0
LAW ENFORCEMENT CAMERA GRANT FUND	3,593,080.00	1,728,526.24	-1,000,000.00	2,592,805.23	1,728,801.01	0.00	1,728,801.0
CHILD LABOR ENFORCEMENT	896,122.97	670,367.57	-900.00	584,721.32	980,869.22	0.00	980,869.2
Illinois ABLE Accounts Administrative Fund	3,265.13	4,904.81	0.00	0.00	8,169.94	0.00	8,169.9
IMSA SPECIAL PURPOSES TRUST	548,973.87	951,423.08	0.00	1,112,051.77	388,345.18	-14,789.41	373,555.7
LEAD POISONING SCREENING, PREVENTION, AND ABATEMENT	3,064,183.76	11,575,407.37	-26,151.50	6,435,887.22	8,177,552.41	-223,942.72	7,953,609.6
SECURITIES AUDIT & ENFORCEMENT	20,066,172.88	10,996,144.18	-3,881,846.39	7,232,709.49	19,947,761.18	-587.95	19,947,173.2
DEPT OF BUSINESS SERV SP OPS	5,799,212.69	16,449,783.31	-4,798,007.61	11,058,501.85	6,392,486.54	-1,119.31	6,391,367.2
Illinois Telecommunications Access Corporation Fund	0.00	367,018.96	0.00	342,506.42	24,512.54	-24,512.54	0.0
HEALTH&HUMAN SERV MEDICAID TR	18,411,818.73	12,555,861.51	19,990,754.00	25,538,921.70	25,419,512.54	-54,251.73	25,365,260.8
PRISONER REVIEW BOARD VEHICLE AND EQUIPMENT	259,650.06	68,383.91	0.00	73,777.08	254,256.89	-2,275.90	251,980.9
DRUG TREATMENT	472,268.65	2,868,664.04	788,410.84	1,822,757.20	2,306,586.33	0.00	2,306,586.3
FEED CONTROL	1,285,119.66	2,381,409.99	-1,008,112.00	1,468,867.59	1,189,550.06	-4,291.45	1,185,258.6
TANNING FACILITY PERMIT	121,769.32	103,250.00	-300.00	213,681.93	11,037.39	-3,850.00	7,187.3
Equity in Long-term Care Quality	5,042,630.97	2,126,011.30	-300.00	0.00	7,168,642.27	-3,850.00	7,168,642.2
PLUMBING LICENSURE & PROGRAM		2,126,011.30					
	3,624,494.65		-2,012,505.00	2,668,252.63	1,025,504.15	-7,550.00	1,017,954.1
STATE TREASURER'S BANK SERVICE	634,951.72 36.709.71	0.00	6,074,375.00	6,042,618.56	666,708.16	-78,490.78	588,217.3
SECRETARY OF STATE EVIDENCE		-,	0.00	0.00	40,294.62	0.00	40,294.6
NATURAL HERITAGE	42,555.14	0.00	18,000.00	0.00	60,555.14	0.00	60,555.1
MCCORMICK PLACE EXPANSION PROJ	0.00	217,804,376.03	-27,004,807.23	163,632,006.14	879,335.24	0.00	879,335.2
INSURANCE PREMIUM TAX REFUND	2,035,186.12	2,579,000.00	3,021.00	1,937,290.10	2,679,917.02	-11,476.00	2,668,441.0
ICC FEDERAL GRANTS TRUST	0.00	0.00	0.00	0.00	0.00	0.00	0.0
CORPORATE FRANCHISE TAX REFUND	2,382,919.72	4,116,378.88	-2,243,339.00	149,834.40	4,106,125.20	-27,422.66	4,078,702.5
TAX COMPLIANCE & ADMIN	28,185,805.87	76,872,553.85	-393,523.40	89,739,276.55	14,925,559.77	-23,201.59	14,902,358.1
APPRAISAL ADMINISTRATION	89,408.12	2,216,267.66	-4,070.00	902,841.68	1,398,764.10	-579.95	1,398,184.1
SMALL BUS ENVIRONMENTAL ASSIST	158,091.00	318,750.00	-125,673.65	308,835.33	42,332.02	0.00	42,332.0
REGUL EVAL & BASIC ENFORCEMENT	105,371.30	42,600.00	0.00	36,696.80	111,274.50	0.00	111,274.5
SEXUAL ASSAULT SERVICES	180,279.09	95,758.07	0.00	100,000.00	176,037.16	0.00	176,037.1
IL HABITAT ENDOWMENT TRUST	12,425,370.81	218,161.78	0.00	0.00	12,643,532.59	0.00	12,643,532.5
IL HABITAT	8,786,355.21	1,134,352.48	-186,414.00	1,335,280.66	8,399,013.03	-196,153.00	8,202,860.0
GAINING EARLY AWARENESS AND READINESS FOR UNDERGRADUATE PROGRAMS FUND	3,257,503.48	58,710.79	0.00	0.00	3,316,214.27	0.00	3,316,214.2
SENIOR HEALTH INSURANCE PROG	24,194.24	1,553,698.21	0.00	1,556,514.58	21,377.87	-2,549.20	18,828.6
TRAUMA CENTER	4,751,878.98	8,760,733.11	204,871.17	8,404,371.09	5,313,112.17	0.00	5,313,112.1
EMS ASSISTANCE	185,641.24	667,751.00	11,828.83	675,783.48	189,437.59	-2,500.00	186,937.5
Autism Care Fund	39,260.40	0.00	0.00	0.00	39,260.40	0.00	39,260.4
PROTEST	76,603,453.81	10,054,558.62	-400,516.72	343,908.34	85,913,587.37	0.00	85,913,587.3
DEAF AND HARD OF HEARING SPECIAL PROJECTS FUND	9,724.50	52,841.00	4,239.00	44,223.45	22,581.05	0.00	22,581.0
COMPREHENSIVE REGIONAL PLANNING FUND	0.00	0.00	0.00	0.00	0.00	0.00	0.0
Grant Accountability and Transparency Fund	1,514,204.73	1,974,226.04	-594.00	2,681,612.16	806,224.61	0.00	806,224.6
DHS SPECIAL PURPOSE TRUST	72,590,855.44	338,104,285.20	12,568,234.89	332,607,533.77	90,655,841.76	-1,998,368.20	88,657,473.5
George Bailey Memorial Fund	103,082.37	3,359.86	0.00	0.00	106,442.23	0.00	106,442.2
SBE FEDERAL DEPT OF AGRI	1,356,271.03	751,381,195.38	0.00	751,501,150.29	1,236,316.12	-610,846.02	625,470.1
Coronavirus Urgent Remediation Emergency Borrowing Fund	0.00	0.00	0.00	0.00	0.00	0.00	0.0
COMMON SCHOOL	41,021,369.43	182,078,244.87	8,118,654,482.80	8,324,716,555.16	17,037,541.94	-227,425.18	16,810,116.7
MOTOR FUEL TAX-COUNTIES	731,056.06	0.00	190,195,488.47	190,926,544.53	0.00	0.00	0.0
MOTOR FUEL TAX-MUNICIPALITIES	289,211.60	0.00	266,740,887.85	266,907,693.47	122,405.98	-122,405.98	0.0
MOTOR FUEL TAX-MONICIPALITIES	103,199.58	0.00	86,324,087.74	86,427,287.32	0.00	0.00	0.0
STATE COLLEGE & UNIV TRUST	290,212.07	240,700.00	0.00	331,886.50	199,025.57	-20,450.00	178,575.5
	111,411.00	91,875.00	0.00	95,750.00	107,536.00	0.00	107,536.0
DCEO PROJECTS FUND	0.00	566,978.00	0.00	566,978.00	0.00	0.00	0.
PUBLIC AID RECOVERIES TRUST	210,296,700.94	1,025,481,617.06	-392,631,908.30	734,421,627.53	108,724,782.17	-402,488.78	108,322,293.3
ALTERNATE FUELS	2,579,795.01	1,894,260.00	-1,500,000.00	225,000.00	2,749,055.01	0.00	2,749,055.0
ILLINOIS POWER AGENCY TRUST FUND	0.00	1,849,049.68	0.00	1,849,049.68	0.00	0.00	0.0
ILLINOIS POWER AGENCY OPERATIONS	4,257,815.03	4,907,164.53	0.00	4,697,849.64	4,467,129.92	-500.00	4,466,629.9
SUPREME COURT HISTORIC PRESERVATION FUND	779,103.69	513,500.61	0.00	557,143.69	735,460.61	-256.35	735,204.

155

FINANCIALS							
	Prev Year	FY20	FY20	FY20	Ending	Warrants	Available
Fund	Cash Bal	Receipts	Transfers	Disbursements	Cash Balance	Outstanding	Balance
MULTIPLE SCLEROSIS RESEARCH	740,120.02	363,193.23	0.00	226,738.18	876,575.07	0.00	876,575.07
LIVESTOCK MGMT FACILITIES	89,263.98	23,355.00	0.00	43,102.24	69,516.74	0.00	69,516.74
SECOND INJURY	855,377.37	879,473.82	-100.61	904,137.22	830,613.36	-3,033.40	827,579.96
FEDERAL HIGH SPEED RAIL TRUST	19,079,660.61	12,412,689.74	-14,092.00	9,223,780.91	22,254,477.44	-7,585.92	22,246,891.52
COURT OF CLAIMS ADMIN & GRANT	0.00	87,310.24	0.00	87,310.24	0.00	0.00	0.00
CHARITABLE TRUST STABILIZATION FUND	2,156,584.97	528,269.65	0.00	1,248,467.11	1,436,387.51	-19,600.00	1,416,787.51
SAFETY RESPONSIBILITY	1,593,872.61	1,047,201.14	-285,451.28	514,585.82	1,841,036.65	-14,890.00	1,826,146.65
QUALITY OF LIFE ENDOWMENT FUND	974,104.94	544,830.50	0.00	425,617.94	1,093,317.50	-15,210.85	1,078,106.65
IL STATE FAIR	5,581,944.33	5,400,872.33	-2,080,088.00	6,729,556.92	2,173,171.74	-3,522.68	2,169,649.06
FEDERAL AGRICULTURAL MARKETING SERVICE	215.75	0.00	0.00	0.00	215.75	0.00	215.75
AGRICULTURAL MASTER	807,974.07	1,616,177.72	-71,315.00	1,106,292.44	1,246,544.35	0.00	1,246,544.35
FLOOD CONTROL LAND LEASE	54,649.34	621,552.31	0.00	561,232.64	114,969.01	-107,485.54	7,483.47
SEX OFFENDER INVESTIGATION	28,079.96	13,569.41	0.00	0.00	41,649.37	0.00	41,649.37
EMPLOYEE CALSSSIFICATION	165,417.60	11,260.00	570.40	35,398.26	141,849.74	0.00	141,849.74
GI EDUCATION	1,344,431.64	1,318,329.09	0.00	1,091,822.04	1,570,938.69	-23.10	1,570,915.59
INTERPRETERS FOR THE DEAF	611,184.62	170,517.55	-4,239.00	153,026.53	624,436.64	-531.15	623,905.49
ILLINOIS STATE TOLL HIGHWAY CONSTRUCTION	0.00	0.00	0.00	0.00	0.00	0.00	0.00
INDIGENT BAIID	57,231.76	249,517.90	0.00	227,409.85	79,339.81	-33,904.37	45,435.44
IL TOURISM TAX	4,432,468.40	23,409,347.49	0.00	26,366,306.52	1,475,509.37	-564.39	1,474,944.98
MONITORING DEVICE DRIVING PERMIT ADMINISTRATION FEE	5,247,266.56	1,701,344.41	-912.00	2,046,911.97	4,900,787.00	-119.35	4,900,667.65
ROTARY CLUB	4,842.00	3,835.00	0.00	0.00	8,677.00	0.00	8,677.00
ILLINOIS STATE TOLL HIGHWAY AUTHORITY FUND	940,499,935.25	1,757,605,731.36	-499,550.00	1,932,854,609.96	764,751,506.65	-2,995,391.32	761,756,115.33
GROUP INSURANCE PREMIUM	3,764,219.13	88,878,654.16	-10,561.00	91,439,803.88	1,191,584.74	-39,833.34	1,151,751.40
AUTISM AWARENESS	7,600.00	19,775.00	0.00	21,700.00	5,675.00	-5,675.00	0.00
OVARIAN CANCER AWARENESS	16,390.00	12,270.00	0.00	15,000.00	13,660.00	0.00	13,660.00
PAYROLL CONSOLIDATION	185,334,552.05	5,215,640,437.09	0.00	5,301,192,431.04	99,782,558.10	-99,782,558.10	0.00
Parity Advancement Fund	209,750.00	1,325,000.00	0.00	0.00	1,534,750.00	0.00	1,534,750.00
COMMERCIAL CONSOLIDATION	301,590,675.23	65,382,722,679.12	0.00	65,434,436,244.82	249,877,109.53	-249,877,109.53	0.00
ILL. PROFESSIONAL GOLFERS ASSOC. FOUNDATION JUNIOR GOLF FUND	28,764.00	47,269.00	0.00	12,000.00	64,033.00	0.00	64,033.00
BOY SCOUT AND GIRL SCOUT	20,150.00	18,700.00	0.00	21,100.00	17,750.00	0.00	17,750.00
LAND & WATER RECREATION	162,057.41	2,281,000.00	0.00	2,281,000.00	162,057.41	0.00	162,057.41
AGRICULTURE IN THE CLASSROOM	47,275.00	125,800.00	0.00	115,000.00	58,075.00	0.00	58,075.00
SHEET METAL WORKERS INTERNATIONAL ASSOCIATION OF ILLINOIS	23,723.00	2,818.00	0.00	0.00	26,541.00	0.00	26,541.00
AUTOIMMUNE DISEASE RESEARCH	47,258.91	850.94	0.00	0.00	48,109.85	0.00	48,109.85
LIBRARY SERVICES	37,510.43	4,902,085.90	0.00	4,901,737.74	37,858.59	-2,765.00	35,093.59
STATE LIBRARY	18,446.07	9,353.09	0.00	3,264.47	24,534.69	0.00	24,534.69
TEACHERS RETIREMENT SYSTEM	557,224,970.62	7,343,526,572.16	-258,886.00	7,318,087,001.13	582,405,655.65	-582,065,985.30	339,670.35
WHOLESOME MEAT	1,699,275.17	7,578,748.68	0.00	7,837,955.98	1,440,067.87	-5,509.02	1,434,558.85
JUDGES RETIREMENT SYSTEM	26,196,478.08	174,083,266.19	-38,151.00	165,345,177.41	34,896,415.86	-122,804.18	34,773,611.68
PREDATORY LENDING DATABASE PROGRAM FUND	0.00	0.00	0.00	0.00	0.00	0.00	0.00
STATE EMPLOYEES RETIREMENT SYS	216,514,788.10	2,965,354,558.69	-105,736.00	2,885,286,681.94	296,476,928.85	-12,696,486.15	283,780,442.70
SEC OF STATE IDENTIFICATION SECURITY AND THEFT PREVENTION	33,243,680.26	496,974.48	8,265,024.00	13,819,866.25	28,185,812.49	-11,637.60	28,174,174.89
GENERAL ASSEMBLY RETIREMENT	4,187,968.36	27,912,712.02	-35,522.00	26,174,613.32	5,891,247.32	-40,167.81	5,851,079.51
UNCLAIMED PROPERTY TRUST	205,045,055.79	345,892,280.58	-229,499,848.43	161,539,282.27	159,898,205.67	-12,976,926.40	146,921,279.27
SECRETARY OF STATE SPEC SERV	9,014,739.24	21,504,310.94	-46,824.00	19,265,544.69	11,206,681.49	-61,435.41	11,145,246.08
NUCLEAR CIVIL PROTECTION PLAN	263,905.17	4,668,317.34	0.00	4,927,294.57	4,927.94	-4,927.93	0.01
WARRANT ESCHEAT	1,069,183.17	29,920,123.53	-23,326,662.95	6,749,366.93	913,276.82	-413,276.82	500,000.00
CRIMINAL JUSTICE TRUST	9,440,834.41	111,362,242.12	-294.35	82,872,268.57	37,930,513.61	-442,037.09	37,488,476.52
Roadside Monarch Habitat Fund	120.00	90.00	0.00	0.00	210.00	0.00	210.00
FEDERAL AID DISASTER	146,585.01	16,351,073.26	0.00	15,922,255.79	575,402.48	-462,194.13	113,208.35
Child Bereavement Fund	0.00	0.00	0.00	0.00	0.00	0.00	0.00
OLD AGE SURVIVORS INSURANCE	1,520,101.12	65,226,561.91	0.00	65,100,734.20	1,645,928.83	-39,929.50	1,605,999.33
SUPPORT OUR TROOPS	55,325.00	42,700.00	0.00	65,000.00	33,025.00	0.00	33,025.00
FEDERAL CIVIL PREPARED ADMIN	31,972.82	787,883.53	0.00	775,875.92	43,980.43	-15,517.61	28,462.82
FEDERAL CIVIL PREPARED ADMIN SCHOOL FACILITY OCCUPATION TAX	31,972.82 28,453,693.13	787,883.53 149,251,262.67	0.00 -7,964.00	151,312,726.50	26,384,265.30	-15,517.61	26,384,265.30

156

FINANCIALS							
Fund	Prev Year Cash Bal	FY20 Receipts	FY20 Transfers	FY20 Disbursements	Ending Cash Balance	Warrants Outstanding	Available Balance
State Military Justice Fund	80,000.00	0.00	0.00	0.00	80,000.00	0.00	80,000.00
VETERANS' AFFAIRS STATE PROJECTS FUND	36,273.99	0.00	0.00	36,155.63	118.36	0.00	118.3
EARLY INTERVENTION SERVICES REVOLVING	7,324,294.55	159,816,990.52	-28,000.00	160,735,035.63	6,378,249.44	-978,683.76	5,399,565.6
ELECTRONIC HEALTH RECORD INCENTIVE	155,376.24	7,749,500.00	-2,575.00	7,686,824.00	215,477.24	-212,500.00	2,977.2
WILDLIFE PRAIRIE PARK	21,773.02	15,026.62	0.00	0.00	36,799.64	0.00	36,799.6
ATHLETICS SUPERVISION & REGULATION	109,664.27	172,878.30	0.00	22,843.67	259,698.90	0.00	259,698.9
STATE SMALL BUSINESS CREDIT INITIATIVE	34,757,157.97	9,934,173.79	-378,418.22	15,688,776.31	28,624,137.23	0.00	28,624,137.2
MASTER MASON	11,988.50	33,500.25	0.00	31,091.00	14,397.75	-10,000.00	4,397.7
DEPARTMENT OF HUMAN SERVICES COMMUNITY	23,697,379.09	7,954,903.82	22,697,679.39	20,614,212.89	33,735,749.41	-103,265.50	33,632,483.9
IL FIRE FIGHTERS' MEMORIAL	6,863,079.42	486,711.00	-5,000,000.00	93,663.18	2,256,127.24	0.00	2,256,127.2
AFTER-SCHOOL RESCUE	50,364.91	0.00	0.00	0.00	50,364.91	0.00	50,364.9
IL STATE CRIME STOPPERS ASSOCIATION	7,749.79	0.00	0.00	0.00	7,749.79	0.00	7,749.7
STATE ASSET FORFEITURE	1,763,639.60	1,847,648.95	-100,000.00	1,437,424.76	2,073,863.79	-154,516.21	1,919,347.5
LOCAL GOVERNMENT DISTRIBUTIVE	122,239,288.97	1,273,418,054.16	359,417,059.39	1,626,575,361.75	128,499,040.77	-781,891.53	127,717,149.2
POLICE TRAINING BOARD SERVICES	7,108.42	0.00	0.00	0.00	7,108.42	0.00	7,108.4
FEDERAL ASSET FORFEITURE	864,118.81	576,411.28	0.00	946,310.21	494,219.88	0.00	494,219.8
THE MONEY FOLLOWS THE PERSON BUDGET TRANSFER	5,234,313.89	659,955.15	0.00	628,014.38	5,266,254.66	0.00	5,266,254.6
DEPT OF CORRECTIONS REIMBURSEM	37,709,200.13	22,230,590.71	-189,154.28	36,020,377.57	23,730,258.99	-99,284.75	23,630,974.2
HEALTH FACILITY PLAN REVIEW	1,235,245.05	1,405,480.70	-12,121.00	1,612,074.66	1,016,530.09	0.00	1,016,530.0
SEX OFFENDER MANAGEMENT BOARD	186,353.73	40,018.99	-100,000.00	11,165.65	115,207.07	0.00	115,207.0
DOMESTIC VIOLENCE ABUSER SERVI	126,769.44	31,661.77	0.00	0.00	158,431.21	0.00	158,431.2
IL STATE BOARD OF INVESTMENTS	488,944.72	5,902,197.70	0.00	5,382,040.89	1,009,101.53	-16,052.81	993,048.7
ENERGY EFFICIENCY PORTFOLIO STANDARDS	192,223.84	326.11	3,682.00	196,231.95	0.00	0.00	0.0
IL DEPT OF CORRECTIONS PAROLE DIVISION OFFENDER SUPERVISION	24,307.16	1,585.79	0.00	0.00	25,892.95	0.00	25,892.9
ATTORNEY GENERAL TOBACCO	979,911.09	2,500,000.00	0.00	2,947,276.10	532,634.99	0.00	532,634.9
IL WORKERS' COMP COMM OPERATNS	13,037,240.12	27,727,448.65	-5,204,592.28	27,763,724.95	7,796,371.54	-6,128.39	7,790,243.1
Offender Registration Fund	387,444.06	195,003.21	8,132.84	236,414.38	354,165.73	0.00	354,165.7
LEADS MAINTENANCE	1,093,539.88	806,200.90	-500,000.00	894,415.41	505,325.37	0.00	505,325.3
STATE OFFENDER DNA IDENTIFICAT	1,151,624.71	1,494,700.15	0.00	1,910,549.49	735,775.37	0.00	735,775.3
IL HISTORIC SITES	901,021.20	1,508,429.12	-13,200.00	655,719.37	1,740,530.95	-12,817.04	1,727,713.9
DEATH PENALTY ABOLITION	5,787,485.48	0.00	-1,506,142.00	1,372,748.04	2,908,595.44	0.00	2,908,595.4
ELECTRONIC BENEFITS TRANSFERS	0.00	148,873,732.00	0.00	136,873,732.00	12,000,000.00	-12,000,000.00	0.0
AG COURT ORDER & VOL COMPLY	22,984,994.18	21,939,026.00	1.00	14,356,900.75	30,567,120.43	-87,678.25	30,479,442.1
COMPTROLLER'S ADMINISTRATIVE	2,061,997.05	651,065.34	21,912.00	692,477.87	2,043,015.02	-2,302.63	2,040,712.3
PUBLIC PENSION REGULATION	5,679,708.16	1,971,276.26	-1,991,752.56	1,562,079.20	4,097,152.66	0.00	4,097,152.6
CONSERVATION POLICE OPERATIONS ASSISTANCE	774,661.29	879,458.50	0.00	563,551.66	1,090,568.13	0.00	1,090,568.1
DRYCLEANER ENVIRON RESPONSE TR	1,604,956.51	1,686,153.17	0.00	1,752,206.42	1,538,903.26	-595,069.59	943,833.6
IL CHARITY BUREAU	469,238.11	1,586,029.06	0.00	2,001,602.36	53,664.81	-200.00	53,464.8
SUPPLEMENTAL LOW INCOME ENERGY	115,617,839.68	101,605,078.98	-99,997,830.00	52,012,135.01	65,212,953.65	-9,549.50	65,203,404.1
ANTI-POLLUTION	2,164,278.64	0.00	0.00	0.00	2,164,278.64	0.00	2,164,278.6
WORKFORCE, TECHNOLOGY, AND ECO	148,974.24	69,582.62	0.00	24,297.40	194,259.46	0.00	194,259.4
TRANSPORTATION BOND, SERIES A FUND	1,092,882.90	607,572,808.17	0.00	218,877,174.05	389,788,517.02	-31,394,586.06	358,393,930.9
TRANSPORTATION BOND, SERIES B FUND	177,338,730.20	80,044,983.64	-315,000.00	110,952,635.83	146,116,078.01	-7,151.45	146,108,926.5
GOOD SAMARITAN ENERGY TRUST	14,472.78	0.00	0.00	0.00	14,472.78	0.00	14,472.7
IL PREPAID TUITION TRUST	2,826,877.30	148,595,445.85	0.00	146,863,112.64	4,559,210.51	-2,721,221.91	1,837,988.6
FLOOD PREVENTION OCCUPATION TAX	2,715,613.99	12,148,213.92	-708.00	12,341,498.17	2,521,621.74	0.00	2,521,621.7
DOWNSTATE TRANSIT IMPROVEMENT	24,107,729.03	0.00	0.00	4,104,392.61	20,003,336.42	-182,271.13	19,821,065.2
SBE FEDERAL AGENCY SERVICES	79,237.25	6,763,362.21	-1,976,802.48	4,451,541.58	414,255.40	-98,836.90	315,418.5
SBE FEDERAL DEPT OF EDUCATION	2,350,486.14	1,486,283,453.54	-18,958,980.57	1,468,409,895.17	1,265,063.94	-650,484.60	614,579.3
PAWNBROKER REGULATION	88,345.83	231,530.00	0.00	116,794.84	203,080.99	0.00	203,080.9
RENEWABLE ENERGY RESOURCES TR	6,164,658.63	6,096,014.16	-1,510,947.00	6,000,000.00	4,749,725.79	0.00	4,749,725.7
DCFS FEDERAL PROJECTS	578,712.66	2,554,931.54	0.00	2,332,012.42	801,631.78	-79,643.21	721,988.5
CHARTER SCHOOLS REVOLVING LOAN	26,832.78	0.00	0.00	0.00	26,832.78	0.00	26,832.7
SCHOOL INFRASTRUCTURE	46,817,942.76	46,520,122.11	-40,670,324.60	40,204,925.00	12,462,815.27	-3,434,537.50	9,028,277.7
SCHOOL TECHNOLOGY REVOLV LN	1,955,591.30	1,429,315.75	-40,670,524.60	866,285.00	2,518,622.05	-3,434,537.50	2,518,622.0
IL & MICHIGAN CANAL	7,117.78	5,625.00	0.00	11,879.06	863.72	0.00	863.7
	,,,,,,,,,,,,,,,,,,,,,,,,,,,,,,,,,,,,,,,	5,025.00	0.00	0.00	4,374,909.20	0.00	003.7

FINANCIALS							
Fund	Prev Year Cash Bal	FY20 Receipts	FY20 Transfers	FY20 Disbursements	Ending Cash Balance	Warrants Outstanding	Available Balance
FIRE TRUCK REVOLVING LOAN	323,514.56	2,309,243.32	0.00	2,500,590.65	132,167.23	0.00	132,167.23
OFF HIGHWAY VEHICLE TRAILS	2,307,951.22	348,577.46	0.00	1,269,172.01	1,387,356.67	0.00	1,387,356.67
	1,925.29	5,778.00	0.00	7,699.84	3.45	0.00	3.45
PESTICIDE CONTROL	4,598,201.57	6,318,956.75	-1,534,045.00	7,387,736.15	1,995,377.17	-3,082.87	1,992,294.30
COMMUNITY COLLEGE HEALTH INSUR	2,771,611.47	28,494,646.14	-9,553.00	30,523,867.78	732,836.83	-46,244.70	686,592.13
MPEA Reserve Fund	0.00	0.00	0.00	0.00	0.00	0.00	0.00
Savings Bank Regulatory Fund	989.465.29	777,028.60	-358,785.04	185,675.23	1,222,033.62	0.00	1,222,033.62
FIRE PREVENTION DIVISION	35,784.79	434,041.25	-62,580.04	343,997.65	63,248.35	0.00	63,248.35
DCFS SPECIAL PURPOSE TRUST	240,872.05	368,390.49	0.00	451,022.89	158,239.65	0.00	158,239.65
TAX SUSPENSE TRUST	4,434.00	74,292.70	0.00	69,908.52	8,818.18	0.00	8,818.18
IL PAN HELLENIC TRUST	162,399.22	59,875.00	0.00	46,921.00	175,353.22	-8,115.00	167,238.22
PARK DISTRICT YOUTH PROGRAM	9,750.00	25,575.00	0.00	27,000.00	8,325.00	-8,115.00	8,325.00
HOSPICE FUND	1,557.00	2,729.00	0.00	1,000.00	3,286.00	-3,000.00	286.00
Professional Sports Teams Education	730,475.00	1,607,600.00	-1,744,600.00	0.00	593,475.00	0.00	593,475.00
SEPTEMBER 11TH	850,038.06	110,675.00	0.00	368,327.07	592,385.99	0.00	592,385.99
TRANS SAFETY HIGHWAY HIRE-BACK	351,378.30	131,492.65	0.00	200,000.00	282,870.95	0.00	282,870.95
DHS FEDERAL PROJECTS	3,491,728.60	16,168,482.75	0.00	16,378,486.55	3,281,724.80	-263,171.00	3,018,553.80
Income Tax Bond Fund	0.00	0.00	0.00	0.00	0.00	0.00	0.00
IL ROUTE 66 HERITAGE PROJECT	105,800.00	188,150.00	0.00	240,000.00	53,950.00	0.00	53,950.00
ILLIANA EXPRESSWAY PROCEEDS	0.00	0.00	0.00	0.00	0.00	0.00	0.00
FOREIGN LANGUAGE INTERPRETER	517,798.53	23,574.02	0.00	39,396.26	501,976.29	-165.00	501,811.29
POLICE MEMORIAL COMMITTEE	79,433.53	565,719.33	0.00	200,000.00	445,152.86	0.00	445,152.86
MAMMOGRAM	57,194.00	101,865.00	0.00	114,338.00	44,721.00	0.00	44,721.00
ATTORNEY GENERAL WHISTLEBLOWER	16,353,419.55	6,888,168.87	-858.04	8,334,287.57	14,906,442.81	-30,562.85	14,875,879.96
Prostate Cancer Awareness Fund	0.00	0.00	0.00	0.00	0.00	0.00	0.00
STATE COOPERATIVE EXTEN SERV	317,942.00	18,434,450.00	-80,923.00	16,225,221.00	2,446,248.00	0.00	2,446,248.00
PORT DEVELOPMENT REVOLVNG LOAN	204,153.96	0.00	-204,153.00	0.00	0.96	0.00	0.96
TEMPORARY RELOCATION EXPENSES	468,503.92	12,710.85	0.00	0.00	481,214.77	0.00	481,214.77
HEALTH INFORMATION EXCHANGE	310,245.13	5,593.78	0.00	0.00	315,838.91	0.00	315,838.91
SPECIAL PROJECTS DIVISION	1,721,475.44	2,286,381.16	0.00	1,688,146.96	2,319,709.64	-3,991.56	2,315,718.08
PARTNERS FOR CONSERVATION	1,786,418.11	0.00	13,089,376.68	14,425,703.74	450,091.05	-69,629.31	380,461.74
PARTNERS FOR CONSERVATION PROJECTS	1,424,426.88	0.00	0.00	0.00	1,424,426.88	0.00	1,424,426.88
PEDIATRIC CANCER AWARENESS FUND	0.00	80.00	0.00	0.00	80.00	0.00	80.00
FUND FOR ILLINOIS' FUTURE	49,689.61	17,938.32	-61,181.00	0.00	6,446.93	0.00	6,446.93
Statewide 9-1-1 Fund	44,583,484.56	191,725,297.67	1,050,771.59	181,650,805.74	55,708,748.08	-17,420,985.50	38,287,762.58
WIRELESS CARRIER REIMBURSEMENT	1,846,838.54	1,655,390.41	-1,050,771.59	1,676,238.37	775,218.99	0.00	775,218.99
DEBT SETTLEMENT CONSUMER PROTECTION	366,419.46	6,604.88	0.00	0.00	373,024.34	0.00	373,024.34
CDB CONTRIBUTORY TRUST	8,279,345.58	12,818,059.41	-49,906.26	13,411,628.40	7,635,870.33	-1,355.65	7,634,514.68
SERVICES FOR OLDER AMERICANS	5,589,141.45	57,087,449.43	0.00	58,976,579.94	3,700,010.94	-2,025,163.40	1,674,847.54
QUINCY VETERAN HOME	17,239,080.73	21,936,343.90	4,935.25	20,773,720.46	18,406,639.42	-295,280.90	18,111,358.52
Horsemen's Council of Illinois Fund	0.00	0.00	0.00	0.00	0.00	0.00	0.00
INTERNATIONAL TOURISM	6,456,457.47	5,087,212.26	-1,514,352.86	4,428,583.70	5,600,733.17	-9,741.99	5,590,991.18
MOTOR VEHICLE LICENSE PLATE	16,662,748.31	12,235,707.67	-72,468.43	11,216,780.29	17,609,207.26	-2,096.70	17,607,110.56
SPECIAL OLYMPICS ILLINOIS	5,575.00	14,765.00	0.00	13,090.00	7,250.00	-7,250.00	0.00
CHICAGO TRAVEL INDUSTRY PROMOTION	689,460.05	9,783,817.93	0.00	13,090.00	185,403.32	-7,250.00	185,403.32
MATURED BOND & COUPON	0.00	0.00	0.00	0.00	0.00	0.00	0.00
PROSTATE CANCER RESEARCH	25,566.05	0.00	0.00	0.00	25,566.05	0.00	25,566.05
PUBLIC TRANSPORTATION	2,345,019.87	231,379,297.67	283,331,763.85	516,004,699.91	1,051,381.48	-1,569.12	1,049,812.36
REAL ESTATE RECOVERY	1,972,919.79	457,414.08	-1,350,906.00	0.00	1,079,427.87	0.00	1,079,427.87
ILLINOIS RACING QUARTER HORSE BREEDERS	77,065.76	20,385.58	0.00	1,350.00	96,101.34	0.00	96,101.34
HORSE RACING	5,583,416.67	6,467,863.47	29,146.00	4,477,584.27	7,602,841.87	-1,291.58	7,601,550.29
DEATH CERTIFICATE SURCHARGE	886,110.74	1,600,019.00	-10,890.00	2,229,616.25	245,623.49	-50,901.00	194,722.49
COMMERCE & COMM AFFAIRS ASST	1,775,311.19	5,195,550.72	-347,449.71	5,083,030.80	1,540,381.40	-52,690.30	1,487,691.10
STATE POLICE WIRELESS SERVICE	288,849.31	142,009.62	0.00	180,196.24	250,662.69	0.00	250,662.69
	1						
IL ADOPT REGISTRY & MED INFO	51,779.02	12,790.00	0.00	0.00	64,569.02	0.00	64,569.02
IL ADOPT REGISTRY & MED INFO CHICAGO POLICE MEMORIAL FOUNDATION	51,779.02 41,005.53	12,790.00 435,326.32	0.00 0.00	0.00	64,569.02 436,331.85	0.00	64,569.02 436,331.85

FINANCIALS							
Fund	Prev Year Cash Bal	FY20 Receipts	FY20 Transfers	FY20 Disbursements	Ending Cash Balance	Warrants Outstanding	Availabl Balanc
DHS STATE PROJECTS	2,422,189.59	56,332.97	0.00	1,113,346.52	1,365,176.04	0.00	1,365,176.0
COMMITMENT TO HUMAN SERVICES	172,425,568.18	661,384,954.84	6.03	746,107,929.69	87,702,599.36	-6,184,939.73	81,517,659.6
ALCOHOLISM & SUBSTANCE ABUSE	1,245,974.08	31,730,308.52	-7,797.50	31,956,647.05	1,011,838.05	-420,167.00	591,671.0
DOWNSTATE PUBL TRANSPORTATION	34,700,730.68	204,821,788.71	-12,268.00	207,199,794.39	32,310,457.00	-317,757.10	31,992,699.9
MOTOR CARRIER SAFETY INSPECTIO	724,617.39	1,934,120.00	-31,000.00	2,238,111.87	389,625.52	0.00	389,625.5
WATERSHED PARK	4,353.74	0.00	0.00	0.00	4,353.74	0.00	4,353.7
OVER DIMENSIONAL LOAD POLICE ESCORT	83,027.54	438,868.00	0.00	344,875.55	177,019.99	0.00	177,019.9
COAL DEVELOPMENT	0.00	0.00	0.00	0.00	0.00	0.00	0.0
HEALTHY SMILES	143,613.66	315,832.00	-892.00	358,287.51	100,266.15	0.00	100,266.1
ILLINOIS POLICE ASSOCIATION	62,468.00	103,959.00	0.00	110,000.00	56,427.00	0.00	56,427.0
IL ARTS COUNCIL FEDERAL GRANT	74,992.62	1,399,098.49	0.00	853,274.58	620,816.53	-54,598.38	566,218.1
STATE OFF-SET CLAIMS	38,900,123.74	62,194,874.04	0.00	91,155,697.04	9,939,300.74	-3,665,275.66	6,274,025.0
HISTORIC PROPERTY ADMINISTRATIVE FUND	422,822.07	241,576.50	0.00	2,342.24	662,056.33	0.00	662,056.3
ACADEMIC QUALITY ASSURANCE FUND-BD OF HIGHER EDUCATION	1,210,671.05	125,486.55	0.00	383,693.69	952,463.91	0.00	952,463.9
PRIVATE COLLEGE ACADEMIC QUALITY ASSURANCE	249,741.35	33,000.00	0.00	15.812.56	266,928.79	-2,792.02	264,136.7
OCTAVE CHANUTE AEROSPACE HERITAGE	29,982.00	27,752.00	0.00	30,000.00	200,928.79	-2,792.02	204,136.7
FEDERAL STUDENT LOAN	43,476,833.47	93,293,954.43	0.00	89,192,290.10	47,578,497.80	-1,186,561.37	46,391,936.4
STUDENT LOAN OPERATION		19,639,783.35	0.00	18,742,303.70		-40,529.43	
	60,573,967.41	19,639,783.35			61,471,447.06		61,430,917.6
PRESCRIPTION PILL AND DRUG DISPOSAL DISASTER RESPONSE AND RECOVERY	367,541.19		0.00	8,765.00	442,390.22 507,265,700.89	-857,049.69	442,390.2
	2,516,886.37	3,577,568,252.83	-2,658,400,000.00				506,408,651.2
COLLEGE SAVINGS POOL ADMINISTR	1,650,596.79	2,375,201.13	0.00	1,954,341.91	2,071,456.01	-47,500.00	2,023,956.0
AIRPORT LAND LOAN REVOLVING	97,594.26	1,757.50	0.00	0.00	99,351.76	0.00	99,351.7
FEDERAL TITLE IV FIRE PROT	299,070.59	42,413.00	0.00	104,197.96	237,285.63	0.00	237,285.6
Rental Purchase Agreement Tax Refund Fund	1,000.00	0.00	0.00	0.00	1,000.00	0.00	1,000.0
DEPT OF INSURANCE FED TRUST	54,150.44	430,418.13	-11,896.12	472,332.70	339.75	0.00	339.7
STATE CHARTER SCHOOL COMMISSION	562,522.32	858,632.86	0.00	1,030,478.47	390,676.71	-9,897.50	380,779.2
ELECTRONICS RECYCLING	34,367.91	406.27	-34,724.36	0.00	49.82	0.00	49.8
IL STDNT ASST COMM CONTR & GRT	2,855.62	0.00	0.00	0.00	2,855.62	0.00	2,855.6
RATE ADJUSTMENT	8,585,402.45	12,415,597.38	-1,006.11	11,755,654.20	9,244,339.52	-145,322.38	9,099,017.1
BUDGET STABILIZATION	3,557,442.47	6,277.51	587,426.34	2,142.40	4,149,003.92	0.00	4,149,003.9
COURT OF CLAIMS FEDERAL GRANT	329,404.47	3,458,224.55	0.00	3,769,880.86	17,748.16	-17,053.11	695.0
AGRICULTURE PESTICIDE CONTROL	1,054,001.83	154,661.15	-12,519.00	634,789.43	561,354.55	0.00	561,354.5
DHS PRIVATE RESOURCE	2,021,045.70	11,578.76	-500,000.00	162,636.64	1,369,987.82	0.00	1,369,987.8
LEUKEMIA TREATMENT & EDUCATION	0.00	0.00	0.00	0.00	0.00	0.00	0.0
ICCB ADULT EDUCATION	94,737.24	18,639,511.74	-1,131.92	18,617,121.92	115,995.14	-115,770.04	225.1
CAPITAL PROJECTS	270,562,127.15	1,122,816,394.58	-1,227,535,722.81	0.00	165,842,798.92	0.00	165,842,798.9
TRANSPORTATION BOND SERIES d	228,939,682.54	201,515,325.93	315,000.00	171,651,861.93	259,118,146.54	-57.78	259,118,088.7
ROADSIDE MEMORIAL	787,834.93	330,335.36	-901,352.66	47,075.00	169,742.63	-200.00	169,542.6
LONG TERM CARE OMBUDSMAN	2,582,647.04	96,404.76	1,250,000.00	1,052,417.15	2,876,634.65	-58,111.00	2,818,523.6
USDA WOMEN, INFANTS & CHILDREN	5,029,364.12	214,647,631.12	0.00	213,640,901.10	6,036,094.14	-1,476,418.91	4,559,675.2
FEDERAL STUDENT INCENTIVE TR	34,844.88	2,382,383.03	0.00	2,338,061.04	79,166.87	-74,666.87	4,500.0
ASSISTED LIVING & SHARED HOUSING REGULATORY	1,862,388.52	1,516,944.51	-508,949.00	1,356,408.54	1,513,975.49	0.00	1,513,975.4
STATE WHISTLEBLOWER REWARD	5,400.30	41,392,445.51	-26,293,541.31	14,937,781.14	166,523.36	-96.47	166,426.8
STATE POLICE WHISTLEBLOWER REW	25,369,653.25	6,892,645.79	-11,000,000.00	8,989,170.71	12,273,128.33	-287,612.03	11,985,516.3
HUNGER RELIEF	153,195.05	2,511.21	168,253.39	100,000.00	223,959.65	0.00	223,959.6
IL STANDARDBRED BREEDERS	328,718.05	7,758.99	1,107,535.42	1,288,685.81	155,326.65	-841.45	154,485.2
IL THOROUGHBRED BREEDERS	83,061.17	6,814.73	2,382,659.01	2,190,634.35	281,900.56	0.00	281,900.5
HOMELAND SECURITY EMERGENCY PREPAREDNESS TRUST	7,308,734.46	72,759,631.20	0.00	78,630,104.14	1,438,261.52	-910,256.50	528,005.0
STATE LOTTERY	36,151,463.04	1,175,035,573.25	-630,873,279.00	534,848,843.03	45,464,914.26	-1,539,226.25	43,925,688.0
SPINAL CORD INJURY PARALYSIS CURE RESEARCH TRUST	277,943.10	83,168.24	-339,200.00	0.00	21,911.34	0.00	21,911.3
ORGAN DONOR AWARENESS	133,138.00	124,259.00	0.00	190,000.00	67,397.00	0.00	67,397.0
STATE METRO-EAST PARK AND RECREATION DISTRICT FUND	1,165,637.30	4,675,029.46	0.00	4,775,992.65	1,064,674.11	0.00	1,064,674.
COMMUNITY MENTAL HEALTH MEDICA	42,671,650.73	49,721,689.17	-5,023,224.00	54,906,266.39	32,463,849.51	-152,851.65	32,310,997.8
MUNICIPAL TELECOMMUNICATIONS	35,563,067.89	161,722,921.29	0.00	161,578,204.10	35,707,785.08	-762,371.83	34,945,413.2
MEDICAL INTERAGENCY PROGRAM	470,997.04	26,460,541.15	-1,948.00	26,285,875.24	643,714.95	-499,966.52	143,748.4
NATIONAL GUARD AND NAVAL MILITIA GRANT	0.00	0.00	0.00	0.00	0.00	0.00	0.0
	0.00	0.00	0.00	0.00	0.00	0.00	0.

FINANCIALS							
	Prev Year	FY20	FY20	FY20	Ending	Warrants	Available
Fund	Cash Bal	Receipts	Transfers	Disbursements	Cash Balance	Outstanding	Balance
DEPT OF LABOR FEDERAL PROJECTS	6,401.77	1,013,665.05	-525.40	1,010,588.44	8,952.98	-453.80	8,499.18
	2,739,253.56	13,100.00	0.00	530,500.00	2,221,853.56	-38,000.00	2,183,853.56
FEDERAL INDUSTRIAL SERVICES DRUG REBATE FUND	9,918.46 129,845,200.10	1,404,708.64 520,214,910.06	-45.00 371,887,253.79	1,400,614.67 1,021,103,533.77	13,967.43 843,830.18	-148.84 -525,977.34	13,818.59
ILLINOIS NATIONAL GUARD STATE ACTIVE DUTY		10,194,087.02	-19,777.67	5,407,398.53		-157,172.76	
IL CLEAN WATER FUND	1,380,623.95 7.473.582.25	16,319,946.57	-19,777.07	15,967,319.54	6,147,534.77 7,691,032.28	-157,172.76	5,990,362.01 7,591,546.76
	,						
SECRETARY OF STATE DUI ADMINIS	4,696,883.11	2,123,331.00	-7,644.00	1,787,021.60	5,025,548.51	-736.00	5,024,812.51
TOBACCO SETTLEMENT RECOVERY BHE STATE PROJECTS	93,638,890.47	223,686,074.13	-63,686.88	232,122,115.85	85,139,161.87	-4,021,007.59	81,118,154.28
ENERGY ADMINISTRATION	264,187.01		0.00	80,459.36	386,170.65	0.00	386,170.65
	5,000.00	11,636,467.11	-100,000.00	11,529,020.45	12,446.66	-7,446.66	5,000.00
ALTERNATIVE COMPLIANCE MARKET	132,662.78	2,036.64	0.00	34,852.99	99,846.43	0.00	99,846.43
GROUP WORKERS' COMP POOL INSOL	2,020,937.49	194,442.34	0.00	3,242.19	2,212,137.64	0.00	2,212,137.64
MEDICAID BUY IN PROGRAM REVOLV	1,532,195.94	439,282.27	-1,000,000.00	177,519.53	793,958.68	0.00	793,958.68
IL ANIMAL ABUSE	6,614.50	988.81	0.00	0.00	7,603.31	0.00	7,603.31
STATE'S ATTY APPEL PROSEC CO	2,525,471.28	1,657,711.67	0.00	969,677.52	3,213,505.43	-3,442.50	3,210,062.93
HOME INSPECTOR ADMINISTRATION	1,170,998.03	113,388.01	-544,566.55	62,682.84	677,136.65	0.00	677,136.65
Police Training Academy Job Training and Scholarship Fund	0.00	0.00	0.00	0.00	0.00	0.00	0.00
REAL ESTATE AUDIT	209,682.95	3,776.89	0.00	0.00	213,459.84	0.00	213,459.84
PRIVATE BUSINESS & VOCATIONAL SCHOOLS QUALITY ASSURANCE	303,372.47	360,440.00	0.00	367,645.60	296,166.87	-3,975.37	292,191.50
Thriving Youth Income Tax Checkoff Fund	65,211.72	0.00	0.00	0.00	65,211.72	0.00	65,211.72
GOLDEN APPLE SCHOLARS OF ILLINOIS	62,645.42	44,044.00	0.00	96,980.00	9,709.42	0.00	9,709.42
STATE EMPLOYEES DEF COMP PLAN	3,064,135.51	206,503,186.90	-42,750.00	206,304,717.82	3,219,854.59	-40,128.08	3,179,726.51
CHILD SUPPORT ADMINISTRATIVE	3,054,278.88	126,717,684.11	21,487,457.00	148,588,331.79	2,671,088.20	-1,539,811.22	1,131,276.98
SECRETARY OF STATE POLICE DUI	9,607.65	1,978.11	0.00	0.00	11,585.76	0.00	11,585.76
SECRETARY OF STATE POLICE SERV	717,088.19	525,541.55	-800.00	847,344.02	394,485.72	-273.30	394,212.42
MARINE CORPS SCHOLARSHIP	89,228.00	135,252.50	0.00	145,000.00	79,480.50	0.00	79,480.50
LOCAL INITIATIVE	6,322,745.94	3,118.50	18,404,072.04	17,718,461.40	7,011,475.08	-420,440.50	6,591,034.58
TOURISM PROMOTION	33,654,589.25	29,482,124.12	110,590.18	49,515,406.97	13,731,896.58	-89,330.82	13,642,565.76
PET POPULATION CONTROL	459,343.41	150,650.00	0.00	225,366.50	384,626.91	0.00	384,626.91
FEDERAL SURFACE MINING CONTROL	851,271.86	2,911,785.07	0.00	3,066,463.83	696,593.10	-605.61	695,987.49
BHE Data and Research Cost Recovery Fund	0.00	0.00	0.00	0.00	0.00	0.00	0.00
COMMEMORATIVE MEDALLIONS FUND	12,832.50	0.00	0.00	0.00	12,832.50	0.00	12,832.50
IL MATH & SCIENCE ACAD INCOME	2,906,483.69	1,739,932.65	-14,053.00	1,911,676.67	2,720,686.67	-137.00	2,720,549.67
LAWYERS' ASSISTANCE PROGRAM	746,794.00	748,143.00	0.00	746,794.00	748,143.00	0.00	748,143.00
DIGITAL DIVIDE ELIMINATION	482,144.79	8,556.02	0.00	0.00	490,700.81	0.00	490,700.81
DIGITAL DIVIDE ELIMINATION INF	0.00	0.00	0.00	0.00	0.00	0.00	0.00
CAREER AND TECHNICAL EDUCATION	8,004.64	47,566.24	17,085,972.82	17,098,418.19	43,125.51	-43,070.51	55.00
ISAC LOAN PURCH PROG PAYROLL	598.07	575,910.00	0.00	575,972.23	535.84	0.00	535.84
OIL SPILL RESPONSE	99,241.88	18,892.09	0.00	0.00	118,133.97	0.00	118,133.97
VETERANS AFFAIRS LIBRARY GRANT	24,585.91	50,000.00	0.00	34,969.78	39,616.13	-571.95	39,044.18
PRES LIBR & MUSEUM OPERATING	1,791,954.02	1,292,505.44	-18,400.00	845,642.21	2,220,417.25	-10,313.00	2,210,104.25
DEPARTMENT OF HUMAN RIGHTS TRAINING & DEVELOPMENT	85,390.64	14,096.80	0.00	8,114.43	91,373.01	0.00	91,373.01
INTERMODAL FACILITIES PROMOTION	0.00	0.00	0.00	0.00	0.00	0.00	0.00
STATE PARKING FACILITY MAINT	435,557.60	190,440.00	0.00	87,112.30	538,885.30	-8,974.65	529,910.65
QUARTER HORSE PURSE	40,500.00	100,000.00	0.00	100,000.00	40,500.00	0.00	40,500.00
GENERAL ASSEMBLY RETIRE EXCESS	50,497.13	111,004.82	0.00	98,749.23	62,752.72	0.00	62,752.72
JUDGES RETIRE EXCESS BENEFIT	969,095.77	2,149,295.19	0.00	1,951,262.39	1,167,128.57	-5,833.23	1,161,295.34
STATE EMPLOYEE EXCESS BENEFIT	320,953.08	706,628.26	0.00	470,064.13	557,517.21	-1,970.88	555,546.33
TEACHER RETIRE SYS EX BENEFIT	32,093,496.42	50,783,356.20	-2,128.00	54,272,845.81	28,601,878.81	-4,611,991.52	23,989,887.29
		189,269.32	0.00	196,677.02	268,923.04	0.00	268,923.04
PRIVATE SEWAGE DISPOSAL PROGRAM	276,330.74	105,205.52			2,501,609.94	0.00	2,501,609.94
	276,330.74 4,145,167.37	1,609,744.00	-2,868,303.12	384,998.31	2,501,009.94	0.00	
PRIVATE SEWAGE DISPOSAL PROGRAM			-2,868,303.12 341,216,907.00	384,998.31 9,042,419,826.05	7,641,051.00	-591,179.33	7,049,871.67
PRIVATE SEWAGE DISPOSAL PROGRAM CEMETERY OVERSIGHT LICENSING & DISCIPLINARY	4,145,167.37	1,609,744.00					
PRIVATE SEWAGE DISPOSAL PROGRAM CEMETERY OVERSIGHT LICENSING & DISCIPLINARY HEALTHCARE PROVIDER RELIEF	4,145,167.37 125,972,753.78	1,609,744.00 8,582,871,216.27	341,216,907.00	9,042,419,826.05	7,641,051.00	-591,179.33	0.00
PRIVATE SEWAGE DISPOSAL PROGRAM CEMETERY OVERSIGHT LICENSING & DISCIPLINARY HEALTHCARE PROVIDER RELIEF METRO-EAST PUB TRANSPORTATION	4,145,167.37 125,972,753.78 0.00	1,609,744.00 8,582,871,216.27 0.00	341,216,907.00 0.00	9,042,419,826.05 0.00	7,641,051.00 0.00	-591,179.33 0.00	0.00
PRIVATE SEWAGE DISPOSAL PROGRAM CEMETERY OVERSIGHT LICENSING & DISCIPLINARY HEALTHCARE PROVIDER RELIEF METRO-EAST PUB TRANSPORTATION BANK & TRUST COMPANY	4,145,167.37 125,972,753.78 0.00 16,828,106.49	1,609,744.00 8,582,871,216.27 0.00 25,194,973.65	341,216,907.00 0.00 -16,968,450.49	9,042,419,826.05 0.00 13,210,224.40	7,641,051.00 0.00 11,844,405.25	-591,179.33 0.00 -287.30	7,049,871.67 0.00 11,844,117.95 6,470,071.37 196,939.46

FINANCIALS							
	Prev Year	FY20	FY20	FY20	Ending	Warrants	Available
Fund	Cash Bal	Receipts	Transfers	Disbursements	Cash Balance	Outstanding	Balance
ILLINOIS EMS MEMORIAL SCHOLARSHIP & TRAINING	12,504.00	0.00	0.00	0.00	12,504.00	0.00	12,504.00
Attorney General's State Projects and Court Ordered Distribution Fund	25,727,498.09	36,024,405.01	-14,475.00	19,732,181.38	42,005,246.72	-67,753.78	41,937,492.94
PERSONAL PROPERTY TAX REPLACE	265,432,238.50	1,647,823,210.98	95,728,041.09	1,753,540,095.31	255,443,395.26	-1,549,122.91	253,894,272.35
INTERNATIONAL BROTHERHOOD OF TEAMSTERS	4,700.00	7,125.00	0.00	1,000.00	10,825.00	-5,000.00	5,825.00
PRE-NEED FUNERAL CONSUMER PROTECTION	1,961.46	116,292.50	0.00	88,690.57	29,563.39	0.00	29,563.39
MEDICAL SPECIAL PURPOSE TRUST	908,103.12	8,881,781.00	-2,073.00	7,469,847.33	2,317,963.79	0.00	2,317,963.79
RTA SALES TAX	201,350,598.51	1,167,451,876.00	143,645,377.53	1,352,785,670.79	159,662,181.25	-431,245.06	159,230,936.19
METROPOLITAN PIER & EXPOSITION AUTHORITY INCENTIVE	535,250.02	0.00	0.00	0.00	535,250.02	0.00	535,250.02
MONEY LAUNDERING ASSET RECOVERY	1,236,761.04	1,083,978.07	-300,000.00	519,493.41	1,501,245.70	0.00	1,501,245.70
STATE POLICE OPERATIONS ASSISTANCE	12,729,880.50	7,811,087.65	25,314.44	11,081,860.15	9,484,422.44	-149,857.70	9,334,564.74
GRANT V DIMAS ESCROW FUND	8,343,751.84	82,422.64	-1,360,700.00	6,887,371.57	178,102.91	-173,488.07	4,614.84
VW Settlement Environmental Mitigation Fund	0.00	0.00	0.00	0.00	0.00	0.00	0.00
DCEO ENERGY PROJECTS	40,326.09	0.00	0.00	0.00	40,326.09	0.00	40,326.09
DRAM SHOP	16,819,820.80	9,408,119.20	-9,035,292.00	6,518,720.54	10,673,927.46	-12,634.12	10,661,293.34
IL STATE DENTAL DISCIPLINARY	4,763,271.53	396,080.18	-839,904.92	793,823.93	3,525,622.86	-500.00	3,525,122.86
STATE PENSION OBLIGATION ACCELERATION BOND FUND	267,330,456.55	220,438,279.85	0.00	347,298,048.30	140,470,688.10	0.00	140,470,688.10
AGRICULTURE FEDERAL PROJECTS	2,438,014.48	1,547,623.56	71,119.00	1,147,853.10	2,908,903.94	-38,652.26	2,870,251.68
HAZARDOUS WASTE	12,183,193.00	7,665,470.30	-500,633.00	7,460,453.16	11,887,577.14	-1,950.35	11,885,626.79
COMMUNITY ASSOCIATION MANAGER LICENSING & DISCIPLINARY	239,871.22	542,570.00	46.00	47.59	782,439.63	0.00	782,439.63
DEPT ON AGING STATE PROJECTS	212,832.95	332,000.00	0.00	189,450.00	355,382.95	-43,000.00	312,382.95
NATURAL RESOURCES RESTORATION	2,269,877.74	517,007.24	0.00	527,735.39	2,259,149.59	0.00	2,259,149.59
CEMETERY RELIEF	391,019.68	7,046.85	0.00	0.00	398,066.53	0.00	398,066.53
STATE FAIR PROMO ACTIVITIES	341.05	0.00	0.00	0.00	341.05	0.00	341.05
IL POWER AGENCY RENEWABLE ENERGY RESOURCES	52,829,843.60	2,297,698.90	-20,000,000.00	9,430,103.38	25,697,439.12	0.00	25,697,439.12
PUBLIC HEALTH FEDERAL PROJECTS	25,957.58	908,591.19	0.00	2,032.23	932,516.54	0.00	932,516.54
High-Speed Rail Rolling Stock Fund	0.00	0.00	0.00	0.00	0.00	0.00	0.00
HAZARDOUS WASTE RESEARCH	589,110.02	730,937.51	-300,000.00	519,458.11	500,589.42	0.00	500,589.42
METRO EAST MASS TRANS DIST TAX	7,137,698.48	31,912,855.57	0.00	32,421,263.25	6,629,290.80	0.00	6,629,290.80
LOCAL GOVERNMENT VIDEO GAMING DISTRIBUTIVE	7,690,855.42	67,900,044.21	0.00	75,488,362.10	102,537.53	-102,171.61	365.92
COURT OF CLAIMS FEDERAL RECOVERY VICTIM COMPENSATION GRANT	4,318.60	0.00	0.00	1,000.00	3,318.60	0.00	3,318.60
CONTINUING LEGAL EDUC TRUST	38,857.12	30,180.46	0.00	13,713.00	55,324.58	0.00	55,324.58
ENVIRONMENTAL PROTECTION TRUST	5,559,270.46	2,054,439.62	-2,000,000.00	3,000,000.00	2,613,710.08	0.00	2,613,710.08
STATE POLICE STREETGANG-RELATED CRIME	498.36	380.00	0.00	878.36	0.00	0.00	0.00
SETTLEMENT FUND - ILLINOIS CHAMBER OF COMMERCE V. FILAN	24,373,811.94	60,000.00	-5,007,120.00	5,142,557.16	14,284,134.78	0.00	14,284,134.78
REAL ESTATE RESEARCH & EDUC	625,717.12	12,386.29	125,000.00	27,800.00	735,303.41	0.00	735,303.41
REAL ESTATE LICENSE ADMIN	4,044,907.39	4,727,106.68	-1,936,558.60	4,161,126.05	2,674,329.42	0.00	2,674,329.42
FEDERAL MASS TRANSIT TRUST	127,488.77	27,115,032.00	0.00	27,219,987.62	22,533.15	-22,529.90	3.25
SHARE THE ROAD	21,293.00	36,799.00	0.00	40,000.00	18,092.00	0.00	18,092.00
NATIONAL FLOOD INSURANCE PROG	319,367.64	648,005.91	0.00	519,154.90	448,218.65	0.00	448,218.65
LAND RECLAMATION	5,499,255.03	0.00	0.00	2,792,078.94	2,707,176.09	0.00	2,707,176.09
FEDERAL ENERGY	40,331.02	3,716,951.17	0.00	3,350,862.38	406,419.81	-328,787.71	77,632.10
Illinois Route 66 Centennial Commission Trust Fund	0.00	0.00	0.00	0.00	0.00	0.00	0.00
TENN VALLEY AUTH LOCAL TRUST	8,802.73	241,546.07	0.00	240,721.20	9,627.60	-9,627.60	0.00
Industrial Hemp Regulatory Fund	497,625.00	618,725.00	0.00	17,057.00	1,099,293.00	0.00	1,099,293.00
CYCLE RIDER SAFETY TRAINING	12,754,863.99	3,375,943.42	-6,800.00	3,951,795.85	12,172,211.56	-658,628.01	11,513,583.55
FARMERS' MARKET TECHNOLOGY IMPROVEMENT	0.00	0.00	0.00	0.00	0.00	0.00	0.00
DOMESTIC VIOLENCE SHELTER&SERV	760,829.45	415,872.05	0.00	453,566.07	723,135.43	0.00	723,135.43
SNOWMOBILE TRAIL ESTABLISHMENT	577,512.35	115,480.50	0.00	60,182.30	632,810.55	0.00	632,810.55
FRATERNAL ORDER OF POLICE	7,322.00	15,352.00	0.00	17,000.00	5,674.00	0.00	5,674.00
MUNICIPAL AUTO RENTING TAX	1,778,704.59	6,662,507.56	0.00	7,257,321.18	1,183,890.97	0.00	1,183,890.97
COUNTY AUTOMOBILE RENTING TAX	63,255.95	203,006.63	0.00	223,763.39	42,499.19	0.00	42,499.19
LOW INC HOME ENERGY BLOCK GRNT	35,643.14	160,699,130.39	-2,199,111.41	158,350,399.09	185,263.03	-69,869.03	115,394.00
COMMUNITY SERVICES BLOCK GRANT	15,481.18	35,410,890.57	-690,095.91	34,730,999.52	5,276.32	-56.32	5,220.00
MATERNAL & CHILD HLTH SERV BLK	1,059,153.15	16,102,205.83	0.00	14,142,434.44	3,018,924.54	-2,220,542.37	798,382.17
PREVENTIVE HEALTH&HLTH SERV BL	1,876,536.81	2,452,720.29	225,949.25	2,584,457.35	1,970,749.00	-41,138.78	1,929,610.22
		33,472,140.98	-370,023.46	34,134,284.01	30,867,142.77	-747,011.85	30,120,130.92

FINANCIALS							
Fund	Prev Year Cash Bal	FY20 Receipts	FY20 Transfers	FY20 Disbursements	Ending Cash Balance	Warrants Outstanding	Available Balance
COMMUNITY MH SERVS BLOCK GRNT	438,728.66	22,977,572.15	0.00	22,928,651.25	487,649.56	-122,792.43	364,857.13
DRUG TRAFFIC PREVENTION	150,134.20	114,124.37	0.00	133,506.88	130,751.69	0.00	130,751.6
TRAFFIC & CRIM CONVICTION SUR	3,927,315.66	12.803.983.58	0.00	13.987.474.43	2.743.824.81	-763,463.98	1,980,360.8
SHEFFIELD 2/1982 AGREED ORDER	2,722,020.08	48,894.66	0.00	20,575.67	2,750,339.07	0.00	2,750,339.0
INTRA-AGENCY SERVICES	2,788,169.39	14,268.56	8,735,519.11	9,983,481.48	1,554,475.58	-607.10	1,553,868.48
DNR SPECIAL PROJECTS	2,954,491.14	2,046,155.23	0.00	2,197,252.29	2,803,394.08	0.00	2,803,394.08
Wage Theft Enforcement	126,153.50	93,880.73	0.00	3,387.00	216,647.23	0.00	216,647.23
STATE POLICE LAW ENFORCEMENT ADMINISTRATION FUND	0.00	4,889,187.71	0.00	0.00	4,889,187.71	0.00	4,889,187.7
DESIGN PROFESSIONALS ADMINISTRATION & INVESTIGATION				632,511.82		0.00	
	913,857.40	1,640,949.31	-204,217.00	0.00	1,718,077.89	0.00	1,718,077.8
Homelessness Prevention Revenue Fund		1,182,904.00					
SECRETARY OF STATE INTERNIL RE	1,561,893.53	72,669,346.62	0.00	73,576,269.90	654,970.25	0.00	654,970.2
FORECLOSURE PREVENTION PROGRAM	885,042.21	1,387,060.91	0.00	2,049,510.00	222,593.12	0.00	222,593.1
ABANDONED RESIDENTIAL PROPERTY MUNICIPALITY RELIEF	10,049,449.68	5,849,871.45	0.00	8,456,577.00	7,442,744.13	0.00	7,442,744.1
Firearm Dealer License Certification Fund	523,137.50	225,550.50	5,000,000.00	0.00	5,748,688.00	0.00	5,748,688.0
DNR FEDERAL PROJECTS	2,499,396.41	5,131,892.41	0.00	6,199,478.52	1,431,810.30	-210,378.34	1,221,431.9
SOIL AND WATER CONSERVATION DISTRICT	414.54	4.71	0.00	0.00	419.25	0.00	419.2
PUBLIC HEALTH SPEC STATE PROJ	27,637,837.79	50,214,878.75	-5,462,916.32	31,037,479.68	41,352,320.54	-9,430.69	41,342,889.8
VETERANS' AFFAIRS FEDERAL PROJECTS FUND	0.00	0.00	0.00	0.00	0.00	0.00	0.0
CANNABIS BUSINESS DEVELOPMENT FUND	0.00	15,078,087.31	12,000,000.00	89,766.14	26,988,321.17	-6,000.00	26,982,321.1
ST. JUDE CHILDREN'S RESEARCH	3,455.30	16.19	0.00	3,455.30	16.19	0.00	16.19
STATE CONSTRUCTION ACCOUNT	690,179,464.25	458,662,045.44	417,623,534.81	1,245,940,237.12	320,524,807.38	-2,412,047.96	318,112,759.4
STATE SURPLUS PROPERTY REV	2,314,123.80	2,094,497.55	-915,059.14	2,377,798.09	1,115,764.12	-762.00	1,115,002.1
IL STATE POLICE FEDERAL PROJS	122,021.47	11,330,098.92	1,857.94	11,215,152.64	238,825.69	-7,918.64	230,907.0
IL FORESTRY DEVELOPMENT	1,655,299.68	2,232,934.14	0.00	2,546,647.52	1,341,586.30	-47,977.02	1,293,609.2
STATE POLICE SERVICES	28,979,943.72	22,042,036.39	-12,201,744.40	22,590,915.32	16,229,320.39	-1,899.08	16,227,421.3
HEALTH INSURANCE RESERVE	77,667,276.31	3,379,195,643.36	231,000,000.00	3,645,690,817.57	42,172,102.10	-24,004,082.16	18,168,019.9
CANNABIS EXPUNGEMENT FUND	0.00	0.00	3,162,500.11	2,084,175.77	1,078,324.34	-35,984.23	1,042,340.1
IL WILDLIFE PRESERVATION	3,160,081.04	174,843.00	222,101.30	74,304.62	3,482,720.72	-466.36	3,482,254.3
YOUTH DRUG ABUSE PREVENTION	506,138.37	183,050.34	0.00	265,109.00	424,079.71	0.00	424,079.7
JUVENILE JUSTICE TRUST	848,126.90	1,202,858.00	-40,458,492.04	1,203,513.85 2,422,973.67	847,471.05	-30,380.00	9,143,205.1
FEDERAL WORKFORCE TRAINING	394,551.60	150,939,155.72	-40,458,492.04	146,287,780.90	9,143,410.13 511,950.59	-205.00 -497,152.31	9,143,205.1
DUCKS UNLIMITED	11,950.00	20,400.00	-4,333,973.83	20,000.00	12,350.00	0.00	12,350.0
LOCAL CANNABIS CONSUMER EXCISE TAX TRUST FUND	0.00	0.00	0.00	0.00	0.00	0.00	0.0
METABOLIC SCREENING & TREATMINT	12,275,944.06	21,065,789.07	-5,234,977.95	17,394,621.17	10,712,134.01	-58,191,89	10,653,942.1
DHS RECOVERIES TRUST	10,138,993.40	14,013,139.62	-25,641.28	15,321,344.77	8,805,146.97	-71,328.15	8,733,818.8
INSURANCE PRODUCER ADMIN	44,792,350.32	32,971,302.59	-30,000,803.88	17,609,974.67	30,152,874.36	-10,181.31	30,142,693.0
LAW ENF OFF TRNG BD FED PROJ	135,319.51	230,953.77	0.00	213,002.80	153,270.48	0.00	153,270.4
LIEUTENANT GOVERNOR'S GRANT	0.00	0.00	0.00	0.00	0.00	0.00	0.0
COAL TECHNOLOGY DEV ASSIST	13,687,993.82	5,643,130.10	-25,000.00	4,635,712.81	14,670,411.11	-1,466.50	14,668,944.6
GOVERNOR'S ADMINISTRATIVE FUND	0.00	0.00	500,000.00	359,355.75	140,644.25	-2,374.77	138,269.4
IL NATNL GUARD ARMORY CONSTR	727,063.54	6,097,218.00	0.00	0.00	6,824,281.54	0.00	6,824,281.5
STATE AVIATION PROGRAM FUND	0.00	5,128,432.20	0.00	0.00	5,128,432.20	0.00	5,128,432.2
VIOLENT CRIME VICTIMS ASSIST	2,459,454.82	6,264,969.15	0.00	7,900,310.32	824,113.65	-158,602.57	665,511.0
SENIOR CITIZEN REAL EST DEF TA	17,198,492.78	5,836,365.01	0.00	3,303,433.49	19,731,424.30	-44,859.73	19,686,564.5
J.J. WOLF MEMORIAL INVESTIGAT	92,262.95	494.92	0.00	200.00	92,557.87	0.00	92,557.8
STATE TREASURER CRT ORDER ESCR	593,360.28	10,693.69	0.00	0.00	604,053.97	0.00	604,053.9
CONVENTION CENTER SUPPORT	440,643.48	1,246,741.53	-998.00	1,679,450.35	6,936.66	0.00	6,936.6
CHILD ABUSE PREVENTION	331.36	498.77	0.00	0.00	830.13	0.00	830.1
SOCIAL SERVS BLOCK GRANT	500,000.00	51,233,698.00	-51,233,698.00	0.00	500,000.00	0.00	500,000.0
RAIL FREIGHT LOAN REPAYMENT	788,472.27	14,205.82	0.00	0.00	802,678.09	0.00	802,678.0
HEARING INSTRUMENT DISPEN EXAM	82,379.42	56,351.03	2,985.00	7,754.73	133,960.72	0.00	133,960.7
OCAL COVERNMENT AVAILABLE TOUCT FUEL	0.00	5,160,578.04	0.00	1,494,558.68	3,666,019.36	0.00	3,666,019.3
			-2,013,681.00	1,998,837.29	17,089,965.28	-13,576.51	17,076,388.7
SELF-INSURERS SECURITY FUND	18,408,163.01	2,694,320.56			1		
LOCAL GOVERNMENT AVIATION TRUST FUND SELF-INSURERS SECURITY FUND MPEA GRANTS	18,408,163.01 469,021.53	2,694,320.56 3,740,224.52	0.00	4,185,442.09	23,803.96	0.00	23,803.9
SELF-INSURERS SECURITY FUND				4,185,442.09 412,710.24	23,803.96 325,717.64	0.00	23,803.9 325,717.6

FINANCIALS											
Fund	Prev Year Cash Bal	FY20 Receipts	FY20 Transfers	FY20 Disbursements	Ending Cash Balance	Warrants Outstanding	Available Balance				
LANDFILL CLOSURE & POST-CLOSE	322,876.04	0.00	-300,000.00	0.00	22,876.04	0.00	22,876.04				
AVIATION FUEL SALES TAX REFUND FUND	0.00	0.00	0.00	0.00	0.00	0.00	0.00				
GOVERNOR'S GRANT	10,331.51	0.00	1,911,417.35	1,879,459.11	42,289.75	-2,339.70	39,950.05				
SECRETARY OF STATE'S GRANT	349,980.35	4,304.17	-300.26	46,022.53	307,961.73	-250.00	307,711.73				
SOUND-REDUCING WINDOWS AND DOORS REPLACEMENT FUND	0.00	0.00	0.00	0.00	0.00	0.00	0.00				
CIVIC AND TRANSIT INFRASTRUCTURE FUND	0.00	0.00	0.00	0.00	0.00	0.00	0.00				
NARCOTICS PROFIT FORFEITURE	2,001,022.19	1,142,295.96	0.00	1,343,496.66	1,799,821.49	-9,414.60	1,790,406.89				
Transportation Renewal	0.00	1,023,320,723.81	-645,819,985.86	303,849,964.01	73,650,773.94	-65,323.47	73,585,450.47				
STATE MIGRATORY WATERFOWL STAM	6,829,025.07	996,623.77	0.00	1,161,208.97	6,664,439.87	0.00	6,664,439.87				
IL STATE PODIATRIC DISCIPLINE	753,122.03	67,578.17	-129,762.17	100,244.71	590,693.32	0.00	590,693.32				
DUI PREVENTION AND EDUCATION FUND	0.00	0.00	901,412.66	0.00	901,412.66	0.00	901,412.66				
CHILD SUPPORT ENFORCE TRUST	31,871,620.71	265,064,460.00	-22,500,000.00	192,790,533.35	81,645,547.36	-20,204,886.71	61,440,660.65				
Attorney General Sex Offender Awareness, Training, and Education	305,428.61	149,159.10	0.00	236,250.00	218,337.71	-37,500.00	180,837.71				
Multi-modal Transportation Bond	0.00	207,058,003.92	0.00	0.00	207,058,003.92	0.00	207,058,003.92				
BUILD ILLINOIS	0.00	641,569,548.06	-641,569,548.06	0.00	0.00	0.00	0.00				
PARK & CONSERVATION	22,564,176.73	25,777,453.12	9,720,000.00	55,376,772.23	2,684,857.62	-401,662.40	2,283,195.22				
VEHICLE INSPECTION	43,563,133.72	23,045,060.00	-33,354,790.10	14,251,848.13	19,001,555.49	-28.97	19,001,526.52				
Regional Transportation Authority Capital Improvement	0.00	0.00	170,952,349.18	0.00	170,952,349.18	0.00	170,952,349.18				
Downstate Mass Transportation Capital Improvement	0.00	0.00	18,994,705.47	0.00	18,994,705.47	0.00	18,994,705.47				
Illinois Works Fund	0.00	0.00	0.00	0.00	0.00	0.00	0.00				
Municipal Motor Fuel Tax Fund	0.00	0.00	0.00	0.00	0.00	0.00	0.00				
Sports Wagering Fund	0.00	7,062,224.32	-7,060,786.16	0.00	1,438.16	-1,438.16	0.00				
LOCAL TOURISM	5,616,641.05	16,413,593.54	-34,442.00	20,890,507.98	1,105,284.61	-364,357.23	740,927.38				
BUILD ILLINOIS B R & I	41,347,155.61	279,121.90	504,212,806.29	504,670,360.95	41,168,722.85	-21,007,292.18	20,161,430.67				
BUILD ILLINOIS BOND	362,998,313.78	499,639.85	51,942.90	64,788,763.95	298,761,132.58	-42,774.85	298,718,357.73				
Rebuild Illinois Projects	0.00	0.00	0.00	0.00	0.00	0.00	0.00				
ILLINOIS CAPITAL REVOLVING LOAN FUND	2,057,877.92	48,081.69	-5,568.00	731.55	2,099,660.06	0.00	2,099,660.06				
IL EQUITY	845,256.58	14,395.64	-500,000.00	0.00	359,652.22	0.00	359,652.22				
LARGE BUSINESS ATTRACTION	358,096.58	6,284.72	-100,000.00	0.00	264,381.30	0.00	264,381.30				
State Fairgrounds Capital Improvements and Harness Racing Fund	0.00	0.00	0.00	0.00	0.00	0.00	0.00				
Illinois Property Tax Relief Fund	0.00	0.00	0.00	0.00	0.00	0.00	0.00				
DEFERRED LOTTERY PRIZE WINNERS	1,667,656.31	24,364,874.90	0.00	24,123,908.30	1,908,622.91	-243,714.07	1,664,908.84				
SCOTT'S LAW FUND	0.00	16,974.36	0.00	0.00	16,974.36	0.00	16,974.36				
MANTENO VETERANS HOME	23,848,152.78	17,912,038.81	3,486.00	26,691,079.94	15,072,597.65	-18,657.48	15,053,940.17				
Coal Combustion Residual Surface Impoundment Financial Assurance	0.00	0.00	0.00	0.00	0.00	0.00	0.00				
ADELINE JAY GEO-KARIS ILLINOIS BEACH MARINA FUND	245,505.52	361,247.37	-456,576.76	10,524.05	139,652.08	0.00	139,652.08				
BHE FEDERAL GRANTS	0.00	0.00	0.00	0.00	0.00	0.00	0.00				
INTERNATIONAL & PROMOTIONAL	42,893.93	32,850.00	0.00	30,095.54	45,648.39	-2,000.00	43,648.39				
Theresa Tracy Trot-Illinois CancerCare Foundation Fund	0.00	0.00	0.00	0.00	0.00	0.00	0.00				
School STEAM Grant Program Fund	0.00	0.00	0.00	0.00	0.00	0.00	0.00				
ATTORNEY GENERAL FEDERAL GRANT	38,863.18	695,825.09	858.04	698,220.86	37,325.45	-6,531.59	30,793.86				
Attorney General Court Ordered Settlement Distribution Fund	0.00	3,183,137.84	0.00	31,470.91	3,151,666.93	0.00	3,151,666.93				
ABANDONED MINED LANDS RECLAM	2,234,067.01	7,936,060.81	0.00	7,605,562.86	2,564,564.96	-40,315.91	2,524,249.05				
Loan Loss Reserve Fund	0.00	10,000,000.00	0.00	0.00	10,000,000.00	0.00	10,000,000.00				
PUBLIC INFRASTRUCTURE CONST LN	891,424.26	16,065.99	0.00	0.00	907,490.25	0.00	907,490.25				
IL AGRICULTURAL LOAN GUARANTEE	10,498,183.69	189,199.71	0.00	0.00	10,687,383.40	0.00	10,687,383.40				
	114,602.32	1,216.33	0.00	85,363.01	30,455.64	0.00	30,455.64				
EDUC LABOR REL BD FAIR SHARE											

CONTACT US

Springfield - State Capitol

219 State House | Springfield, IL 62706 Phone: (866) 458-7327 | Fax: (217) 785-2777

Chicago - James R. Thompson Center 100 West Randolph Street, Suite 15-600 | Chicago, IL 60601 Phone: (866) 458-7327 | Fax: (312) 814-5930

Springfield - Marine Bank Building 1 East Old State Capitol Plaza | Springfield, IL 62701 Phone: (866) 458-7327 | Fax: (217) 524-3822

Office TTY Line: (866) 877-6013

CONNECT WITH US

@ILTreasurer
 @TreasurerMichaelFrerichs

Subscribe and Read the Treasurer's Office's eNewsletter: http://bit.ly/IllinoisTreasurer