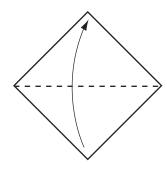
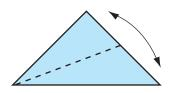


## Origami Drinking Cup

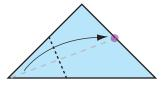
## Orio ami-fun.com



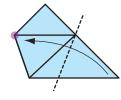
Start with your paper white side up.
Fold in half, as shown.



2. Fold the top corner down to the baseline. Crease well and unfold.



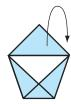
3. Fold the bottom left hand corner up to the crease line just made.



4. Now fold the bottom right hand corner up to the opposite side.



5. Fold the front flap downwards.



6. Now fold the back top flap backwards in the same manner.



7. Open out. Finished drinking cup.